

Lane County

Tax Distribution Detail

For August 1 - 31, 2018

Funds Distributed on September 17, 2018





To all Lane County Taxing Districts:

Below is a summary, and detailed documents, showing the amount paid to your district either by LGP deposit or by ACH on September 17, 2018. This included the Homes for Good (Formerly known as HACSA distribution.)

*Please note: Lane County is now posting all of the tax distribution reports online, this started in early 2017. We will no longer be providing year end summary reports. All of the reports are available for the entire 2017-2018 fiscal year. This information will be available at our website anytime. Please contact us if you need any assistance navigating to our website or obtaining your districts information.

The summary sheets are in alphabetical order however you may notice we have combined information for those of you who collect for multiple districts.

To find your detailed Fund Revenue Distribution sheet(s), please do a search (**Ctrl+F**) for your specific identifying fund-code located to the left of your district name. If you need to search for multiple districts, utilize Adobe's prior screen navigation keyboard shortcut (**Alt + Left Arrow**) which acts as a browser "back" button.

These reports are also available on our website at https://lanecounty.org/cms/One.aspx?portalId=3585881&pageId=4082568. If you have any questions please contact Andrew Bemiller at andrew.bemiller@co.lane.or.us, or Jill Allen at jillian.allen@co.lane.or.us.



Fund-Code	District Name	Tax Distribution	CG UR Taxes	Includes Comcast Refund June 16-30 Tax Dist	Carry Forward July 1-31 Tax Dist	Carry Forward Timber Adj.	<u>In Lieu of Tax -</u> Homes For Good	Total
45-4114	Alsea School District 7J	267.71	-	(19.50)		<u>-</u>	-	248.21
60-6004	Bailey Spencer Rural Fire Protection District	3,655.09	-	(287.34)		-	-	3,367.75
45-4052	Bethel School District 52	551,162.91	-	(29,833.10)		-	946.62	522,276.43
47-4521	Bethel School District 52 Bond	14,146.53	-	(11,914.69)		-	297.91	2,529.75
45-4090	Blachly School District	8,190.69	-	(597.78)	962.43	(10,318.95)	-	(1,763.61)
67-6705	Blue River Water District	572.82	-	(43.85)		-	-	528.97
50-5005	City of Coburg	16,747.46	-	(1,399.34)		-	-	15,348.12
50-5006	Coburg Urban Renewal	10,007.59	-	(809.59)		-	-	9,198.00
50-5010	City of Cottage Grove	129,381.91	0.99	(9,629.99)		-	3,640.78	123,393.69
50-5015	City of Creswell	26,590.41	-	(2,057.46)		-	787.23	25,320.18
50-5030	City of Eugene	3,266,680.99	-	(247,952.66)		-	27,225.23	3,045,953.56
50-5031	Eugene Urban Renewal Downtown	62,511.08	-	(4,666.95)		-	554.83	58,398.96
50-5033	Eugene Urban Renewal Riverfront	37,392.51	-	(5,080.32)		-	572.59	32,884.78
50-5035	City of Florence	80,096.44	-	(5,618.72)		-	886.27	75,363.99
50-5040	City of Junction City	67,980.41	-	(5,372.16)		-	2,643.51	65,251.76
50-5045	City of Lowell	3,971.49	-	(299.73)		-	-	3,671.76
50-5050	City of Oakridge	31,382.52	-	(2,156.81)		-	-	29,225.71
50-5055	City of Springfield	898,427.78	-	(63,255.56)		-	19,328.71	854,500.93
50-5057	Glenwood Urban Renewal Dist.	19,471.17	-	(1,926.06)		-	4,702.91	22,248.02
50-5056	Springfield Downtown UR	8,696.41	-	(1,187.86)		-	349.99	7,858.54
81-8101	Lane County Metropolitan WW Ser District	3.01	-	0.09		-	-	3.10
81-8102	LANE COUNTY MWWSDIL	0.15	-	-		-	-	0.15
50-5060	City of Veneta	43,717.33	-	(3,378.80)		-	2,570.26	42,908.79
50-5065	City of Westfir	3,556.22	-	(264.52)		-	-	3,291.70
60-6008	Coburg Rural Fire Protection District	13,858.48	-	(1,088.52)		-	-	12,769.96
62-6008	Coburg RFPD - Bond	2,355.12	-	(137.69)		-	-	2,217.43
45-4040	Creswell School District 40	153,888.78	-	(9,732.85)		-	2,097.43	146,253.36
67-6707	Creswell Water Control District	24.96	-	(2.00)		-	-	22.96
45-4066	Crow-Applegate-Lorane School District 66	37,677.63	-	(3,386.50)		-	-	34,291.13
05-0000	Lane Education Service District	193,030.82	0.04	(14,408.38)		-	1,867.11	180,489.59
45-4071	Lowell School District 71	29,350.36	-	(2,363.54)		-	-	26,986.82
45-4079	Marcola School District 79J	24,354.41	-	(2,564.42)		-	-	21,789.99
68-9010	Dearborn Island Water Control	206.74	-	(9.48)		-	-	197.26
60-6020	Dexter Rural Fire Protection District	10,474.36	-	(734.45)		-	-	9,739.91
74-0000	Dexter Sanitary Dist.	319.25	-	4.70		-	-	323.95
60-6028	Eugene Rural Fire Protection District	8,767.22	-	(787.40)		-	-	7,979.82
45-4004	Eugene School District 4J	2,832,190.35	-	(221,166.50)		-	26,173.37	2,637,197.22
69-6925	Fern Ridge Library District	15,354.07	-	(1,453.90)		-	341.37	14,241.54
45-4028	Fern Ridge School District 28J	169,194.67	-	(12,720.42)		-	3,077.26	159,551.51
68-6830	Fertile District Improvement	52.27	-	(3.52)		-	-	48.75
67-6710	Glenwood Water District	6,000.56	-	(380.42)		-	-	5,620.14



Fund-Code	District Name	Tax Distribution	CG UR Taxes	Includes Comcast Refund June 16-30 Tax Dist	Carry Forward July 1-31 Tax Dist	Carry Forward Timber Adj.	In Lieu of Tax - Homes For Good	<u>Total</u>
60-6032	Goshen Rural Fire Protection District	16,858.60	-	(1,386.75)		-	-	15,471.85
60-6048	Pleasant Hill Rural Fire Protection District	10,597.44	-	(831.18)		-	-	9,766.26
45-4155	Harrisburg School District 7	6,179.46	-	(441.54)		-	-	5,737.92
45-4055	Harrisburg School District/Wyatt	0.09	-	0.08		-	-	0.17
60-6034	Hazeldell Fire District	4,046.04	-	(334.17)		-	-	3,711.87
67-6715	Heceta Water District	2,678.25	-	33.06		-	-	2,711.31
60-6036	Junction City Rural Fire Protection District	37,577.58	-	(2,624.99)		-	692.92	35,645.51
45-4069	Junction City School District 69	139,234.80	-	(14,478.23)		-	2,688.34	127,444.91
68-6835	Junction City Water Control District	6,678.92	-	(569.17)		-	-	6,109.75
68-6836	Junction City Water Control District-SPECIAL	772.46	-	(78.47)		-	-	693.99
60-6039	Lake Creek Rural Fire Protection District	3,286.94	-	(246.34)	367.89	(3,187.89)	-	220.60
48-4180	Lane Community College	749,153.40	0.14	(55,053.18)		-	7,122.30	701,222.66
24-1789	LANE COUNTY General Fund	1,130,434.64	0.24	(83,617.96)		-	10,698.50	1,057,515.42
24-1900	LANE COUNTY General Fund (Late file penalty)	8,819.84	-	(590.80)		-	-	8,229.04
290-170	Lane County Local Option	226,627.96	-	(23,936.02)		-	3,262.34	205,954.28
36-1706	Lane County General Obligation Bonds	80,873.39	-	774.16		-	-	81,647.55
56-0001	CAFR Interest Tier 1&2	111,639.34	-	44,057.02		-	-	155,696.36
24-0109	Lane County Misc Fees	(1,636,470.89)	-	1,590,254.78		-	-	(46,216.11)
242-576	Lane County Ext Svc Local Option - OSU	1,396.72	-	(1,168.54)		-	128.78	356.96
60-6040	Lane Fire Authority	52,002.86	-	(10,877.89)		-	878.00	42,002.97
60-6030	Lane County Fire District #1	68,535.21	-	1,225.19		-	-	69,760.40
69-6950	Lane Library District	11,126.37	-	(861.46)		-	173.93	10,438.84
45-4143	Lincoln County School District 143	6,868.64	-	(487.94)		-	-	6,380.70
45-4165	Lincoln County School District 165	0.13	-	0.17		-	-	0.30
45-4170	Linn-Benton-Lincoln ESD	808.42	-	(59.14)		-	-	749.28
60-6042	Lorane Rural Fire Protection District	3,495.62	-	(211.95)		-	-	3,283.67
60-6044	Lowell Rural Fire Protection District	13,195.70	-	(990.86)		-	-	12,204.84
57-0000	Manufactured Structure Ombudsman Fee	1,698.52	-	(91.92)		-	-	1,606.60
60-6060	Mapleton Fire Department	3,716.90	-	(278.15)		-	-	3,438.75
45-4032	Mapleton School District 32	18,744.73	-	(1,766.03)		-	-	16,978.70
67-6725	Marcola Water District	304.47	-	(24.57)		-	-	279.90
60-6072	McKenzie Fire & Rescue	40,252.04	-	(3,005.20)		-	-	37,246.84
67-6727	McKenzie Palisades Water Supply Corp	114.97	-	(13.71)		-	-	101.26
45-4068	McKenzie School District 68	69,897.06	-	(3,190.32)		-	-	66,706.74
60-6045	Mohawk Valley Rural Fire Protection District	16,951.87	-	(1,327.32)		-	-	15,624.55
60-6046	Monroe Rural Fire Protection District	861.78	-	(64.21)		-	-	797.57
45-4102	Monroe School District 1J	1,696.82	-	(120.60)		-	-	1,576.22



Fund-Code	District Name	Tax Distribution	CG UR Taxes	Includes Comcast Refund June 16-30 Tax Dist	Carry Forward July 1-31 Tax Dist	<u>Carry Forward</u> <u>Timber Adj.</u>	In Lieu of Tax - Homes For Good	Total
64-0000	Noti Lighting	24.90	-	0.38		-	-	25.28
45-4076	Oakridge School District 76	41,785.48	-	(3,108.75)		-	-	38,676.73
55-0000	Oregon Dept. of Forestry	6,827.91	-	(461.87)		-	-	6,366.04
55-0001	Oregon Dept. of Forestry	7,227.49	-	(473.94)		-	-	6,753.55
55-0002	Oregon Dept. of Forestry	12,790.14	-	(965.75)		-	-	11,824.39
55-0003	Oregon Dept. of Forestry	16,512.88	-	(1,180.42)		-	-	15,332.46
45-4001	Pleasant Hill School District 1	109,594.64	-	(8,513.68)		-	-	101,080.96
75-0000	Port of Siuslaw	8,839.76	-	(652.95)		-	43.10	8,229.91
67-6735	Rainbow Water & Fire District	40,380.06	-	(3,060.23)		-	144.06	37,463.89
70-7010	River Road Park & Rec District	57,129.85	-	(3,894.18)		-	485.00	53,720.67
68-6845	River Road Water Control Subdistrict 1	354.41	-	(28.23)		-	-	326.18
67-6740	River Road Water District	27,559.38	-	(2,048.31)		-	225.12	25,736.19
60-6052	Santa Clara Rural Fire Protection District	29,421.46	-	(2,218.07)		-	87.38	27,290.77
67-6900	Shangri La Water District	1,327.40	-	(112.14)		-	-	1,215.26
69-6975	Siuslaw Public Library District	27,163.13	-	(2,002.56)		-	150.96	25,311.53
60-6056	Siuslaw Rural Fire Protection District	44,187.29	-	(3,995.99)		-	332.81	40,524.11
45-4097	Siuslaw School District 97J	281,644.31	-	(20,304.10)		-	1,630.44	262,970.65
60-6065	South Lane Co. Fire & Rescue	69,508.11	0.17	(7,674.31)		-	1,442.52	63,276.49
60-6064	South Lane Co. Fire Protection District	1.78	-	1.98		-	-	3.76
60-6012	South Lane Co. Fire & Rescue(Creswell RFPD)	1.38	-	1.62		-	-	3.00
45-4045	South Lane School District 45J	257,331.95	1.08	(19,931.59)		-	3,342.25	240,743.69
45-4019	Springfield School District 19	873,842.42	-	(66,856.67)		-	17,120.73	824,106.48
60-6068	Swisshome Deadwood Rural Fire Protection District	1,670.97	-	(122.79)		-	-	1,548.18
60-6075	Upper McKenzie Rural Fire Protection District	5,510.08	-	(499.24)		-	-	5,010.84
50-5043	Urban Renewal-City of Florence	9,537.02	-	(987.68)		-	147.64	8,696.98
50-5061	Veneta Urban Renewal Agency	21,734.91	-	(1,412.50)		-	1,112.91	21,435.32
65-0000	Western Lane Ambulance District	38,434.94	-	(3,160.15)		-	230.58	35,505.37
60-6080	Willakenzie Rural Fire Protection District	16,482.01	-	(1,174.05)		-	49.56	15,357.52
70-7020	Willamalane Park & Rec District	299,418.93	-	(23,382.85)		-	6,691.19	282,727.27
60-6084	Zumwalt Rural Fire Protection District	8,359.43	-	(658.60)		-	-	7,700.83
Total		12,306,972.19	2.66	580,050.24	1,330.32	(13,506.84)	156,944.74	13,031,793.31
•	mber Revenue Adjustment					13,506.84		13,506.84
•	x Distribution Carry Forward 5-30 Taxes (with Comcast Refund)			(580,050.24)	(1,330.32)			(1,330.32)
	ulled Tax Distribution (Report Total):			(380,030.24)			_	(580,050.24) 12,463,919.59
Adjustment	•						<u></u>	12,400,717.07
45-409	r Tax Revenue Adj Carried Forward 0 Blachly School District	(8,190.69)	-	597.78	(962.43)	10,318.95	-	1,763.61
Including CG UR Tax Actual Funds Distributed		12,298,781.50	2.66	580,648.02	367.89	(3,187.89)	156,944.74	13,033,556.92

Amount to be Distributed	Current Pay P	\$	2.66	
	No Row River Urba	n Renewal		
City of Cottage Grove Urban	Renewal Distribution			
		Percent of		Amount
Taxing District		Total		Distributed
Lane County	24-1789	7.7604103%	\$	0.21
Lane County Bond	24 1700	0.9488338%		0.03
City of Cottage Grove	50-5010	37.6645500%		0.99
Lane Community College	48-4180	3.7800708%		0.10
LCC Bond	40-4100	1.5868848%		0.04
Lane ESD	05-0000	1.3628038%		0.04
South Lane School Dist.	45 4045	29.0218586%	,	0.77
South Lane SD Bond	45-4045	11.5642936%		0.31
South Lane RFPD	60-6065	6.3102943%		0.17
			\$	2.66
Any amount collected for the R	ow River Urban Renewal	that pertains to	your district	
Has been added to the Fund R	evenue Distribution for yo	our LGP or Bank	Deposit Tota	l.



LANE COUNTY

istrict Fund Account	Description	Year	Period Revenue
ANE COUNTY			
24-1789 LANE COUNTY			
	Revenue	2017	\$36,875.67
		2016	\$76,953.06
		2015	\$79,996.16
		2014	\$185,508.89
		2013	\$169,753.46
		2012	\$164,293.25
		2011	\$138,836.99
		2010	\$135,329.07
		2009	\$126,187.17
		2008	\$51.35
		2007	\$50.42
		2006	\$18.28
		2005	\$10.11
		2004	\$22.39
		2003	\$8.84
		2002	\$9.43
		2001	\$11.99
		2000	\$18.65
		1999	\$3.61
		1991	\$0.93
24-1789-27102	Interest Revenue	2017	\$2,131.38
		2016	\$2,199.92
		2015	\$2,365.95
		2014	\$8,185.96
		2013	\$597.33
		2012	\$509.20
		2011	\$285.81
		2010	\$42.99
		2009	\$45.52 \$56.43
		2008	\$56.13
		2007 2006	\$60.60 \$23.86
		2005	\$14.46
		2004	\$34.55
		2004	\$14.66
		2003	\$16.70
		2001	\$22.58
		2000	\$37.41
		1999	\$7.52
		1991	\$2.79
24-1789-27103	Refund Interest Revenue	2018	(\$160.40)
24-1789-27203	In Lieu Of	2018	\$10,698.50
		Fund Total:	\$1,141,133.14
24-1900 LATE FILING PE	NALTIES		
24-1900-27101	Revenue	2017	\$261.92
		2016	\$575.61
		2015	\$553.74
		2014	\$1,315.40
		2013	\$1,198.74
		2012	\$1,208.28
		2011	\$1,182.60



District	Fund	Account	Description	Year	Period Revenue
		24-1900-27101	Revenue	2010	\$1,218.57
				2009	\$1,185.54
				2008	\$0.44
				2007	\$0.43
				2006	\$0.13
				2005	\$0.08
				2004	\$0.16
				2003	\$0.04
				2002	\$0.05
				2001	\$0.15
		24-1900-27102	Interest Revenue	2017	\$15.12
				2016	\$16.46
				2015	\$16.35
				2014	\$58.05
				2013	\$4.21
				2012	\$3.71
				2011	\$2.42
				2010	\$0.38
				2009	\$0.43
				2008	\$0.48
				2007	\$0.53
				2006	\$0.17
				2005	\$0.12
				2004	\$0.26
				2003	\$0.08
				2002	\$0.10
				2001	\$0.27
		24-1900-27103	Refund Interest Revenue	2018	(\$1.18)
				Fund Total:	\$8,819.84
	242-57	66015 LANE COUNTY EXT S	VC LOCAL OPTION		
		242-5766015-27101	Revenue	2017	\$436.90
				2016	\$910.12
		242-5766015-27102	Interest Revenue	2017	\$25.26
				2016	\$26.04
		242-5766015-27103	Refund Interest Revenue	2018	(\$1.60)
		242-5766015-27203	In Lieu Of	2018	\$128.78
				Fund Total:	\$1,525.50
	290-17	06 LANE COUNTY LOCAL OF	PTION		
		290-1706-27101	Revenue	2017	\$11,067.00
				2016	\$23,056.63
				2015	\$34,497.67
				2014	\$79,655.54
				2013	\$72,254.05
		290-1706-27102	Interest Revenue	2017	\$639.65
				2016	\$659.13
				2015	\$1,020.27
				2014	\$3,514.96
				2013	\$254.26
				2012	\$49.43
		290-1706-27103	Refund Interest Revenue	2018	(\$40.63)
		290-1706-27203	In Lieu Of	2018	\$3,262.34
				Fund Total:	\$229,890.30
-					



District	Fund	Account	Description	Year	Period Revenue
	36-1706	LANE COUNTY - BOND			
		36-1706-27101	Revenue	2014	\$15,264.17
				2013	\$14,380.23
				2012	\$14,333.46
				2011	\$12,479.04
				2010	\$11,938.21
				2009	\$11,624.32
				2008	\$4.88
				2007	\$4.84
				2006	\$1.87
				2005	\$1.03
				2004	\$2.29
				2003	\$1.08
				2002	\$1.24
				2001	\$1.66
				2000	\$2.49
				1999	\$0.54
				1991	\$0.09
		36-1706-27102	Interest Revenue	2014	\$673.57
				2013	\$50.60
				2012	\$44.14
				2011	\$25.69
				2010	\$3.79
				2009	\$4.19
				2008	\$5.35
				2007	\$5.82
				2006	\$2.44
				2005	\$1.47
				2004	\$3.54
				2003	\$1.79
				2002	\$2.19
				2001	\$3.13
				2000	\$5.00
				1999	\$1.14
				1991	\$0.27
		36-1706-27103	Refund Interest Revenue	2018	(\$2.17)
				Fund Total:	\$80,873.39
				District Total:	\$1,462,242.17





Fund Revenue Distribution For Period

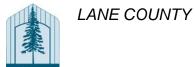
01-9000 PREPAYMENTS 01-9000-27101-011 01-9000-27101-023 01-9000-27101-024 01-9000-27101-025 01-9000-27101-032 01-9000-27101-033 1001 REFUNDS & OVER/SHORT 01-0000-11002 01-0000-27105	Prepay Suspense Prepay Manufactured Structure Prepay Plat Prepay Farm Deferrals Prepay Forest Prepay Clerical Error	2018 2018 2018 2018 2018 2018 — Fund Total:	(\$6,501.36) \$217.59 \$8,206.54 \$1,203.62 \$4,599.24 \$23,629.14
01-9000-27101-011 01-9000-27101-023 01-9000-27101-024 01-9000-27101-025 01-9000-27101-032 01-9000-27101-033 1001 REFUNDS & OVER/SHORT 01-0000-11002	Prepay Manufactured Structure Prepay Plat Prepay Farm Deferrals Prepay Forest Prepay Clerical Error	2018 2018 2018 2018 2018	\$217.59 \$8,206.54 \$1,203.62 \$4,599.24 \$23,629.14
01-9000-27101-023 01-9000-27101-024 01-9000-27101-025 01-9000-27101-032 01-9000-27101-033 1001 REFUNDS & OVER/SHORT 01-0000-11002	Prepay Manufactured Structure Prepay Plat Prepay Farm Deferrals Prepay Forest Prepay Clerical Error	2018 2018 2018 2018 2018	\$217.59 \$8,206.54 \$1,203.62 \$4,599.24 \$23,629.14
01-9000-27101-024 01-9000-27101-025 01-9000-27101-032 01-9000-27101-033 1001 REFUNDS & OVER/SHORT 01-0000-11002	Prepay Plat Prepay Farm Deferrals Prepay Forest Prepay Clerical Error	2018 2018 2018 2018	\$8,206.54 \$1,203.62 \$4,599.24 \$23,629.14
01-9000-27101-025 01-9000-27101-032 01-9000-27101-033 1001 REFUNDS & OVER/SHORT 01-0000-11002	Prepay Farm Deferrals Prepay Forest Prepay Clerical Error	2018 2018 2018	\$1,203.62 \$4,599.24 \$23,629.14
01-9000-27101-032 01-9000-27101-033 1001 REFUNDS & OVER/SHORT 01-0000-11002	Prepay Forest Prepay Clerical Error	2018 2018	\$4,599.24 \$23,629.14
01-9000-27101-033 1001 REFUNDS & OVER/SHORT 01-0000-11002	Prepay Clerical Error	2018	\$23,629.14
1001 REFUNDS & OVER/SHORT 01-0000-11002			
01-0000-11002	Over and Short	Fund Total:	
01-0000-11002	Over and Short		\$31,354.77
	Over and Short		
01-0000-27105		2018	\$17.17
	Refund	2018	(\$1,703,606.11)
		Fund Total:	(\$1,703,588.94)
24-0000 LC - REVENUE			
24-0000-27101	Revenue	2017	\$650.69
		2016	\$298.72
		2015	\$182.86
		2014	\$21,080.81
		2013	\$1,210.53
		2012	\$1,695.58
		2011	\$20.66
		2010	\$20.00
		2009	\$40.00
		2008	\$31.27
		2007	\$30.00
		2006	\$15.00
		2005	\$15.00
		2004	\$15.00
		2003	\$15.00
		2002	\$15.00
		2001	\$15.00
04.0740450.40050	Wassat Bassatian Fan Bassass	2000	\$15.00
24-2710450-46652	Warrant Recording Fee Revenue	2017	\$1,041.11
		2016	\$477.94
		2015	\$292.58
		2014 2013	\$204.25 \$128.00
		2013	\$128.00 \$134.22
		2012	\$33.05
		2010	\$32.00
		2009	\$64.00
		2008	\$66.72
24-2710460-46652	HCSD Recording Fee Revenue	2016	\$313.65
24 27 10400 40032	TIOOD Recording Fee Revende	2015	\$216.00
		2014	\$210.00 \$134.04
		2013	\$84.00
		2012	\$70.22
		2012	\$16.53
		2010	\$16.00
		2009	\$32.00
		Fund Total:	\$28,722.43



LANGUE STATE OF THE PARTY OF TH

Fund Revenue Distribution For Period

District	Fund	Account	Description	Year	Period Revenue
	24-0109	LC - MISC FEES			
		24-0109-43350-020	Late Filing Fees	2018	\$4,451.93
		24-0109-43370-040	Foreclosure Fee	2013	\$225.00
				2012	\$1,400.00
		24-0109-44450-020	Public Information(PTM)	2018	\$38.92
		24-0109-44450-080	Public Information(Appraisal)	2018	\$85.00
		24-0109-46684-020	AT Application Fee	2018	\$700.00
		24-0109-48985-040	Bank Return Item Fee	2009	\$35.00
				2008	\$105.00
				Fund Total:	\$7,040.85
				District Total:	(\$1,636,470.89)



Fund Revenue Distribution For Period

District	Fund	Account	Description	Year	Period Revenue
STATE (OF OREG	ON			
	56-0000	CAFR INTEREST TIER 1			
		56-0000-27102	Interest Revenue	2017	\$10,829.38
				2016	\$11,114.52
				2015	\$11,445.84
				2014	\$41,253.82
				2013	\$2,390.00
				2012	\$1,882.85
				2011	\$1,391.04
				2010	\$212.48
				2009	\$229.39
				2008	\$277.40
				2007	\$296.88
				2006	\$120.10
				2005	\$73.05
				2004	\$172.23
				2003	\$73.15
				2002	\$81.16
				2001	\$108.36
				2000	\$179.10
				1999	\$35.75
				1991	\$23.37
				Fund Total:	\$82,189.87
	56-0001				
		56-0001-27102	Interest Revenue	2017	\$3,872.25
				2016	\$3,994.10
				2015	\$4,088.72
				2014	\$14,739.58
				2013	\$858.80
				2012	\$706.70
				2011	\$511.43
				2010	\$78.46
				2009	\$83.73
				2008	\$98.50
				2007	\$105.39
				2006	\$43.53
				2005	\$27.00
				2004	\$64.58
				2003	\$27.49
				2002	\$28.60
				2001	\$39.15
				2000	\$62.70
				1999	\$12.83
				1991	\$5.93
				Fund Total:	\$29,449.47
				District Total:	\$111,639.34



LANE COUNTY

District	Fund	Account	Description	Year	Period Revenue
CITY OF	COBUR	G			
	50-5005	CITY OF COBURG			
		50-5005-27101	Revenue	2017	\$592.15
				2016	\$1,236.01
				2015	\$1,264.46
				2014	\$2,384.16
				2013	\$2,291.58
				2012	\$2,510.22
				2011	\$2,155.53
				2010	\$2,163.10
				2009	\$1,992.40
				2008	\$0.88
				2007	\$0.84
				2006	\$0.31
				2005	\$0.18
				2004	\$0.39
				2003	\$0.17
				2002	\$0.16
				2001	\$0.20
				2000	\$0.29
				1999	\$0.06
				1991	\$0.01
		50-5005-27102	Interest Revenue	2017	\$22.18
				2016	\$22.97
				2015	\$24.82
				2014	\$68.73
				2013	\$5.83
				2012	\$5.45
				2011	\$2.86
				2010	\$0.44
				2009	\$0.46
				2008	\$0.61
				2007	\$0.66
				2006	\$0.26
				2005	\$0.17
				2004	\$0.39
				2003	\$0.18
				2002	\$0.18
				2001	\$0.24
				2000	\$0.38
				1999	\$0.08
		50 5005 07400	Defined latered Decree	1991	\$0.03
		50-5005-27103	Refund Interest Revenue	2018	(\$2.56)
				Fund Total:	\$16,747.46
				District Total:	\$16,747.46



LANE COUNTY

District	Fund	Account	Description	Year	Period Revenue
CITY OF	COTTAC	GE GROVE			
	50-5010	CITY OF COTTAGE GROVE			
		50-5010-27101	Revenue	2017	\$4,149.89
				2016	\$8,724.77
				2015	\$9,075.10
				2014	\$21,206.97
				2013	\$19,366.16
				2012	\$18,797.91
				2011	\$16,375.28
				2010	\$15,894.84
				2009	\$14,538.41
				2008	\$5.98
				2007	\$5.85
				2006	\$2.05
				2005	\$1.15
				2004	\$2.26
				2003	\$0.77
				2002	\$0.97
				2001	\$1.24
				2000	\$1.95
				1999	\$0.39
				1991	\$0.13
		50-5010-27102	Interest Revenue	2017	\$155.44
				2016	\$162.23
				2015	\$178.18
				2014	\$611.28
				2013	\$49.32
				2012	\$42.40
				2011	\$21.84
				2010	\$3.27
				2009	\$3.40
				2008	\$4.22
				2007	\$4.56
				2006	\$1.75
				2005	\$1.07
				2004	\$2.26
				2003	\$0.84
				2002	\$1.12
				2001	\$1.52
				2000	\$2.53
				1999	\$0.53
				1991	\$0.26
		50-5010-27103	Refund Interest Revenue	2018	(\$18.18)
		50-5010-27203	In Lieu Of	2018	\$3,640.78
				Fund Total:	\$133,022.69
				District Total:	\$133,022.69



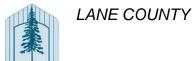
LANE COUNTY

Fund Revenue Distribution For Period

District	Fund	Account	Description	Year	Period Revenue
CITY OF	CRESW	ELL			
	50-5015	CITY OF CRESWELL			
		50-5015-27101	Revenue	2017	\$881.98
				2016	\$1,839.10
				2015	\$1,898.62
				2014	\$4,405.51
				2013	\$4,062.37
				2012	\$3,934.56
				2011	\$3,275.24
				2010	\$3,171.70
				2009	\$2,861.21
				2008	\$1.15
				2007	\$1.08
				2006	\$0.38
				2005	\$0.20
				2004	\$0.40
				2003	\$0.15
				2002	\$0.14
				2001	\$0.18
				2000	\$0.26
				1999	\$0.05
				1991	\$0.01
		50-5015-27102	Interest Revenue	2017	\$33.04
				2016	\$34.19
				2015	\$37.26
				2014	\$126.99
				2013	\$10.36
				2012	\$8.89
				2011	\$4.38
				2010	\$0.66
				2009	\$0.66
				2008	\$0.81
				2007	\$0.85
				2006	\$0.31
				2005	\$0.19
				2004	\$0.40
				2003	\$0.16
				2002	\$0.16
				2001	\$0.21
				2000	\$0.34
				1999	\$0.07
				1991	\$0.03
		50-5015-27103	Refund Interest Revenue	2018	(\$3.84)
		50-5015-27203	In Lieu Of	2018	\$787.23
				Fund Total:	\$27,377.64
				District Total:	\$27,377.64



District	Fund	Account	Description	Year	Period Revenue
CITY OF	EUGENI	E			
	50-5030	CITY OF EUGENE			
		50-5030-27101	Revenue	2017	\$106,578.15
				2016	\$223,385.45
				2015	\$230,823.20
				2014	\$530,771.32
				2013	\$488,517.67
				2012	\$471,854.90
				2011	\$398,337.83
				2010	\$402,776.80
				2009	\$381,943.26
				2008	\$142.47
				2007	\$143.13
				2006	\$57.25
				2005	\$32.73
				2004	\$73.23
				2003	\$28.78
				2002	\$27.61
				2001	\$35.44
				2000	\$52.83
				1999	\$10.04
				1991	\$3.10
		50-5030-27102	Interest Revenue	2017	\$3,992.41
		00 0000 101		2016	\$4,153.33
				2015	\$4,532.12
				2014	\$15,299.19
				2013	\$1,244.68
				2012	\$1,066.19
				2011	\$531.45
				2010	\$82.92
				2009	\$89.29
				2008	\$101.70
				2007	\$111.38
				2006	\$48.21
				2005	\$30.27
				2004	\$73.15
				2004	\$30.86
				2002 2001	\$31.61 \$43.22
				2001	\$68.63
				2000 1999	\$13.42
				1999	\$13.42 \$6.00
		50 5030 27402	Refund Interest Revenue		
		50-5030-27103		2018	(\$464.23)
		50-5030-27203	In Lieu Of	2018	\$27,225.23
				Fund Total:	\$3,293,906.22
				District Total:	\$3,293,906.22



Fund Revenue Distribution For Period

District	Fund	Account	Description	Year	Period Revenue
CITY OF	FLORE	NCE			
	50-503	CITY OF FLORENCE			
		50-5035-27101	Revenue	2017	\$2,439.70
				2016	\$5,137.90
				2015	\$5,382.68
				2014	\$13,282.11
				2013	\$12,818.83
				2012	\$10,923.96
				2011	\$9,381.98
				2010	\$10,399.13
				2009	\$9,559.93
				2008	\$3.92
				2007	\$3.81
				2006	\$1.40
				2005	\$0.76
				2004	\$1.68
				2003	\$0.67
				2002	\$0.70
				2001	\$0.93
				2000	\$1.46
				1999	\$0.32
				1991	\$0.08
		50-5035-27102	Interest Revenue	2017	\$91.38
				2016	\$95.54
				2015	\$105.70
				2014	\$382.86
				2013	\$32.65
				2012	\$25.72
				2011	\$12.53
				2010	\$2.14
				2009	\$2.24
				2008	\$2.77
				2007	\$2.97
				2006	\$1.18
				2005	\$0.70
				2004	\$1.67
				2003	\$0.71
				2002	\$0.80
				2001	\$1.13
				2000	\$1.89
				1999	\$0.42
				1991	\$0.16
		50-5035-27103	Refund Interest Revenue	2018	(\$10.67)
		50-5035-27203	In Lieu Of	2018	\$886.27
				Fund Total:	\$80,982.71
				District Total:	\$80,982.71



LANE COUNTY

District	Fund	Account	Description	Year	Period Revenue
CITY OF	JUNCTIO	ON CITY			
	50-5040	CITY OF JUNCTION CITY			
		50-5040-27101	Revenue	2017	\$2,299.52
				2016	\$4,768.20
				2015	\$4,930.21
				2014	\$11,337.42
				2013	\$10,327.92
				2012	\$9,998.28
				2011	\$8,327.04
				2010	\$8,034.28
				2009	\$7,284.13
				2008	\$2.97
				2007	\$2.70
				2006	\$0.96
				2005	\$0.55
				2004	\$1.20
				2003	\$0.48
				2002	\$0.50
				2001	\$0.64
				2000	\$1.03
				1999	\$0.19
				1991	\$0.07
		50-5040-27102	Interest Revenue	2017	\$86.13
				2016	\$88.66
				2015	\$96.80
				2014	\$326.83
				2013	\$26.32
				2012	\$22.59
				2011	\$11.11
				2010	\$1.65
				2009	\$1.70
				2008	\$2.05
				2007	\$2.11
				2006	\$0.81
				2005	\$0.50
				2004	\$1.20
				2003	\$0.51
				2002	\$0.58
				2001	\$0.78
				2000	\$1.33
				1999	\$0.26
				1991	\$0.13
		50-5040-27103	Refund Interest Revenue	2018	(\$9.93)
		50-5040-27203	In Lieu Of	2018	\$2,643.51
				Fund Total:	\$70,623.92
				District Total:	\$70,623.92

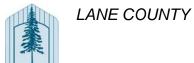


District	Fund	Account	Description	Year	Period Revenue
CITY OF	LOWEL	L			
	50-5045	CITY OF LOWELL			
		50-5045-27101	Revenue	2017	\$128.99
				2016	\$271.13
				2015	\$281.99
				2014	\$658.11
				2013	\$609.24
				2012	\$593.07
				2011	\$498.37
				2010	\$477.14
				2009	\$414.69
				2008	\$0.17
				2007	\$0.15
				2006	\$0.05
				2005	\$0.03
				2004	\$0.06
				2003	\$0.02
				2002	\$0.03
				2001	\$0.03
				2000	\$0.06
				1999	\$0.01
		50-5045-27102	Interest Revenue	2017	\$4.83
				2016	\$5.02
				2015	\$5.56
				2014	\$18.97
				2013	\$1.54
				2012	\$1.34
				2011	\$0.66
				2010	\$0.10
				2009	\$0.10
				2008	\$0.13
				2007	\$0.12
				2006	\$0.05
				2005	\$0.03
				2004	\$0.06
				2003	\$0.03
				2002	\$0.03
				2001	\$0.04
				2000	\$0.08
				1999	\$0.01
				1991	\$0.01
		50-5045-27103	Refund Interest Revenue	2018	(\$0.56)
				Fund Total:	\$3,971.49
				_	
				District Total:	\$3,971.49



LANE COUNTY

District	Fund	Account	Description	Year	Period Revenue
CITY OF	OAKRID	GE			
	50-5050	CITY OF OAKRIDGE			
		50-5050-27101	Revenue	2017	\$936.28
				2016	\$1,959.72
				2015	\$2,042.93
				2014	\$5,132.19
				2013	\$4,740.92
				2012	\$4,663.47
				2011	\$4,009.89
				2010	\$3,954.89
				2009	\$3,645.74
				2008	\$1.47
				2007	\$1.40
				2006	\$0.51
				2005	\$0.29
				2004	\$0.64
				2003	\$0.26
				2002	\$0.29
				2001	\$0.38
				2000	\$0.59
				1999	\$0.12
				1991	\$0.04
		50-5050-27102	Interest Revenue	2017	\$35.09
				2016	\$36.41
				2015	\$40.11
				2014	\$147.94
				2013	\$12.08
				2012	\$10.47
				2011	\$5.36
				2010	\$0.82
				2009	\$0.85
				2008	\$1.03 \$1.10
				2007 2006	\$1.10 \$0.43
				2006 2005	\$0.43 \$0.27
				2005	\$0.27 \$0.65
				2004	\$0.65 \$0.28
				2003	\$0.28 \$0.33
				2002	\$0.33 \$0.45
				2001	\$0.45 \$0.76
				1999	\$0.76 \$0.16
				1991	\$0.07
		50-5050-27103	Refund Interest Revenue	2018	(\$4.16)
				Fund Total:	\$31,382.52
				District Total:	\$31,382.52
					·



Fund Revenue Distribution For Period

District	Fund	Account	Description	Year	Period Revenue
CITY OF	SPRING	FIELD			
	50-5055	CITY OF SPRINGFIELD			
		50-5055-27101	Revenue	2017	\$27,464.03
				2016	\$58,577.80
				2015	\$60,630.33
				2014	\$151,307.00
				2013	\$137,164.13
				2012	\$132,376.96
				2011	\$111,607.82
				2010	\$108,581.11
				2009	\$102,058.63
				2008	\$41.45
				2007	\$35.45
				2006	\$12.51
				2005	\$6.82
				2004	\$15.05
				2003	\$6.12
				2002	\$5.31
				2001	\$6.84
				2000	\$10.27
				1999	\$2.16
				1991	\$0.73
		50-5055-27102	Interest Revenue	2017	\$1,028.81
				2016	\$1,089.10
				2015	\$1,190.49
				2014	\$4,361.38
				2013	\$349.46
				2012	\$299.21
				2011	\$148.91
				2010	\$22.35
				2009	\$23.86
				2008	\$27.97
				2007	\$27.61
				2006	\$10.59
				2005	\$6.32
				2004	\$15.07
				2003	\$6.57
				2002	\$6.10
				2001	\$8.35
				2000	\$13.33
				1999	\$2.91
				1991	\$1.41
		50-5055-27103	Refund Interest Revenue	2018	(\$122.54)
		50-5055-27203	In Lieu Of	2018	\$19,328.71
				Fund Total:	\$917,756.49
				District Total:	\$917,756.49



LANE COUNTY

District	Fund	Account	Description	Year	Period Revenue
CITY OF	VENETA	1			
	50-5060	CITY OF VENETA			
		50-5060-27101	Revenue	2017	\$1,444.08
				2016	\$2,955.12
				2015	\$3,075.88
				2014	\$7,101.80
				2013	\$6,418.90
				2012	\$6,586.92
				2011	\$5,634.02
				2010	\$5,410.15
				2009	\$4,669.44
				2008	\$1.88
				2007	\$1.77
				2006	\$0.61
				2005	\$0.30
				2004	\$0.63
				2003	\$0.23
				2002	\$0.24
				2001	\$0.29
				2000	\$0.47
				1999	\$0.09
				1991	\$0.03
		50-5060-27102	Interest Revenue	2017	\$54.11
				2016	\$54.94
				2015	\$60.41
				2014	\$204.71
				2013	\$16.38
				2012	\$14.63
				2011	\$7.52
				2010	\$1.11
				2009	\$1.09
				2008	\$1.31
				2007	\$1.38
				2006	\$0.51
				2005	\$0.29
				2004	\$0.64
				2003	\$0.25
				2002	\$0.27
				2001	\$0.37
				2000	\$0.61
				1999	\$0.13
				1991	\$0.06
		50-5060-27103	Refund Interest Revenue	2018	(\$6.24)
		50-5060-27203	In Lieu Of	2018	\$2,570.26
				Fund Total:	\$46,287.59
				District Total:	\$46,287.59



District	Fund	Account	Description	Year	Period Revenue
CITY OF	WESTFI	R			
	50-5065	CITY OF WESTFIR			
		50-5065-27101	Revenue	2017	\$114.81
				2016	\$251.96
				2015	\$264.54
				2014	\$600.43
				2013	\$535.65
				2012	\$504.82
				2011	\$435.80
				2010	\$424.96
				2009	\$387.80
				2008	\$0.15
				2007	\$0.14
				2006	\$0.05
				2005	\$0.03
				2004	\$0.07
				2003	\$0.03
				2002	\$0.03
				2001	\$0.04
				2000	\$0.06
				1999	\$0.01
		50-5065-27102	Interest Revenue	2017	\$4.28
				2016	\$4.68
				2015	\$5.21
				2014	\$17.29
				2013	\$1.36
				2012	\$1.15
				2011	\$0.58
				2010	\$0.09
				2009	\$0.09
				2008	\$0.13
				2007	\$0.12
				2006	\$0.05
				2005	\$0.03
				2004	\$0.07
				2003	\$0.03
				2002	\$0.04
				2001	\$0.05
				2000	\$0.08
				1999	\$0.02
				1991	\$0.01
		50-5065-27103	Refund Interest Revenue	2018	(\$0.52)
				Fund Total:	\$3,556.22
				District Total:	\$3,556.22



LANE COUNTY

District	Fund	Account	Description	Year	Period Revenue
BAILEY	SPENCE	R RURAL FIRE PROTECTION DIS			
	60-6004	4 BAILEY SPENCER RFPD			
		60-6004-27101	Revenue	2017	\$123.04
				2016	\$254.51
				2015	\$261.28
				2014	\$610.97
				2013	\$565.29
				2012	\$536.88
				2011	\$444.18
				2010	\$430.09
				2009	\$392.64
				2008	\$0.16
				2007	\$0.15
				2006	\$0.05
				2005	\$0.03
				2004	\$0.07 \$0.03
				2003 2002	\$0.03 \$0.03
				2002	\$0.03
				2000	\$0.06
				1999	\$0.01
		60-6004-27102	Interest Revenue	2017	\$4.59
		00 000 : 2 : 102		2016	\$4.72
				2015	\$5.11
				2014	\$17.63
				2013	\$1.43
				2012	\$1.22
				2011	\$0.59
				2010	\$0.09
				2009	\$0.09
				2008	\$0.13
				2007	\$0.12
				2006	\$0.05
				2005	\$0.03
				2004	\$0.08
				2003	\$0.03
				2002	\$0.04
				2001	\$0.05
				2000	\$0.08
				1999	\$0.02
		60 6004 27402	Defined Interest Persons	1991	\$0.01
		60-6004-27103	Refund Interest Revenue	2018	(\$0.53)
				Fund Total:	\$3,655.09
				District Total:	\$3,655.09



LANE COUNTY

District Fund	Account	Description	Year	Period Revenue
COBURG RUR	AL FIRE PROTECTION DISTRICT			
60-60	08 COBURG RFPD			
	60-6008-27101	Revenue	2017	\$465.99
			2016	\$968.26
			2015	\$1,000.44
			2014	\$2,247.24
			2013	\$1,957.98
			2012	\$2,048.16
			2011	\$1,730.99
			2010	\$1,725.29
			2009	\$1,578.60
			2008	\$0.68
			2007	\$0.66
			2006	\$0.24
			2005	\$0.14
			2004	\$0.28
			2003	\$0.12
			2002	\$0.12
			2001	\$0.16
			2000	\$0.24
			1999	\$0.05
			1991	\$0.01
	60-6008-27102	Interest Revenue	2017	\$17.48
			2016	\$18.00
			2015	\$19.68
			2014	\$64.77
			2013	\$4.98
			2012	\$4.50
			2011	\$2.29
			2010	\$0.35
			2009	\$0.36
			2008	\$0.47
			2007	\$0.51
			2006	\$0.21
			2005	\$0.12
			2004	\$0.29
			2003	\$0.13
			2002	\$0.14
			2001	\$0.19
			2000	\$0.31
			1999	\$0.06
			1991	\$0.01
	60-6008-27103	Refund Interest Revenue	2018	(\$2.02)
			Fund Total:	\$13,858.48
62-60		Parameter	22.17	A=0
	62-6008-27101	Revenue	2017	\$59.44
			2016	\$110.21
			2015	\$116.94
			2014	\$330.74
			2013	\$331.55
			2012	\$381.53
			2011	\$332.30
			2010	\$338.92



District	Fund	Account	Description	Year	Period Revenue
		62-6008-27101	Revenue	2009	\$334.46
				2008	\$0.14
				2007	\$0.14
				2006	\$0.05
				2005	\$0.04
				2004	\$0.09
				2003	\$0.04
				2000	\$0.01
		62-6008-27102	Interest Revenue	2017	\$2.24
				2016	\$2.04
				2015	\$2.30
				2014	\$9.52
				2013	\$0.84
				2012	\$0.80
				2011	\$0.44
				2010	\$0.06
				2009	\$0.08
				2008	\$0.11
				2007	\$0.12
				2006	\$0.05
				2005	\$0.04
				2004	\$0.09
				2003	\$0.04
				2000	\$0.02
		62-6008-27103	Refund Interest Revenue	2018	(\$0.27)
				Fund Total:	\$2,355.12
				District Total:	\$16,213.60



Fund Revenue Distribution For Period

District	Fund	Account	Description	Year	Period Revenue
CRESW	ELL RUF	RAL FIRE PROTECTION DISTRICT			
	60-6012	2 CRESWELL RFPD			
		60-6012-27101	Revenue	2002	\$0.13
				2001	\$0.17
				2000	\$0.26
				1999	\$0.05
				1991	\$0.01
		60-6012-27102	Interest Revenue	2002	\$0.15
				2001	\$0.20
				2000	\$0.33
				1999	\$0.07
				1991	\$0.01
				Fund Total:	\$1.38
				District Total:	\$1.38



District	Fund	Account	Description	Year	Period Revenue
DEXTER	RURAL	FIRE PROTECTION DISTRICT			
	60-6020	DEXTER RFPD			
		60-6020-27101	Revenue	2017	\$316.01
				2016	\$656.13
				2015	\$683.24
				2014	\$1,585.98
				2013	\$1,443.54
				2012	\$1,401.83
				2011	\$1,495.47
				2010	\$1,455.51
				2009	\$1,341.89
				2008	\$0.58
				2007	\$0.57
				2006	\$0.13
				2005	\$0.07
				2004	\$0.16
				2003	\$0.06
				2002	\$0.06
				2001	\$0.07
				2000	\$0.12
				1999	\$0.02
				1991	\$0.01
		60-6020-27102	Interest Revenue	2017	\$11.86
				2016	\$12.23
				2015	\$13.42
				2014	\$45.71
				2013	\$3.67
				2012	\$3.17
				2011	\$2.00
				2010	\$0.29
				2009	\$0.31
				2008	\$0.39
				2007	\$0.43
				2006	\$0.12
				2005	\$0.07
				2004	\$0.17
				2003	\$0.07
				2002	\$0.07 \$0.00
				2001	\$0.09
				2000	\$0.17 \$0.03
				1999	\$0.03 \$0.01
		60-6020-27103	Refund Interest Revenue	1991 2018	\$0.01 (\$1.37)
		00-0020-21 103	Neighbur Hillehest Neverlue		
				Fund Total:	\$10,474.36
				District Total:	\$10,474.36



LANE COUNTY

District	Fund	Account	Description	Year	Period Revenue
EUGENE	E RURAL	FIRE PROTECTION DISTRICT 1			
	60-6028	B EUGENE RFPD 1			
		60-6028-27101	Revenue	2017	\$336.80
				2016	\$705.45
				2015	\$731.52
				2014	\$1,655.77
				2013	\$1,406.63
				2012	\$1,175.39
				2011	\$892.68
				2010	\$866.89
				2009	\$898.56
				2008	\$0.36
				2007	\$0.45
				2006	\$0.16
				2005	\$0.09
				2004	\$0.13
				2003	\$0.07
				2002	\$0.08
				2001	\$0.11
				2000	\$0.16
				1999	\$0.03
				1991	\$0.01
		60-6028-27102	Interest Revenue	2017	\$12.62
				2016	\$13.12
				2015	\$14.32
				2014	\$47.74
				2013	\$3.59
				2012	\$2.78
				2011	\$1.19
				2010	\$0.17
				2009	\$0.21
				2008	\$0.29
				2007	\$0.35
				2006	\$0.14
				2005	\$0.08
				2004	\$0.14
				2003	\$0.08
				2002	\$0.09
				2001	\$0.13
				2000	\$0.21
				1999	\$0.04
				1991	\$0.01
		60-6028-27103	Refund Interest Revenue	2018	(\$1.42)
				Fund Total:	\$8,767.22
				District Total:	\$8,767.22



District	Fund	Account	Description	Year	Period Revenue
GOSHE	N RURAL	. FIRE PROTECTION DISTRICT			
	60-6032	2 GOSHEN RFPD			
		60-6032-27101	Revenue	2017	\$595.51
				2016	\$1,261.34
				2015	\$1,303.59
				2014	\$3,031.54
				2013	\$2,789.91
				2012	\$2,697.49
				2011	\$1,737.98
				2010	\$1,690.03
				2009	\$1,573.91
				2008	\$0.66
				2007	\$0.66
				2006	\$0.23
				2005	\$0.13
				2004	\$0.27
				2003	\$0.11
				2002	\$0.12
				2001	\$0.16
				2000	\$0.24
				1999	\$0.04
				1991	\$0.01
		60-6032-27102	Interest Revenue	2017	\$22.31
				2016	\$23.43
				2015	\$25.61
				2014	\$87.39
				2013	\$7.10
				2012	\$6.09
				2011	\$2.31
				2010	\$0.34
				2009	\$0.36
				2008	\$0.46
				2007	\$0.51
				2006	\$0.18
				2005	\$0.11
				2004	\$0.26
				2003	\$0.12
				2002	\$0.14
				2001	\$0.18
				2000	\$0.30 \$0.06
				1999	\$0.06 \$0.03
		60 6022 27102	Pofund Interest Povenie	1991	\$0.03
		60-6032-27103	Refund Interest Revenue	2018	(\$2.62)
				Fund Total:	\$16,858.60
				District Total:	\$16,858.60



LANE COUNTY

District	Fund	Account	Description	Year	Period Revenue
HAZELD	ELL RUF	RAL FIRE PROTECTION DISTRICT			
	60-6034	HAZELDELL RFPD			
		1	Revenue	2017	\$139.99
				2016	\$292.42
				2015	\$302.23
				2014	\$471.06
				2013	\$639.02
				2012	\$627.41
				2011	\$539.21
				2010	\$523.93
				2009	\$476.13
				2008	\$0.19
				2007	\$0.19
				2006	\$0.07
				2005	\$0.04
				2004	\$0.09
				2003	\$0.03
		60-6034-27102	Interest Revenue	2017	\$5.26
				2016	\$5.45
				2015	\$5.93
				2014	\$13.57
				2013	\$1.61
				2012	\$1.39
				2011	\$0.71
				2010	\$0.10
				2009	\$0.11
				2008	\$0.14
				2007	\$0.14
				2006	\$0.06
				2005	\$0.04
				2004	\$0.09
				2003	\$0.03
		60-6034-27103	Refund Interest Revenue	2018	(\$0.60)
				Fund Total:	\$4,046.04
				District Total:	\$4,046.04



LANE COUNTY

District	Fund	Account	Description	Year	Period Revenue
JUNCTIO	ON CITY	RURAL FIRE PROTECTION DIST			
	60-6036	JUNCTION CITY RFPD			
		60-6036-27101	Revenue	2017	\$1,147.24
				2016	\$2,382.63
				2015	\$2,498.61
				2014	\$7,134.29
				2013	\$6,550.74
				2012	\$6,530.04
				2011	\$3,796.13
				2010	\$3,671.36
				2009	\$3,482.48
				2008	\$1.43
				2007	\$1.56
				2006	\$0.54
				2005	\$0.32
				2004	\$0.42
				2003	\$0.17
				2002	\$0.18
				2001	\$0.13
				2000	\$0.20
				1999	\$0.04
				1991	\$0.01
		60-6036-27102	Interest Revenue	2017	\$42.97
				2016	\$44.31
				2015	\$49.05
				2014	\$205.66
				2013	\$16.69
				2012	\$14.62
				2011	\$5.08
				2010	\$0.76
				2009	\$0.81
				2008	\$1.05
				2007	\$1.20
				2006	\$0.47
				2005	\$0.29
				2004	\$0.42
				2003	\$0.18
				2002	\$0.20
				2001	\$0.15
				2000	\$0.26
				1999	\$0.05
				1991	\$0.03
		60-6036-27103	Refund Interest Revenue	2018	(\$5.19)
		60-6036-27203	In Lieu Of	2018	\$692.92
				Fund Total:	\$38,270.50
				District Total:	\$38,270.50



LANE COUNTY

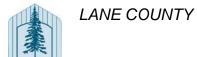
District	Fund	Account	Description	Year	Period Revenue
LAKE CI	REEK RU	IRAL FIRE PROTECTION DIST			
	60-6039	LAKE CREEK RFPD			
		60-6039-27101	Revenue	2017	\$106.49
				2016	\$227.35
				2015	\$239.86
				2014	\$551.94
				2013	\$485.11
				2012	\$494.06
				2011	\$393.17
				2010	\$393.28
				2009	\$363.15
				2008	\$0.15
				2007	\$0.14
				2006	\$0.05
				2005	\$0.03
				2004	\$0.06
				2003	\$0.03
				2002	\$0.03
				2001	\$0.03
				2000	\$0.06
				1999	\$0.01
		60-6039-27102	Interest Revenue	2017	\$4.00
				2016	\$4.21
				2015	\$4.72
				2014	\$15.91
				2013	\$1.23
				2012	\$1.10
				2011	\$0.52
				2010	\$0.07 \$0.00
				2009	\$0.09 \$0.11
				2008 2007	\$0.11 \$0.11
				2007	\$0.11 \$0.05
				2005	\$0.03
				2004	\$0.06
				2003	\$0.03
				2002	\$0.03
				2001	\$0.04
				2000	\$0.08
				1999	\$0.02
		60-6039-27103	Refund Interest Revenue	2018	(\$0.47)
				Fund Total:	\$3,286.94
				District Total:	\$3,286.94



LANE COUNTY

Fund Revenue Distribution For Period

District Fu	nd Account	Description	Year	Period Revenue
LANE FIRE	AUTHORITY			
60-	6030 LANE COUNTY FIRE DIST	FRICT #1		
	60-6030-27101	Revenue	2016	\$4,889.61
			2015	\$5,064.05
			2014	\$11,796.84
			2013	\$10,707.11
			2012	\$10,284.75
			2011	\$8,807.95
			2010	\$8,558.29
			2009	\$7,813.71
			2008	\$3.25
			2007	\$3.13
			2006	\$1.14
			2005	\$0.61
			2004	\$1.34
			2003	\$0.53
			2002	\$0.56
			2002	\$0.70
			2000	\$1.11
			1999	\$0.21
			1991	\$0.07
	60-6030-27102	Interest Revenue	2016	\$90.89
	60-6030-27102	interest Revenue	2015	\$99.48
			2014	\$340.03
			2013	\$27.28
			2012	\$23.28
			2011	\$11.76
			2010	\$1.77
			2009	\$1.83
			2008	\$2.28
			2007	\$2.44
			2006	\$0.96
			2005	\$0.57
			2004	\$1.34
			2003	\$0.57
			2002	\$0.64
			2001	\$0.86
			2000	\$1.45
			1999	\$0.29
			1991	\$0.13
	60-6030-27103	Refund Interest Revenue	2018	(\$7.60)
			Fund Total:	\$68,535.21
60-	6040 LANE FIRE AUTHORITY			
	60-6040-27101	Revenue	2017	\$4,123.65
			2016	\$3,620.63
			2015	\$3,718.83
			2014	\$8,038.14
			2013	\$7,437.49
			2012	\$7,062.53
			2011	\$5,939.83
			2010	\$5,929.77
			2009	\$5,552.79
			2008	\$2.23
				ΨΞ.20



District Fund	Account	Description	Year	Period Revenue
	60-6040-27101	Revenue	2007	\$2.19
			2006	\$0.79
			2005	\$0.44
			2004	\$0.98
			2003	\$0.39
			2002	\$0.42
			2001	\$0.53
			2000	\$0.84
			1999	\$0.16
			1991	\$0.06
	60-6040-27102	Interest Revenue	2017	\$154.46
			2016	\$67.30
			2015	\$73.01
			2014	\$231.70
			2013	\$18.94
			2012	\$16.06
			2011	\$7.92
			2010	\$1.22
			2009	\$1.30
			2008	\$1.57
			2007	\$1.71
			2006	\$0.67
			2005	\$0.41
			2004	\$0.98
			2003	\$0.42
			2002	\$0.48
			2001	\$0.65
			2000	\$1.10
			1999	\$0.23
			1991	\$0.11
	60-6040-27103	Refund Interest Revenue	2018	(\$10.07)
	60-6040-27203	In Lieu Of	2018	\$878.00
			Fund Total:	\$52,880.86
			District Total:	\$121,416.07



LANE COUNTY

District	Fund	Account	Description	Year	Period Revenue
LORANE	RURAL	FIRE PROTECTION DISTRICT			
	60-6042	2 LORANE RFPD			
		60-6042-27101	Revenue	2017	\$95.17
				2016	\$226.17
				2015	\$237.80
				2014	\$574.88
				2013	\$516.41
				2012	\$501.23
				2011	\$460.14
				2010	\$440.57
				2009	\$409.66
				2008	\$0.23
				2007	\$0.23
				2006	\$0.09
				2005	\$0.05
				2004	\$0.11
				2003	\$0.04
				2002	\$0.05
				2001	\$0.04
				2000	\$0.08
		00.0040.07400		1999	\$0.02
		60-6042-27102	Interest Revenue	2017	\$3.58
				2016	\$4.19
				2015	\$4.68
				2014	\$16.57
				2013	\$1.30
				2012	\$1.13 \$0.64
				2011 2010	\$0.61 \$0.09
				2010	\$0.09 \$0.10
				2009	\$0.16 \$0.16
				2007	\$0.18
				2006	\$0.08
				2005	\$0.04
				2004	\$0.11
				2003	\$0.05
				2002	\$0.06
				2001	\$0.06
				2000	\$0.10
				1999	\$0.02
		60-6042-27103	Refund Interest Revenue	2018	(\$0.46)
				Fund Total:	\$3,495.62
				District Total:	\$3,495.62



LANE COUNTY

District	Fund	Account	Description	Year	Period Revenue
LOWELI	L RURAL	FIRE PROTECTION DISTRICT			
	60-6044	LOWELL RFPD			
		60-6044-27101	Revenue	2017	\$425.33
				2016	\$881.03
				2015	\$904.62
				2014	\$2,092.37
				2013	\$1,907.05
				2012	\$1,907.46
				2011	\$1,621.80
				2010	\$1,712.18
				2009	\$1,618.09
				2008	\$0.68
				2007	\$0.68
				2006	\$0.24
				2005	\$0.14
				2004	\$0.30
				2003	\$0.13
				2002	\$0.14
				2001	\$0.18
				2000	\$0.20
				1999	\$0.04
				1991	\$0.01
		60-6044-27102	Interest Revenue	2017	\$15.93
				2016	\$16.41
				2015	\$17.80
				2014	\$60.30
				2013	\$4.84
				2012	\$4.25
				2011	\$2.15
				2010	\$0.35
				2009	\$0.38
				2008	\$0.47
				2007	\$0.54
				2006	\$0.21
				2005	\$0.13
				2004	\$0.29
				2003	\$0.13
				2002	\$0.15
				2001	\$0.22
				2000	\$0.26
				1999	\$0.05
				1991	\$0.02
		60-6044-27103	Refund Interest Revenue	2018	(\$1.85)
				Fund Total:	\$13,195.70
				District Total:	\$13,195.70



LANE COUNTY

District	Fund	Account	Description	Year	Period Revenue
MAPLET	ON FIRE	DEPARTMENT			_
	60-6060	MAPLETON FIRE DISTRICT			
		60-6060-27101	Revenue	2017	\$119.53
				2016	\$254.87
				2015	\$261.26
				2014	\$596.43
				2013	\$554.24
				2012	\$548.57
				2011	\$459.28
				2010	\$462.14
				2009	\$425.09
				2008	\$0.18
				2007	\$0.18
				2006	\$0.03
				2005	\$0.02
				2004	\$0.05
				2003	\$0.02
				2002	\$0.02
				2001	\$0.03
				2000	\$0.05
				1999	\$0.01
		60-6060-27102	Interest Revenue	2017	\$4.46
				2016	\$4.72
				2015	\$5.11
				2014	\$17.20
				2013	\$1.38
				2012	\$1.23
				2011	\$0.61
				2010	\$0.09
				2009	\$0.10
				2008	\$0.13
				2007	\$0.13
				2006	\$0.03
				2005	\$0.02
				2004	\$0.05
				2003	\$0.02
				2002	\$0.03
				2001	\$0.03
				2000	\$0.06
				1999	\$0.01
		00 0000 07400	Defined by several Design	1991	\$0.01
		60-6060-27103	Refund Interest Revenue	2018	(\$0.52)
				Fund Total:	\$3,716.90
				District Total:	\$3,716.90



LANE COUNTY

District	Fund	Account	Description	Year	Period Revenue
MCKEN	ZIE RUR	AL FIRE PROTECTION DISTRICT			
	60-6072	MCKENZIE RFPD			
		60-6072-27101	Revenue	2017	\$1,295.18
				2016	\$2,720.36
				2015	\$2,817.28
				2014	\$6,567.54
				2013	\$6,022.26
				2012	\$5,819.87
				2011	\$4,973.93
				2010	\$4,781.93
				2009	\$4,862.92
				2008	\$2.03
				2007	\$1.98
				2006	\$0.72
				2005	\$0.40
				2004	\$0.89
				2003	\$0.35
				2002	\$0.38
				2001	\$0.47
				2000	\$0.73
				1999	\$0.10
				1991	\$0.04
		60-6072-27102	Interest Revenue	2017	\$48.49
				2016	\$50.56
				2015	\$55.32
				2014	\$189.29
				2013	\$15.34
				2012	\$13.14
				2011	\$6.65
				2010	\$0.99
				2009	\$1.14
				2008	\$1.43
				2007	\$1.56
				2006	\$0.61
				2005	\$0.37
				2004	\$0.89
				2003	\$0.38 \$0.44
				2002 2001	\$0.44 \$0.57
				2000	\$0.96
				1999	\$0.96 \$0.14
				1991	\$0.07
		60-6072-27103	Refund Interest Revenue	2018	(\$5.66)
				Fund Total:	\$40,252.04
				District Total:	\$40,252.04
				District Total.	Ψ 10,202.07



District	Fund	Account	Description	Year	Period Revenue
MOHAW	/K VALLE	EY RURAL FIRE PROTECTION DIST			
	60-6045	MOHAWK VALLEY RFPD			
		60-6045-27101	Revenue	2017	\$570.41
				2016	\$1,185.25
				2015	\$1,220.49
				2014	\$2,836.85
				2013	\$2,559.72
				2012	\$2,470.71
				2011	\$2,092.72
				2010	\$2,017.57
				2009	\$1,827.96
				2008	\$0.96
				2007	\$0.94
				2006	\$0.35
				2005	\$0.20
				2004	\$0.43
				2003	\$0.18
				2002	\$0.19
				2001	\$0.26
				2000	\$0.41
				1999	\$0.08
				1991	\$0.02
		60-6045-27102	Interest Revenue	2017	\$21.37
				2016	\$22.05
				2015	\$23.96
				2014	\$81.77
				2013	\$6.54
				2012	\$5.60
				2011	\$2.78
				2010	\$0.40
				2009	\$0.43
				2008	\$0.68
				2007	\$0.73
				2006	\$0.29
				2005	\$0.19
				2004	\$0.43
				2003	\$0.19
				2002	\$0.22 \$0.33
				2001	\$0.33
				2000	\$0.53 \$0.11
				1999	\$0.11 \$0.03
		60-6045-27103	Refund Interest Revenue	1991 2018	\$0.03 (\$2.46)
		00-0045-27105	Neiuliu Ilitelest Revellue		
				Fund Total:	\$16,951.87
				District Total:	\$16,951.87



LANE COUNTY

District	Fund	Account	Description	Year	Period Revenue
MONRO	E RURA	L FIRE PROTECTION DISTRICT 5J			
	60-604	6 MONROE RFPD			
		60-6046-27101	Revenue	2017	\$27.74
				2016	\$59.24
				2015	\$61.96
				2014	\$146.71
				2013	\$129.02
				2012	\$123.80
				2011	\$105.66
				2010	\$104.12
				2009	\$94.88
				2008	\$0.04
				2007	\$0.04
				2006	\$0.01
				2005	\$0.01
				2004	\$0.02
				2003	\$0.01
				2002	\$0.01
				2001	\$0.01
				2000	\$0.02
		60-6046-27102	Interest Revenue	2017	\$1.04
				2016	\$1.13
				2015	\$1.24
				2014	\$4.23
				2013	\$0.34
				2012	\$0.28
				2011	\$0.14
				2010	\$0.02
				2009	\$0.02
				2008	\$0.02
				2007	\$0.03
				2006	\$0.01
				2005	\$0.01
				2004	\$0.02
				2003	\$0.01
				2002	\$0.01
				2001	\$0.01
				2000	\$0.03
				1999	\$0.01
		60-6046-27103	Refund Interest Revenue	2018	(\$0.12)
				Fund Total:	\$861.78
				District Total:	\$861.78



LANE COUNTY

	District	Fund	Account	Description	Year	Period Revenue
Section	OREGO	N DEPT.	OF FORESTRY			
\$425.37 \$441.96 \$421.97 \$441.96 \$441.96 \$441.96 \$441.96 \$441.96 \$411		55-0000	OREGON DEPT. OF FORESTRY			
S441,96 S441,96 S41,96			55-0000-27101	Revenue	2017	\$200.64
S441,96 S441,96 S41,96						
\$1,086.30 2013 \$1,086.52 2011 \$868.24 2010 \$788.52 2009 \$788.53 2009 \$788.53 2006 \$0.36 2007 \$0.31 2006 \$0.11 2005 \$0.06 2004 \$0.14 2005 \$0.06 2004 \$0.14 2005 \$0.06 2004 \$0.14 2005 \$0.06 2004 \$0.14 2005 \$0.06 2004 \$0.14 2005 \$0.06 2004 \$0.15 2005 \$0.06 2004 \$0.14 2003 \$0.07 2000 \$0.11 1999 \$0.02 2001 \$0.07 2000 \$0.17 1999 \$0.02 2011 \$3.166 2014 \$31.28 2015 \$8.68 2014 \$31.28 2015 \$8.68 2014 \$31.28 2015 \$9.68 2014 \$31.28 2015 \$0.06 2006 \$0.10 2007 \$0.25 2007 \$0.25 2008 \$0.25 2009 \$0.19 2000 \$0.14 2000 \$0.15 2000 \$0.14 2000 \$0.15 2000 \$0.14 2000 \$0.15 2000 \$0.14 2000 \$0.15 2000 \$						
\$1,00.13 2012 \$1,068.52 2011 \$863.24 2010 \$788.39 2008 \$0.36 2007 \$0.31 2006 \$0.077 \$0.31 2006 \$0.077 \$0.31 2006 \$0.071 2006 \$0.071 2007 \$0.081 2008 \$0.082 2009 \$0.082 2009 \$0.082 2009 \$0.082 2001 \$0.082 2001 \$0.082 2002 \$0.082 2001 \$0.082 2002 \$0.082 2001 \$0.082 2002 \$0.093 2003 \$0.082 2004 \$0.104 2005 \$0.082 2004 \$0.104 2005 \$0.082 2006 \$0.010 2006 \$0.010 2006 \$0.010 2006 \$0.010 2006 \$0.010 2006 \$0.010 2006 \$0.010 2006 \$0.010 2006 \$0.010 2006 \$0.010 2007 \$0.025 2006 \$0.010 2006 \$0.010 2007 \$0.025 2006 \$0.010 2007 \$0.025 2006 \$0.010 2006 \$0.010 2007 \$0.025 2006 \$0.010 2007 \$0.025 2006 \$0.010 2007 \$0.025 2006 \$0.010 2007 \$0.025 2006 \$0.010 2007 \$0.025 2008 \$0.010 2009 \$0.013 2009 \$0.013 2009 \$0.014 2009 \$0.013 2009 \$0.013 2009 \$0.014 2009 \$0.013 2009 \$0.014 2009 \$0.015 2006 \$0.010 2006 \$0.010 2007 \$0.025 2007 \$0.025 2008 \$0.010 2008 \$						
2012 \$1,086.52 2011 \$863.24 2010 \$788.52 2009 \$788.52 2009 \$788.52 2009 \$788.52 2009 \$788.52 2006 \$0.36 2007 \$0.31 2006 \$0.11 2006 \$0.11 2005 \$0.06 2004 \$0.14 2003 \$0.05 2002 \$0.05 2001 \$0.07 2000 \$0.11 1999 \$0.06 \$0.07 2000 \$0.11 1999 \$0.06 \$0.07 2000 \$0.11 1999 \$0.06 \$0.07 2000 \$0.11 2005 \$0.05 2002 \$0.05 2002 \$0.05 2002 \$0.05 2002 \$0.05 2002 \$0.05 2002 \$0.05 2002 \$0.05 2004 \$0.14 \$0.05 \$0.0						
1						
1						
Section Sect						
\$\begin{array}{cccccccccccccccccccccccccccccccccccc						
1						
1						
100 100						
100 100						
2003 \$0.05 2001 \$0.07 \$0.07 \$0.07 \$0.00 \$0.01 \$0.07 \$0.00 \$0.01 \$0.00 \$0.01 \$0.00 \$0.01 \$0.00 \$0.01 \$0.00 \$0.01 \$0.00						
1000 1000						
Section Sect						
1999 \$0.02 1999 \$0.02 1999 \$0.02 1999 \$0.02 1999 \$0.02 1999 \$0.02 1999 \$0.02 1999 \$0.02 1999 \$0.02 1999 \$0.02 \$7.56						
1999 \$0.02 1991 \$0.06 1991 \$0.06 1991 \$0.06 \$7.56 2016 \$7.56 2015 \$8.68 2015 \$8.68 2014 \$31.28 2012 \$2.39 2011 \$1.16 2010 \$0.16 2009 \$0.19 2009 \$0.19 2009 \$0.19 2009 \$0.19 2006 \$0.10 2005 \$0.06 2004 \$0.14 2003 \$0.06 2005 \$0.06 2006 \$0.10 2005 \$0.06 2006 \$0.10 2005 \$0.06 2004 \$0.14 2003 \$0.06 2004 \$0.14 2003 \$0.06 2005 \$0.07 2005 \$0.						
1991 \$0.06						
1						
\$1,000 \$2,000 \$3,000 \$						
\$8.68 2014 \$31.26 2013 \$2.261 2013 \$2.261 2012 \$2.39 2011 \$1.16 2010 \$0.16 2009 \$0.19 2008 \$0.25 2007 \$0.25 2006 \$0.10 2005 \$0.06 2006 \$0.10 2005 \$0.06 2004 \$0.14 2003 \$0.06 2004 \$0.14 2003 \$0.06 2004 \$0.14 2003 \$0.06 2004 \$0.14 2003 \$0.06 2004 \$0.14 2003 \$0.06 2004 \$0.14 2003 \$0.09 2000 \$0.14 1999 \$0.03 1991 \$0.11 \$0.99 \$0.03 \$0.06 \$0.00 \$0.14 \$0.09 \$0.09 \$0.09 \$0.09 \$0.09 \$0.00			55-0000-27102	Interest Revenue		
Section Sect						
\$2.81						
1						
\$1.16					2013	
\$0.16 \$0.09 \$0.19 \$0.19 \$0.08 \$0.25 \$0.09 \$0.09 \$0.09 \$0.09 \$0.09 \$0.09 \$0.09 \$0.09 \$0.09 \$0.006					2012	
\$0.19					2011	\$1.16
\$\begin{array}{c c c c c c c c c c c c c c c c c c c					2010	\$0.16
2007 \$0.25					2009	\$0.19
2006 \$0.10 2005 \$0.06 2004 \$0.14 2003 \$0.06 2004 \$0.14 2003 \$0.06 2002 \$0.07 2001 \$0.09 2000 \$0.14 1999 \$0.03 1991 \$0.11 \$0.91					2008	\$0.25
2006 \$0.10 2005 \$0.06 2004 \$0.14 2003 \$0.06 2004 \$0.14 2003 \$0.06 2002 \$0.07 2001 \$0.09 2000 \$0.14 1999 \$0.03 1991 \$0.11 \$0.91					2007	\$0.25
\$005 \$0.06 \$0.04 \$0.14 \$0.03 \$0.06 \$0.00						
\$0.14						
\$1,006 \$2002 \$0,007 \$2001 \$0,009 \$2000 \$0,014 \$1,009 \$0,009 \$0,009 \$0,009 \$0,009 \$0,009 \$0,003 \$1,099 \$0,003 \$1,099 \$0,003 \$1,099 \$0,003 \$1,099 \$0,001 \$1,000 \$1,0						
2002 \$0.07 2001 \$0.09 2000 \$0.14 1999 \$0.03 1991 \$0.11 \$0.91 \$						
\$0.09						
2000 \$0.14 1999 \$0.03 1991 \$0.11 \$0.11 \$0.11 \$0.11 \$0.91						
1999 \$0.03 1991 \$0.11						
1991 \$0.11 \$0.11 \$0.91 \$0.11 \$0.91						
S5-0000-27103 Refund Interest Revenue 2018 (\$0.91)						
Fund Total: \$6,827.91 55-0001 OREGON DEPT. OF FORESTRY Revenue 2017 \$207.39 55-0001-27101 Revenue 2016 \$447.73 2015 \$478.23 2014 \$1,147.79 2013 \$1,096.37 2012 \$1,080.23 2011 \$926.86			55-0000-27103	Refund Interest Revenue		
55-0001 OREGON DEPT. OF FORESTRY 55-0001-27101 Revenue 2017 \$207.39 2016 \$447.73 2015 \$478.23 2014 \$1,147.79 2013 \$1,096.37 2012 \$1,080.23 2011 \$926.86						
55-0001-27101 Revenue 2017 \$207.39 2016 \$447.73 2015 \$478.23 2014 \$1,147.79 2013 \$1,096.37 2012 \$1,080.23 2011 \$926.86		55_000	OREGON DEPT OF FORESTRY		Fullu Total:	φυ,ο∠1.91
2016 \$447.73 2015 \$478.23 2014 \$1,147.79 2013 \$1,096.37 2012 \$1,080.23 2011 \$926.86		33-000		Revenue	2017	\$207.39
2015 \$478.23 2014 \$1,147.79 2013 \$1,096.37 2012 \$1,080.23 2011 \$926.86						
2014 \$1,147.79 2013 \$1,096.37 2012 \$1,080.23 2011 \$926.86						
2013 \$1,096.37 2012 \$1,080.23 2011 \$926.86						
2012 \$1,080.23 2011 \$926.86						
2011 \$926.86						
2010 \$919.69						
					2010	\$919.69



LANE COUNTY

District	Fund	Account	Description	Year	Period Revenue
		55-0001-27101	Revenue	2009	\$856.20
				2008	\$0.57
				2007	\$0.29
				2006	\$0.11
				2005	\$0.06
				2004	\$0.15
				2003	\$0.06
				2002	\$0.06
				2001	\$0.07
				1999	\$0.03
		55-0001-27102	Interest Revenue	2017	\$7.79
				2016	\$8.29
				2015	\$9.39
				2014	\$33.09
				2013	\$2.80
				2012	\$2.41
				2011	\$1.24
				2010	\$0.19
				2009	\$0.20
				2008	\$0.33
				2007	\$0.23
				2006	\$0.10
				2005	\$0.06
				2004	\$0.15
				2003	\$0.07
				2002	\$0.07
				2001	\$0.09
				1999	\$0.04
		55-0001-27103	Refund Interest Revenue	2018	(\$0.94)
				Fund Total:	\$7,227.49
	55-0002				
		55-0002-27101	Revenue	2017	\$415.46
				2016	\$859.17
				2015	\$882.85
				2014	\$2,133.30
				2013	\$1,978.48
				2012	\$1,868.56
				2011	\$1,572.04
				2010	\$1,487.71
				2009	\$1,467.08
				2008	\$0.68
				2007	\$0.59
				2006	\$0.23
				2005	\$0.13
				2004	\$0.28
				2003	\$0.12
				2002	\$0.12
				2001	\$0.17
				2000	\$0.24
				1999	\$0.05
		55-0002-27102	Interest Revenue	1999 2017	\$0.05 \$15.54
		55-0002-27102	Interest Revenue	1999	\$0.05



LANE COUNTY

District	Fund	Account	Description	Year	Period Revenue
		55-0002-27102	Interest Revenue	2014	\$61.48
				2013	\$5.04
				2012	\$4.25
				2011	\$2.09
				2010	\$0.31
				2009	\$0.34
				2008	\$0.46
				2007	\$0.45
				2006	\$0.18
				2005	\$0.11
				2004	\$0.28
				2003	\$0.12
				2002	\$0.14
				2001	\$0.20
				2000	\$0.32
				1999	\$0.07
		55-0002-27103	Refund Interest Revenue	2018	(\$1.80)
				Fund Total:	\$12,790.14
	55-0003				
		55-0003-27101	Revenue	2017	\$510.85
				2016	\$1,104.16
				2015	\$1,121.35
				2014	\$2,627.12
				2013	\$2,470.94
				2012	\$2,431.82
				2011	\$2,085.85
				2010	\$2,073.57
				2009	\$1,931.11
				2008	\$1.23
				2007	\$0.67
				2006	\$0.26
				2005	\$0.14
				2004	\$0.31 \$0.13
				2003	
				2002	\$0.14 \$0.48
				2001	\$0.18
		55-0003-27102	Interest Revenue	1999 2017	\$0.06 \$19.13
		33-0003-27 102	interest Nevenue	2016	\$20.54
				2015	\$22.01
				2014	\$75.71
				2013	\$6.30
				2012	\$5.46
				2011	\$2.78
				2010	\$0.42
				2009	\$0.45
				2008	\$0.72
				2007	\$0.52
				2006	\$0.21
				2005	\$0.13
				2004	\$0.32
				2003	\$0.14
				2002	\$0.15
					ψ00



Fund Revenue Distribution For Period

From 08-01-2018 To 08-31-2018

District Fund	Account	Description	Year	Period Revenue
	55-0003-27102	Interest Revenue	2001	\$0.21
			1999	\$0.08
	55-0003-27103	Refund Interest Revenue	2018	(\$2.29)
			Fund Total:	\$16,512.88
			District Total:	\$43.358.42



District	Fund	Account	Description	Year	Period Revenue
PLEASA	NT HILL	RURAL FIRE PROTECTION DIST			
	60-6048	PLEASANT HILL RFPD			
		60-6048-27101	Revenue	2017	\$356.29
				2016	\$739.54
				2015	\$768.26
				2014	\$1,766.49
				2013	\$1,635.51
				2012	\$1,557.07
				2011	\$1,298.61
				2010	\$1,244.58
				2009	\$1,125.98
				2008	\$0.47
				2007	\$0.45
				2006	\$0.16
				2005	\$0.09
				2004	\$0.20
				2003	\$0.08
				2002	\$0.08
				2001	\$0.13
				2000	\$0.17
				1999	\$0.03
				1991	\$0.01
		60-6048-27102	Interest Revenue	2017	\$13.33
				2016	\$13.75
				2015	\$15.09
				2014	\$50.91
				2013	\$4.16
				2012	\$3.55
				2011	\$1.72
				2010	\$0.26
				2009	\$0.26
				2008	\$0.33
				2007	\$0.35
				2006	\$0.14
				2005	\$0.09
				2004	\$0.20
				2003	\$0.09
				2002	\$0.10
				2001	\$0.15
				2000	\$0.23
				1999	\$0.05
				1991	\$0.02
		60-6048-27103	Refund Interest Revenue	2018	(\$1.54)
				Fund Total:	\$10,597.44
				District Total:	\$10,597.44



LANE COUNTY

District	Fund	Account	Description	Year	Period Revenue
SANTA	CLARA R	RURAL FIRE PROTECTION DIST			
	60-6052	SANTA CLARA RFPD			
		60-6052-27101	Revenue	2017	\$933.83
				2016	\$1,966.30
				2015	\$2,043.23
				2014	\$3,340.25
				2013	\$4,875.29
				2012	\$4,658.66
				2011	\$3,965.65
				2010	\$3,884.34
				2009	\$3,512.54
				2008	\$0.94
				2007	\$0.93
				2006	\$0.35
				2005	\$0.20
				2004	\$0.45
				2003	\$0.18
				2002	\$0.19
				2001	\$0.25
				2000	\$0.40
				1999	\$0.08
				1991	\$0.03
		60-6052-27102	Interest Revenue	2017	\$34.97
				2016	\$36.57
				2015	\$40.12
				2014	\$96.26
				2013	\$12.42
				2012	\$10.56
				2011	\$5.30
				2010	\$0.80
				2009	\$0.83
				2008	\$0.67
				2007	\$0.72
				2006	\$0.29
				2005	\$0.18
				2004	\$0.45
				2003	\$0.19
				2002	\$0.22
				2001	\$0.30
				2000	\$0.52
				1999	\$0.11
				1991	\$0.06
		60-6052-27103	Refund Interest Revenue	2018	(\$4.17)
		60-6052-27203	In Lieu Of	2018	\$87.38
				Fund Total:	\$29,508.84
				District Total:	\$29,508.84
				District Total.	Ψ=0,000.04



LANE COUNTY

District	Fund	Account	Description	Year	Period Revenue
SIUSLA	W VALLE	Y FIRE & RESCUE			
	60-6056	S SIUSLAW VALLEY FIRE & RESCUE			
		60-6056-27101	Revenue	2017	\$1,712.29
				2016	\$3,600.88
				2015	\$3,748.43
				2014	\$8,792.78
				2013	\$6,675.90
				2012	\$6,147.55
				2011	\$5,221.20
				2010	\$4,077.41
				2009	\$3,708.33
				2008	\$1.59
				2007	\$1.55
				2006	\$0.55
				2005	\$0.30
				2004	\$0.66
				2003	\$0.26
				2002	\$0.27
				2001	\$0.35
				2000	\$0.56
				1999	\$0.11
				1991	\$0.01
		60-6056-27102	Interest Revenue	2017	\$64.15
				2016	\$66.95
				2015	\$73.59
				2014	\$253.44
				2013	\$17.00
				2012	\$14.13
				2011	\$6.97
				2010	\$0.84
				2009	\$0.86
				2008	\$1.11
				2007	\$1.20
				2006	\$0.47
				2005	\$0.28
				2004	\$0.66
				2003	\$0.28
				2002	\$0.32
				2001	\$0.42
				2000	\$0.72
				1999	\$0.15
				1991	\$0.03
		60-6056-27103	Refund Interest Revenue	2018	(\$7.26)
		60-6056-27203	In Lieu Of	2018	\$332.81
				Fund Total:	\$44,520.10
				District Total:	\$44,520.10



Fund Revenue Distribution For Period

From 08-01-2018 To 08-31-2018

District	Fund	Account	Description	Year	Period Revenue
SOUTH	LANE CO	OUNTY FIRE & RESCUE			
	60-606	SOUTH LANE COUNTY FIF	RE & RESCUE		
		60-6065-27101	Revenue	2017	\$3,192.11
				2016	\$6,665.15
				2015	\$5,715.70
				2014	\$13,097.83
				2013	\$11,985.21
				2012	\$8,177.32
				2011	\$6,929.17
				2010	\$6,746.95
				2009	\$6,200.63
				2008	\$2.54
				2007	\$2.47
				2006	\$0.88
				2005	\$0.49
				2004	\$1.06
				2003	\$0.40
		60-6065-27102	Interest Revenue	2017	\$119.58
				2016	\$123.91
				2015	\$112.22
				2014	\$377.53
				2013	\$30.53
				2012	\$20.89
				2011	\$9.24
				2010	\$1.39
				2009	\$1.45
				2008	\$1.80
				2007	\$1.92
				2006	\$0.76
				2005	\$0.46
				2004	\$1.06
				2003	\$0.44
		60-6065-27103	Refund Interest Revenue	2018	(\$12.98)
		60-6065-27203	In Lieu Of	2018	\$1,442.52
				Fund Total:	\$70,950.63
				District Total:	\$70,950.63



District	Fund	Account	Description	Year	Period Revenue
SOUTHE	ERN LAN	E COUNTY FIRE PROTEC	CTION DIS		
	60-6064	SOUTHERN LANE CO	DUNTY FIRE PROTECTION DISTRICT		
		60-6064-27101	Revenue	2002	\$0.16
				2001	\$0.21
				2000	\$0.33
				1999	\$0.06
				1991	\$0.02
		60-6064-27102	Interest Revenue	2002	\$0.18
				2001	\$0.25
				2000	\$0.44
				1999	\$0.09
				1991	\$0.04
				Fund Total:	\$1.78
				District Total:	\$1.78



District	Fund	Account	Description	Year	Period Revenue
SWISSH	IOME DE	ADWOOD RURAL FIRE PROTECTION			
	60-6068	S SWISSHOME DEADWOOD RFPD			
		60-6068-27101	Revenue	2017	\$52.87
				2016	\$111.27
				2015	\$115.77
				2014	\$268.57
				2013	\$250.04
				2012	\$252.66
				2011	\$209.07
				2010	\$204.84
				2009	\$189.84
				2008	\$0.09
				2007	\$0.08
				2006	\$0.03
				2005	\$0.02
				2004	\$0.03
				2003	\$0.01
				2002	\$0.02
				2001	\$0.02
				2000	\$0.03
				1999	\$0.01
		60-6068-27102	Interest Revenue	2017	\$2.00
				2016	\$2.09
				2015	\$2.26
				2014	\$7.76
				2013	\$0.62
				2012	\$0.55
				2011	\$0.27
				2010	\$0.04
				2009	\$0.05
				2008	\$0.05
				2007	\$0.06
				2006	\$0.02
				2005	\$0.02
				2004	\$0.03 \$0.02
				2003	\$0.02 \$0.02
				2002 2001	\$0.02 \$0.02
				2000	\$0.02 \$0.05
				1999	\$0.03 \$0.01
		60-6068-27103	Refund Interest Revenue	2018	(\$0.24)
				Fund Total:	\$1,670.97
				_	
				District Total:	\$1,670.97



LANE COUNTY

District	Fund	Account	Description	Year	Period Revenue
UPPER	MCKENZ	IE RURAL FIRE PROTECTION DIS			_
	60-6075	UPPER MCKENZIE RFPD			
		60-6075-27101	Revenue	2017	\$213.84
				2016	\$451.51
				2015	\$470.17
				2014	\$1,106.13
				2013	\$1,016.80
				2012	\$695.16
				2011	\$580.54
				2010	\$481.82
				2009	\$430.92
				2008	\$0.18
				2007	\$0.18
				2006	\$0.03
				2005	\$0.03
				2004	\$0.08
				2003	\$0.03
				2002	\$0.03
				2001	\$0.04
				2000	\$0.06
				1999	\$0.01
		60-6075-27102	Interest Revenue	2017	\$8.01
				2016	\$8.38
				2015	\$9.21
				2014	\$31.90
				2013	\$2.57
				2012	\$1.77
				2011	\$0.76
				2010	\$0.10
				2009	\$0.10
				2008	\$0.13
				2007	\$0.13
				2006	\$0.03
				2005	\$0.03
				2004	\$0.08
				2003	\$0.03
				2002	\$0.04
				2001	\$0.05
				2000	\$0.08
		60 6075 27102	Refund Interest Revenue	1999	\$0.02
		60-6075-27103	Refund Interest Revenue	2018	(\$0.90)
				Fund Total:	\$5,510.08
				District Total:	\$5,510.08



District	Fund	Account	Description	Year	Period Revenue
WILLAK	ENZIE R	URAL FIRE PROTECTION DIST			
	60-6080	WILLAKENZIE RFPD			
		60-6080-27101	Revenue	2017	\$507.50
				2016	\$1,065.69
				2015	\$1,114.06
				2014	\$2,636.59
				2013	\$2,534.03
				2012	\$2,458.15
				2011	\$2,074.95
				2010	\$2,041.54
				2009	\$1,893.44
				2008	\$0.78
				2007	\$0.76
				2006	\$0.29
				2005	\$0.16
				2004	\$0.37
				2003	\$0.16
				2002	\$0.15
				2001	\$0.19
				2000	\$0.22
				1999	\$0.04
				1991	\$0.02
		60-6080-27102	Interest Revenue	2017	\$18.99
		00 0000 1.101		2016	\$19.82
				2015	\$21.87
				2014	\$76.00
				2013	\$6.44
				2012	\$5.56
				2011	\$2.77
				2010	\$0.42
				2009	\$0.44
				2008	\$0.55
				2007	\$0.60
				2006	\$0.24
				2005	\$0.15
				2004	\$0.37
				2003	\$0.17
				2002	\$0.17
				2001	\$0.23
				2000	\$0.29
				1999	\$0.06
				1991	\$0.03
		60-6080-27103	Refund Interest Revenue	2018	(\$2.25)
		60-6080-27203	In Lieu Of	2018	\$49.56
			2.00 0.	Fund Total:	\$16,531.57
				_	
				District Total:	\$16,531.57



LANE COUNTY

District	Fund	Account	Description	Year	Period Revenue
ZUMWA	LT RURA	L FIRE PROTECTION DISTRICT			
	60-6084	ZUMWALT RFPD			
		60-6084-27101	Revenue	2017	\$282.89
				2016	\$611.43
				2015	\$607.56
				2014	\$1,384.90
				2013	\$1,270.71
				2012	\$1,203.22
				2011	\$1,014.20
				2010	\$985.76
				2009	\$915.43
				2008	\$0.37
				2007	\$0.37
				2006	\$0.14
				2005	\$0.08
				2004	\$0.18
				2003	\$0.07
				2002	\$0.07
				2001	\$0.09
				2000	\$0.14
				1999	\$0.02
				1991	\$0.01
		60-6084-27102	Interest Revenue	2017	\$10.60
				2016	\$11.36
				2015	\$11.94
				2014	\$39.91
				2013	\$3.25
				2012	\$2.71
				2011	\$1.35
				2010	\$0.21
				2009	\$0.21
				2008	\$0.28
				2007	\$0.30
				2006	\$0.12
				2005	\$0.08
				2004	\$0.18
				2003	\$0.08
				2002	\$0.09
				2001	\$0.13
				2000	\$0.18
				1999	\$0.03
				1991	\$0.02
		60-6084-27103	Refund Interest Revenue	2018	(\$1.24)
				Fund Total:	\$8,359.43
				District Total:	\$8,359.43



District	Fund	Account	Description	Year	Period Revenue
FERN R	IDGE LIB	RARY DISTRICT			
	69-6925	FERN RIDGE LIBRARY DISTRICT			
		69-6925-27101	Revenue	2017	\$602.76
				2016	\$1,077.13
				2015	\$1,093.45
				2014	\$2,517.95
				2013	\$2,204.53
				2012	\$2,176.98
				2011	\$1,908.64
				2010	\$1,889.02
				2009	\$1,730.67
				2008	\$0.73
				2007	\$0.70
				2006	\$0.25
				2005	\$0.14
				2004	\$0.17
				2003	\$0.06
				2002	\$0.11
				2001	\$0.14
				2000	\$0.21
				1999	\$0.04
		69-6925-27102	Interest Revenue	2017	\$22.59
				2016	\$20.02
				2015	\$21.46
				2014	\$72.60
				2013	\$5.62
				2012	\$4.88
				2011	\$2.52
				2010	\$0.38
				2009	\$0.40
				2008	\$0.51
				2007	\$0.54
				2006	\$0.21
				2005	\$0.12
				2004	\$0.17
				2003	\$0.07
				2002	\$0.12 \$0.17
				2001	\$0.17
				2000	\$0.28
		60 6025 27102	Refund Interest Revenue	1999	\$0.05
		69-6925-27103		2018	(\$2.32)
		69-6925-27203	In Lieu Of	2018	\$341.37
				Fund Total:	\$15,695.44
				District Total:	\$15,695.44



LANE COUNTY

Fund Revenue Distribution For Period

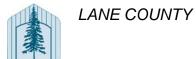
From 08-01-2018 To 08-31-2018

District	Fund	Account	Description	Year	Period Revenue
LANE LI	BRARY [DISTRICT			
	69-6950	LANE LIBRARY DISTRICT			
		69-6950-27101	Revenue	2017	\$368.82
				2016	\$770.02
				2015	\$795.09
				2014	\$1,844.35
				2013	\$1,701.80
				2012	\$1,640.69
				2011	\$1,366.28
				2010	\$1,336.18
				2009	\$1,195.31
				2008	\$0.48
				2007	\$0.46
				2006	\$0.16
				2005	\$0.09
		69-6950-27102	Interest Revenue	2017	\$13.81
				2016	\$14.31
				2015	\$15.64
				2014	\$53.15
				2013	\$4.32
				2012	\$3.72
				2011	\$1.82
				2010	\$0.28
				2009	\$0.28
				2008	\$0.34
				2007	\$0.36
				2006	\$0.14
				2005	\$0.08
		69-6950-27103	Refund Interest Revenue	2018	(\$1.61)
		69-6950-27203	In Lieu Of	2018	\$173.93
				Fund Total:	\$11,300.30
				District Total:	\$11,300.30

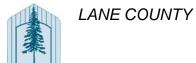


LANE COUNTY

District	Fund	Account	Description	Year	Period Revenue
SIUSLA	W PUBLI	C LIBRARY DISTRICT			
	69-6975	SIUSLAW PUBLIC LIBRARY DISTR	RICT		
		69-6975-27101	Revenue	2017	\$864.49
				2016	\$1,812.86
				2015	\$1,887.91
				2014	\$4,431.67
				2013	\$4,105.39
				2012	\$3,988.50
				2011	\$3,411.92
				2010	\$3,352.00
				2009	\$3,044.92
				2008	\$1.43
				2007	\$1.39
				2006	\$0.50
				2005	\$0.28
				2004	\$0.61
				2003	\$0.24
				2002	\$0.26
				2001	\$0.34
				2000	\$0.53
				1999	\$0.10
				1991	\$0.02
		69-6975-27102	Interest Revenue	2017	\$32.40
				2016	\$33.71
				2015	\$37.06
				2014	\$127.74
				2013	\$10.45
				2012	\$9.01
				2011	\$4.55
				2010	\$0.69
				2009	\$0.71
				2008	\$1.01
				2007	\$1.08
				2006	\$0.43
				2005	\$0.26
				2004	\$0.62
				2003	\$0.26
				2002	\$0.30
				2001	\$0.41
				2000	\$0.69
				1999	\$0.14
				1991	\$0.04
		69-6975-27103	Refund Interest Revenue	2018	(\$3.79)
		69-6975-27203	In Lieu Of	2018	\$150.96
				Fund Total:	\$27,314.09
				District Total:	\$27,314.09



District	Fund	Account		Description	Year	Period Revenue
RIVER F	ROAD PA	RK & RECREATIO	N DISTRICT			
	70-7010	RIVER ROAD F	PARK & RECREATION I	DISTRICT		
		70-7010-27101		Revenue	2017	\$1,694.74
					2016	\$3,576.41
					2015	\$3,725.23
					2014	\$9,512.42
					2013	\$8,876.64
					2012	\$8,559.30
					2011	\$7,210.40
					2010	\$7,031.73
					2009	\$6,398.82
					2008	\$2.39
					2007	\$2.38
					2006	\$0.88
					2005	\$0.50
					2004	\$1.17
					2003	\$0.47
					2002	\$0.51
					2001	\$0.65
					2000	\$1.05
					1999	\$0.21
					1991	\$0.07
		70-7010-27102		Interest Revenue	2017	\$63.49
					2016	\$66.51
					2015	\$73.14
					2014	\$274.17
					2013	\$22.63
					2012	\$19.35
					2011	\$9.61
					2010	\$1.44
					2009	\$1.50
					2008	\$1.70
					2007	\$1.85
					2006	\$0.76
					2005	\$0.47
					2004	\$1.17
					2003	\$0.50
					2002	\$0.58
					2001	\$0.80
					2000	\$1.36
					1999	\$0.30
					1991	\$0.13
		70-7010-27103		Refund Interest Revenue	2018	(\$7.58)
		70-7010-27203		In Lieu Of	2018	\$485.00
					Fund Total:	\$57,614.85
					District Total:	\$57,614.85



District	Fund	Account	Description	Year	Period Revenue
WILLAN	IALANE I	PARK & RECREATION DISTRI	ст		
	70-7020) WILLAMALANE PARK & R	RECREATION DISTRICT		
		70-7020-27101	Revenue	2017	\$10,110.38
				2016	\$21,444.84
				2015	\$22,213.35
				2014	\$54,194.68
				2013	\$50,481.97
				2012	\$40,437.34
				2011	\$34,067.00
				2010	\$32,854.03
				2009	\$30,490.92
				2008	\$13.22
				2007	\$13.24
				2006	\$4.79
				2005	\$2.80
				2004	\$6.19
				2003	\$2.52
				2002	\$2.71
				2001	\$3.43
				2000	\$5.32
				1999	\$1.06
				1991	\$0.33
		70-7020-27102	Interest Revenue	2017	\$378.74
				2016	\$398.72
				2015	\$436.14
				2014	\$1,562.13
				2013	\$128.61
				2012	\$97.27
				2011	\$45.46
				2010	\$6.77
				2009	\$7.13
				2008	\$9.42
				2007	\$10.30
				2006	\$4.05
				2005	\$2.60
				2004	\$6.19
				2003	\$2.71
				2002	\$3.12
				2002	\$4.18
				2000	\$6.90
				1999	\$1.44
				1991	\$0.64
		70-7020-27103	Refund Interest Revenue	2018	
		70-7020-27103			(\$43.71) \$6,691.19
		10-1020-21203	In Lieu Of	2018	
				Fund Total:	\$306,110.12
				District Total:	\$306,110.12



District	Fund	Account	Description	Year	Period Revenue
ALSEA	SCHOOL	. DISTRICT 7J			
	45-411	4 ALSEA SCHOOL DISTRICT 7J			
		45-4114-27101	Revenue	2017	\$8.56
				2016	\$17.99
				2015	\$18.80
				2014	\$43.75
				2013	\$39.43
				2012	\$38.26
				2011	\$32.69
				2010	\$33.80
				2009	\$30.61
				2008	\$0.01
				2007	\$0.01
		45-4114-27102	Interest Revenue	2017	\$0.47
				2016	\$0.50
				2015	\$0.54
				2014	\$1.94
				2013	\$0.12
				2012	\$0.11
				2011	\$0.07
				2010	\$0.01
				2009	\$0.01
				2008	\$0.01
				2007	\$0.01
				2005	\$0.01
				2004	\$0.01
				2002	\$0.01
				2001	\$0.01
				2000	\$0.01
		45-4114-27103	Refund Interest Revenue	2018	(\$0.04)
				Fund Total:	\$267.71
				District Total:	\$267.71



LANE COUNTY

District Fund	Account	Description	Year	Period Revenue
BETHEL SCHOO	L DISTRICT 52			
45-4052	BETHEL SCHOOL DISTRICT 52			
	45-4052-27101	Revenue	2017	\$13,932.80
			2016	\$28,445.54
			2015	\$39,511.36
			2014	\$91,463.12
			2013	\$82,618.97
			2012	\$81,072.44
			2011	\$68,342.56
			2010	\$67,364.09
			2009	\$70,641.16
			2008	\$29.61
			2007	\$27.56
			2006	\$10.04
			2005	\$5.54
			2004	\$12.51
			2003	\$4.99
			2002	\$5.43
			2001	\$6.78
			2000	\$10.76
			1999	\$2.22
			1991	\$1.04
	45-4052-27102	Interest Revenue	2017	\$805.28
	40 4002 27 102	merest revende	2016	\$813.18
			2015	\$1,168.57
			2014	\$4,036.03
			2013	\$290.74
			2012	\$250.51
			2012	\$140.70
			2010	\$21.40
			2009	\$25.48
			2009	\$31.75
			2007	\$33.14
			2007	\$13.11
			2005	\$7.92
			2003	\$19.31
			2004	\$8.26
			2003	\$9.62
			2002	\$12.78
			2000 1999	\$21.59 \$4.62
			1991	\$4.62 \$3.10
	45-4052-27103	Refund Interest Revenue	2018	(\$62.70)
		In Lieu Of	2018	
	45-4052-27203	In Lieu Oi		\$946.62
	. DETUEL COLLEGE DISCUSSION	2012	Fund Total:	\$552,109.53
47-4521				**
	47-4521-27101	Revenue	2017	\$4,451.89
			2016	\$9,190.79
	47-4521-27102	Interest Revenue	2017	\$257.33
			2016	\$262.76
	47-4521-27103	Refund Interest Revenue	2018	(\$16.24)
	47-4521-27203	In Lieu Of	2018	\$297.91



Period Revenue	Year	Description	Account	District Fund
\$14,444.44	Fund Total:			
\$566,553.97	District Total:			



LANE COUNTY

District	Fund	Account	Description	Year	Period Revenue
BLACHL	Y SCHO	OL DISTRICT 90			
	45-4090	BLACHLY SCHOOL DISTRICT			
		45-4090-27101	Revenue	2017	\$264.34
				2016	\$555.30
				2015	\$581.82
				2014	\$1,339.25
				2013	\$1,197.73
				2012	\$1,204.31
				2011	\$989.37
				2010	\$1,005.47
				2009	\$932.34
				2008	\$0.37
				2007	\$0.36
				2006	\$0.14
				2005	\$0.07
				2004	\$0.16
				2003	\$0.06
				2002	\$0.07
				2001	\$0.09
				2000	\$0.15
				1999	\$0.03
				1991	\$0.03
		45-4090-27102	Interest Revenue	2017	\$15.30
				2016	\$15.86
				2015	\$17.25
				2014	\$59.09
				2013	\$4.21
				2012	\$3.71
				2011	\$2.04
				2010	\$0.32
				2009	\$0.34
				2008	\$0.42
				2007	\$0.45
				2006	\$0.17
				2005	\$0.11
				2004	\$0.26
				2003	\$0.11
				2002	\$0.13
				2001	\$0.18
				2000	\$0.30
				1999	\$0.05
				1991	\$0.09
		45-4090-27103	Refund Interest Revenue	2018	(\$1.16)
				Fund Total:	\$8,190.69
				District Total:	\$8,190.69



LANE COUNTY

District	Fund	Account	Description	Year	Period Revenue
CRESW	ELL SCH	OOL DISTRICT 40			
	45-4040	CRESWELL SCHOOL DISTRICT 40			
		45-4040-27101	Revenue	2017	\$4,428.79
				2016	\$10,312.48
				2015	\$10,711.96
				2014	\$25,457.14
				2013	\$23,179.31
				2012	\$22,611.46
				2011	\$19,263.75
				2010	\$18,730.56
				2009	\$16,957.76
				2008	\$7.26
				2007	\$6.81
				2006	\$2.02
				2005	\$1.11
				2004	\$2.72
				2003	\$1.08
				2002	\$1.07
				2001	\$1.38
				2000	\$2.22
				1999	\$0.27
				1991	\$0.19
		45-4040-27102	Interest Revenue	2017	\$255.98
				2016	\$294.83
				2015	\$316.81
				2014	\$1,123.36
				2013	\$81.55
				2012	\$69.95
				2011	\$39.65
				2010	\$5.95
				2009	\$6.12
				2008	\$7.80
				2007	\$8.18
				2006	\$2.64
				2005	\$1.59
				2004	\$4.20
				2003	\$1.79
				2002	\$1.90
				2001	\$2.58
				2000	\$4.45
				1999	\$0.56
				1991	\$0.57
		45-4040-27103	Refund Interest Revenue	2018	(\$21.02)
		45-4040-27203	In Lieu Of	2018	\$2,097.43
				Fund Total:	\$155,986.21
				District Total:	\$155,986.21




District	Fund	Account	Description	Year	Period Revenue
CROW-A	APPLEGA	ATE-LORANE SCHOOL DISTRICT 66			
	45-4066	CROW-APPLEGATE-LORANE SCHOOL	OL DISTRICT 66		
		45-4066-27101	Revenue	2017	\$1,435.72
				2016	\$2,563.73
				2015	\$2,578.62
				2014	\$5,886.78
				2013	\$5,326.83
				2012	\$5,133.69
				2011	\$4,798.14
				2010	\$4,817.17
				2009	\$4,582.61
				2008	\$1.98
				2007	\$1.93
				2006	\$0.69
				2005	\$0.36
				2004	\$0.80
				2003	\$0.31
				2002	\$0.41
				2001	\$0.55
				2000	\$0.84
				1999	\$0.15
				1991	\$0.09
		45-4066-27102	Interest Revenue	2017	\$82.99
				2016	\$73.31
				2015	\$76.28
				2014	\$259.74
				2013	\$18.75
				2012	\$15.93
				2011	\$9.86
				2010	\$1.54
				2009	\$1.65
				2008	\$2.16
				2007	\$2.33
				2006	\$0.91
				2005	\$0.52
				2004	\$1.23
				2003	\$0.51
				2002	\$0.73
				2001	\$1.03
				2000	\$1.69
				1999	\$0.32
				1991	\$0.28
		45-4066-27103	Refund Interest Revenue	2018	(\$5.53)
				Fund Total:	\$37,677.63
				District Total:	\$37,677.63



LANE COUNTY

District	Fund	Account	Description	Year	Period Revenue
EUGEN	E SCHOO	DL DISTRICT 4J			
	45-4004	EUGENE SCHOOL DISTRICT 4J			
		45-4004-27101	Revenue	2017	\$96,941.03
				2016	\$199,409.01
				2015	\$205,617.01
				2014	\$472,416.26
				2013	\$420,412.20
				2012	\$379,486.17
				2011	\$338,609.88
				2010	\$339,827.86
				2009	\$336,772.25
				2008	\$136.87
				2007	\$134.10
				2006	\$49.83
				2005	\$26.67
				2004	\$54.41
				2003	\$21.08
				2002	\$23.47
				2001	\$27.07
				2000	\$44.06
				1999	\$7.85
				1991	\$5.15
		45-4004-27102	Interest Revenue	2017	\$5,603.18
				2016	\$5,700.74
				2015	\$6,081.24
				2014	\$20,846.38
				2013	\$1,479.41
				2012	\$1,195.54
				2011	\$697.06
				2010	\$107.95
				2009	\$121.48
				2008	\$149.48
				2007	\$161.18
				2006	\$65.06
				2005	\$38.15
				2004	\$83.97
				2003	\$34.95
				2002	\$41.59
				2001	\$50.99
				2000	\$88.34
				1999	\$16.37
				1991	\$15.21
		45-4004-27103	Refund Interest Revenue	2018	(\$410.15)
		45-4004-27103	In Lieu Of	2018	\$26,173.37
		10 100 1 21 200	2.00 0.	Fund Total:	\$2,858,363.72
				_	
				District Total:	\$2,858,363.72



Fund Revenue Distribution For Period

From 08-01-2018 To 08-31-2018

District	Fund	Account	Description	Year	Period Revenue
FERN RI	IDGE SCI	HOOL DISTRICT 28J			
	45-4028	FERN RIDGE SCHOOL DISTRICT 28J			
		45-4028-27101	Revenue	2017	\$5,594.39
				2016	\$11,588.02
				2015	\$12,050.14
				2014	\$27,765.17
				2013	\$25,584.56
				2012	\$24,388.09
				2011	\$21,019.50
				2010	\$20,330.49
				2009	\$18,366.57
				2008	\$7.64
				2007	\$7.15
				2006	\$2.71
				2005	\$1.50
				2004	\$3.35
				2003	\$1.33
				2002	\$1.36
				2001	\$1.73
				2000	\$2.76
				1999	\$0.54
				1991	\$0.27
		45-4028-27102	Interest Revenue	2017	\$323.36
				2016	\$331.30
				2015	\$356.38
				2014	\$1,225.23
				2013	\$90.04
				2012	\$75.86
				2011	\$43.28
				2010	\$6.45
				2009	\$6.62
				2008	\$8.20
				2007	\$8.60
				2006	\$3.55
				2005	\$2.15
				2004	\$5.18
				2003	\$2.21
				2002	\$2.42
				2001	\$3.27
				2000	\$5.52
				1999	\$1.12
				1991	\$0.81
		45-4028-27103	Refund Interest Revenue	2018	(\$24.15)
		45-4028-27203	In Lieu Of	2018	\$3,077.26
				Fund Total:	\$172,271.93
				District Total:	\$172,271.93



District	Fund	Account	Description	Year	Period Revenue
HARRIS	BURG SC	CHOOL DISTRICT 7			
	45-4055	HARRISBURG SCHOOL DISTRICT/W	/ATT		
		45-4055-27101	Revenue	2001	\$0.01
				2000	\$0.01
				1991	\$0.01
		45-4055-27102	Interest Revenue	2002	\$0.01
				2001	\$0.01
				2000	\$0.02
				1991	\$0.02
				Fund Total:	\$0.09
	45-4155	HARRISBURG SCHOOL DISTRICT			
		45-4155-27101	Revenue	2017	\$195.98
				2016	\$411.68
				2015	\$438.92
				2014	\$1,014.37
				2013	\$899.45
				2012	\$926.11
				2011	\$770.62
				2010	\$758.25
				2009	\$673.09
				2008	\$0.28
				2007	\$0.28
				2006	\$0.11
				2005	\$0.05
				2004	\$0.14
				2003	\$0.05
				2002	\$0.06
				2001	\$0.07
				2000	\$0.12
				1999	\$0.02
				1991	\$0.01
		45-4155-27102	Interest Revenue	2017	\$11.33
				2016	\$11.77
				2015	\$12.98
				2014	\$44.78
				2013	\$3.16
				2012	\$2.84
				2011	\$1.59
				2010	\$0.24
				2009	\$0.24
				2008	\$0.31
				2007	\$0.34
				2006	\$0.14
				2005	\$0.08
				2004	\$0.21
				2003	\$0.09
				2002	\$0.10
				2001	\$0.15
				2000	\$0.26
				1999	\$0.04
				1991	\$0.02
		45-4155-27103	Refund Interest Revenue	2018	(\$0.87)



Period Revenue	Year	Description	Account	District Fund
\$6,179.46	Fund Total:			
\$6,179.55	District Total:			



Fund Revenue Distribution For Period

From 08-01-2018 To 08-31-2018

District	Fund	Account	Description	Year	Period Revenue
JUNCTI	ON CITY	SCHOOL DISTRICT 69			
	45-4069	JUNCTION CITY SCHOOL DISTR	ICT 69		
		45-4069-27101	Revenue	2017	\$6,091.41
				2016	\$12,688.48
				2015	\$9,700.70
				2014	\$22,477.53
				2013	\$19,848.28
				2012	\$19,130.75
				2011	\$16,293.02
				2010	\$15,966.34
				2009	\$14,832.03
				2008	\$6.14
				2007	\$5.83
				2006	\$2.12
				2005	\$1.17
				2004	\$2.57
				2003	\$1.38
				2002	\$1.44
				2001	\$1.83
				2000	\$2.91
				1999	\$0.57
				1991	\$0.35
		45-4069-27102	Interest Revenue	2017	\$352.11
				2016	\$362.74
				2015	\$286.89
				2014	\$991.89
				2013	\$69.85
				2012	\$59.33
				2011	\$33.53
				2010	\$5.07
				2009	\$5.35
				2008	\$6.64
				2007	\$7.03
				2006	\$2.78
				2005	\$1.67
				2004	\$3.96
				2003	\$2.29
				2002	\$2.55
				2001	\$3.45
				2000	\$5.83
				1999	\$1.20
				1991	\$1.05
		45-4069-27103	Refund Interest Revenue	2018	(\$25.26)
		45-4069-27203	In Lieu Of	2018	\$2,688.34
				Fund Total:	\$141,923.14
				_	
				District Total:	\$141,923.14



Fund Revenue Distribution For Period

From 08-01-2018 To 08-31-2018

District	Fund	Account	Description	Year	Period Revenue
LANE C	OMMUNI	TY COLLEGE			
	48-4180	LANE COMMUNITY COLLEGE			
		48-4180-27101	Revenue	2017	\$24,240.77
				2016	\$50,168.65
				2015	\$50,720.09
				2014	\$123,624.79
				2013	\$112,565.45
				2012	\$108,943.97
				2011	\$94,241.47
				2010	\$90,035.44
				2009	\$83,605.87
				2008	\$34.64
				2007	\$32.44
				2006	\$12.04
				2005	\$6.91
				2004	\$15.34
				2003	\$6.03
				2002	\$6.46
				2001	\$8.03
				2000	\$12.54
				1999	\$2.50
				1991	\$1.37
		48-4180-27102	Interest Revenue	2017	\$1,401.11
				2016	\$1,434.22
				2015	\$1,500.07
				2014	\$5,455.23
				2013	\$396.13
				2012	\$337.64
				2011	\$194.01
				2010	\$28.60
				2009	\$30.16
				2008	\$37.23
				2007	\$38.99
				2006	\$15.71
				2005	\$9.88
				2004	\$23.66
				2003	\$10.00
				2002	\$11.45
				2001	\$15.11
				2000	\$25.16
				1999	\$5.22
				1991	\$4.08
		48-4180-27103	Refund Interest Revenue	2018	(\$105.06)
		48-4180-27203	In Lieu Of	2018	\$7,122.30
				Fund Total:	\$756,275.70
				District Total:	\$756,275.70



LANE COUNTY

District	Fund	Account	Description	Year	Period Revenue
LANE E	DUCATIO	N SERVICE DISTRICT			
	05-0000	LANE EDUCATION SERVIC	E DISTRICT		
		05-0000-27101	Revenue	2017	\$6,346.22
				2016	\$13,193.68
				2015	\$13,699.61
				2014	\$31,735.78
				2013	\$28,704.17
				2012	\$27,812.11
				2011	\$23,733.59
				2010	\$23,222.09
				2009	\$21,723.28
				2008	\$8.84
				2007	\$8.70
				2006	\$3.15
				2005	\$1.74
				2004	\$3.84
				2003	\$1.52
				2002	\$1.62
				2001	\$2.07
				2000	\$3.19
				1999	\$0.62
				1991	\$0.49
		05-0000-27102	Interest Revenue	2017	\$366.81
				2016	\$377.21
				2015	\$405.17
				2014	\$1,400.45
				2013	\$101.01
				2012	\$86.18
				2011	\$48.86
				2010	\$7.37
				2009	\$7.84
				2008	\$9.67
				2007	\$10.44
				2006	\$4.11
				2005	\$2.49
				2004	\$5.93
				2003	\$2.52
				2002	\$2.87
				2001	\$3.90
				2000	\$6.39
				1999	\$1.31
				1991	\$1.45
		05-0000-27103	Refund Interest Revenue	2018	(\$27.47)
		05-0000-27203	In Lieu Of	2018	\$1,867.11
				Fund Total:	\$194,897.93
				District Total:	\$194,897.93



District Fu	ind Account	Description	Year	Period Revenue
LINCOLN C	OUNTY SCHOOL DISTRICT 143			
45	-4143 LINCOLN COUNTY SCHO	OL DISTRICT		
	45-4143-27101	Revenue	2017	\$215.76
			2016	\$452.21
			2015	\$477.45
			2014	\$1,091.22
			2013	\$997.24
			2012	\$963.36
			2011	\$892.19
			2010	\$877.74
			2009	\$802.96
			2008	\$0.32
			2007	\$0.29
			2006	\$0.11
			2005	\$0.06
			2004	\$0.12
			2003	\$0.05
			2002	\$0.05
			2001	\$0.06
			2000	\$0.11
			1999	\$0.02
			1991	\$0.01
	45-4143-27102	Interest Revenue	2017	\$12.47
			2016	\$12.94
			2015	\$14.10
			2014	\$48.15
			2013	\$3.50
			2012	\$2.98
			2011	\$1.84
			2010	\$0.28
			2009	\$0.29
			2008	\$0.34
			2007	\$0.36
			2006	\$0.14
			2005	\$0.09
			2004	\$0.19
			2003	\$0.08
			2002	\$0.09
			2001	\$0.14
			2000	\$0.21
			1999	\$0.04
	AE A4 A0 074 00	Refund Interest Revenue	1991	\$0.03
	45-4143-27103	Refund Interest Revenue	2018	(\$0.95)
4.5	. 4465 - LINGOLN GOLINTY GOLIO	OL DIOTRIOT 405	Fund Total:	\$6,868.64
45	6-4165 LINCOLN COUNTY SCHO		0004	60.04
	45-4165-27101	Revenue	2004	\$0.01
			2002	\$0.01
			2001	\$0.01
	45 4405 07400	Interest Deves	2000	\$0.01
	45-4165-27102	Interest Revenue	2004	\$0.02
			2003	\$0.01
			2002	\$0.01
	<u> </u>		2001	\$0.01



District Fund	Account	Description	Year	Period Revenue
<u> </u>	45-4165-27102	Interest Revenue	2000	\$0.03
			1991	\$0.01
			Fund Total:	\$0.13
			District Total:	\$6.868.77



LANE COUNTY

District	Fund	Account	Description	Year	Period Revenue
LINN-BE	NTON-L	INCOLN ESD			
	45-4170	LINN-BENTON-LINCOLN ESD			
		45-4170-27101	Revenue	2017	\$25.99
				2016	\$54.49
				2015	\$57.34
				2014	\$131.96
				2013	\$117.95
				2012	\$115.26
				2011	\$102.44
				2010	\$100.11
				2009	\$91.01
				2008	\$0.04
				2007	\$0.04
				2006	\$0.01
				2005	\$0.01
				2004	\$0.02
				2003	\$0.01
				2002	\$0.01
				2001	\$0.01
				2000	\$0.01
		45-4170-27102	Interest Revenue	2017	\$1.51
				2016	\$1.57
				2015	\$1.69
				2014	\$5.84
				2013	\$0.39
				2012	\$0.34
				2011	\$0.20
				2010	\$0.03
				2009	\$0.04
				2008	\$0.04
				2007	\$0.04
				2006	\$0.02
				2005	\$0.01
				2004	\$0.03
				2003	\$0.01
				2002	\$0.01
				2001	\$0.02
				2000	\$0.03
				1999	\$0.01
		45-4170-27103	Refund Interest Revenue	2018	(\$0.12)
				Fund Total:	\$808.42
				District Total:	\$808.42



LANE COUNTY

District	Fund	Account	Description	Year	Period Revenue
LOWELI	L SCHOO	DL DISTRICT 71			
	45-4071	LOWELL SCHOOL DISTRICT 71			
		45-4071-27101	Revenue	2017	\$1,024.22
				2016	\$2,020.13
				2015	\$2,065.88
				2014	\$4,685.45
				2013	\$4,230.46
				2012	\$4,349.78
				2011	\$3,686.92
				2010	\$3,522.01
				2009	\$3,333.02
				2008	\$1.37
				2007	\$1.35
				2006	\$0.49
				2005	\$0.26
				2004	\$0.63
				2003	\$0.25
				2002	\$0.27
				2001	\$0.35
				2000	\$0.56
				1999	\$0.10
				1991	\$0.07
		45-4071-27102	Interest Revenue	2017	\$59.21
				2016	\$57.72
				2015	\$61.11
				2014	\$206.75
				2013	\$14.88
				2012	\$13.29
				2011	\$7.59
				2010	\$1.12
				2009	\$1.20
				2008	\$1.50
				2007	\$1.62
				2006	\$0.64
				2005	\$0.37
				2004	\$0.98
				2003 2002	\$0.41 \$0.49
				2002	\$0.66
				2000	\$1.11
				1999	\$0.21
				1991	\$0.21
		45-4071-27103	Refund Interest Revenue	2018	(\$4.28)
				Fund Total:	\$29,350.36
				District Total:	\$29,350.36
					,,



LANE COUNTY

District	Fund	Account	Description	Year	Period Revenue
MAPLE1	TON SCH	OOL DISTRICT 32			_
	45-4032	MAPLETON SCHOOL DISTRICT 32			
		45-4032-27101	Revenue	2017	\$748.59
				2016	\$1,554.84
				2015	\$1,258.75
				2014	\$2,859.74
				2013	\$2,661.22
				2012	\$2,663.63
				2011	\$2,254.42
				2010	\$2,300.49
				2009	\$2,162.17
				2008	\$0.92
				2007	\$0.89
				2006	\$0.32
				2005	\$0.18
				2004	\$0.39
				2003	\$0.16
				2002	\$0.17
				2001	\$0.23
				2000	\$0.36
				1999	\$0.06
				1991	\$0.07
		45-4032-27102	Interest Revenue	2017	\$43.25
				2016	\$44.45
				2015	\$37.24
				2014	\$126.21
				2013	\$9.36
				2012	\$8.21
				2011	\$4.64
				2010	\$0.73
				2009	\$0.78
				2008	\$1.00
				2007	\$1.06
				2006	\$0.41
				2005	\$0.26
				2004	\$0.60
				2003	\$0.26
				2002	\$0.30
				2001	\$0.43
				2000	\$0.73
				1999	\$0.14
				1991	\$0.21
		45-4032-27103	Refund Interest Revenue	2018	(\$3.14)
				Fund Total:	\$18,744.73
				District Total:	\$18,744.73



LANE COUNTY

District	Fund	Account	Description	Year	Period Revenue
MARCO	LA SCHO	OL DISTRICT 79J			
	45-4079	MARCOLA SCHOOL DISTRICT 79J			
		45-4079-27101	Revenue	2017	\$1,092.48
				2016	\$2,290.33
				2015	\$2,361.20
				2014	\$3,725.77
				2013	\$3,350.68
				2012	\$3,276.56
				2011	\$2,741.82
				2010	\$2,691.92
				2009	\$2,425.42
				2008	\$1.01
				2007	\$0.99
				2006	\$0.36
				2005	\$0.20
				2004	\$0.45
				2003	\$0.18
				2002	\$0.20
				2001	\$0.32
				2000	\$0.50
				1999	\$0.10
				1991	\$0.03
		45-4079-27102	Interest Revenue	2017	\$63.15
				2016	\$65.48
				2015	\$69.83
				2014	\$164.40
				2013	\$11.77
				2012	\$10.13
				2011	\$5.64
				2010	\$0.85
				2009	\$0.88
				2008	\$1.10
				2007	\$1.19
				2006	\$0.48
				2005	\$0.29
				2004	\$0.68
				2003	\$0.29
				2002	\$0.36
				2001	\$0.59
				2000	\$1.01
				1999	\$0.21
				1991	\$0.09
		45-4079-27103	Refund Interest Revenue	2018	(\$4.53)
				Fund Total:	\$24,354.41
				District Total:	\$24,354.41



LANE COUNTY

District	Fund	Account	Description	Year	Period Revenue
MCKEN	ZIE SCHO	OOL DISTRICT 68			_
	45-4068	MCKENZIE SCHOOL DISTRICT 68			
		45-4068-27101	Revenue	2017	\$1,586.03
				2016	\$4,765.93
				2015	\$4,957.45
				2014	\$11,582.99
				2013	\$10,678.90
				2012	\$10,473.74
				2011	\$8,633.93
				2010	\$8,469.68
				2009	\$7,746.51
				2008	\$3.20
				2007	\$3.20
				2006	\$1.15
				2005	\$0.64
				2004	\$1.43
				2003	\$0.55
				2002	\$0.63
				2001	\$0.81
				2000	\$1.29
				1999	\$0.25
				1991	\$0.11
		45-4068-27102	Interest Revenue	2017	\$91.66
				2016	\$136.28
				2015	\$146.61
				2014	\$511.15
				2013	\$37.60
				2012	\$32.36
				2011	\$17.77
				2010	\$2.68
				2009	\$2.79
				2008	\$3.53
				2007	\$3.85
				2006	\$1.50
				2005	\$0.92
				2004	\$2.21
				2003	\$0.91
				2002	\$1.12
				2001	\$1.52
				2000	\$2.56
				1999	\$0.50
				1991	\$0.33
		45-4068-27103	Refund Interest Revenue	2018	(\$9.21)
				Fund Total:	\$69,897.06
				District Total:	\$69,897.06



District	Fund	Account	Description	Year	Period Revenue
MONRO	E SCHOO	OL DISTRICT 1J			
	45-4102	MONROE SCHOOL DISTRICT 1J			
		45-4102-27101	Revenue	2017	\$53.59
				2016	\$113.28
				2015	\$116.35
				2014	\$283.60
				2013	\$254.37
				2012	\$238.33
				2011	\$213.17
				2010	\$205.66
				2009	\$193.42
				2008	\$0.08
				2007	\$0.08
				2006	\$0.03
				2005	\$0.02
				2004	\$0.03
				2003	\$0.02
				2002	\$0.02
				2001	\$0.02
				2000	\$0.03
				1999	\$0.01
		45-4102-27102	Interest Revenue	2017	\$3.08
				2016	\$3.22
				2015	\$3.44
				2014	\$12.52
				2013	\$0.88
				2012	\$0.73
				2011	\$0.44
				2010	\$0.06
				2009	\$0.07
				2008	\$0.09
				2007	\$0.09
				2006	\$0.03
				2005	\$0.02
				2004	\$0.06
				2003	\$0.03
				2002	\$0.04
				2001	\$0.04
				2000	\$0.08
				1999	\$0.02
				1991	\$0.01
		45-4102-27103	Refund Interest Revenue	2018	(\$0.24)
				Fund Total:	\$1,696.82
				District Total:	\$1,696.82



LANE COUNTY

	District	Fund	Account	Description	Year	Period Revenue
45-4076-27101 Revenue 2017 \$1,370.46 2016 \$2,895.88 2015 \$2,995.13 2014 \$6,715.15	OAKRID	GE SCH	OOL DISTRICT 76			_
2016 \$2,885.88 2015 \$2,958.15 \$2,958.15 \$2,958.15 \$2,958.15 \$2,958.15 \$2,012 \$6,240.89 \$2,012 \$6,1240.89 \$2,010 \$4,729.30 \$2,001 \$4,779.13 \$2,000 \$1,83 \$2,000 \$2		45-4076	OAKRIDGE SCHOOL DISTRICT 76			
2015 \$2.98.13 2014 \$6.715.15 2013 \$6.240.89 2012 \$6.183.72 2011 \$4.877.81 2010 \$4.729.30 2009 \$5.198.75 2008 \$2.22 2007 \$2.03 2009 \$5.198.75 2006 \$0.39 2004 \$0.38 2004 \$0.38 2004 \$0.38 2004 \$0.38 2005 \$0.39 2004 \$0.38 2006 \$0.37 4005 \$0.39 2006 \$0.37 4005 \$0.39 2006 \$0.37 4005 \$0.39 2006 \$0.37 4005 \$0.39 2006 \$0.38 1999 \$0.16 1991 \$0.12 \$0.15 \$0.			45-4076-27101	Revenue	2017	\$1,370.46
2014 \$6,715.15					2016	
2013 \$6,240.89 2012 \$6,183.72 2011 \$4,877.81 2010 \$4,729.30 2009 \$5,198.75 2008 \$2.22 2007 \$2.03 2006 \$0.74 2005 \$0.39 2004 \$0.93 2003 \$0.36 2002 \$0.41 2001 \$0.53 2000 \$0.81 1991 \$0.12 2017 \$79.23 2018 \$2.77 2015 \$87.51 2016 \$82.77 2015 \$87.51 2014 \$296.33 2013 \$21.95 2012 \$19.07 2015 \$87.51 2014 \$296.33 2013 \$21.95 2012 \$19.07 2015 \$19.07 2016 \$0.27 2017 \$79.23 2018 \$2.27 2019 \$1.80 2019 \$1.80 2019 \$1.80 2010 \$1.50 2010 \$1.50 2010 \$1.50 2010 \$1.50 2010 \$1.50 2010 \$1.50 2010 \$1.50 2010 \$1.50 2010 \$1.50 2010 \$1.50 2010 \$1.50 2010 \$1.50 2010 \$1.50 2010 \$1.50 2011 \$1.5					2015	\$2,958.13
2012 \$6,183.72 2011 \$4,877.81 2010 \$4,729.30 2009 \$5,198.75 2008 \$2.22 2007 \$2.03 2006 \$0.74 2005 \$0.39 2004 \$0.93 2002 \$0.41 2001 \$0.53 2002 \$0.41 2001 \$0.53 2002 \$0.41 2001 \$0.53 2002 \$0.41 2001 \$0.53 2002 \$0.41 2001 \$0.53 2002 \$0.41 2001 \$0.53 2002 \$0.41 2001 \$0.53 2002 \$0.41 2001 \$0.53 2002 \$0.41 2001 \$0.53 2002 \$0.41 2001 \$0.53 2002 \$0.41 2001 \$0.53 2002 \$0.41 2001 \$0.53 2000 \$0.81 1999 \$0.16 1991 \$0.12 2101 \$10.03 2013 \$21.95 2014 \$296.33 2013 \$21.95 2015 \$87.51 2014 \$296.33 2013 \$21.95 2015 \$87.51 2014 \$296.33 2013 \$21.95 2015 \$0.56 2016 \$0.27 2011 \$10.03 2010 \$1.50 2009 \$1.83 2008 \$2.37 2007 \$2.45 2008 \$2.37 2007 \$2.45 2006 \$0.97 2007 \$2.45 2008 \$2.37 2007 \$2.45 2008 \$2.37 2007 \$2.45 2008 \$2.37 2007 \$2.45 2008 \$2.37 2007 \$2.45 2008 \$2.37 2007 \$2.45 2008 \$2.37 2007 \$2.45 2008 \$2.37 2007 \$2.45 2008 \$2.37 2007 \$2.45 2008 \$2.37 2007 \$2.45 2008 \$2.37 2009 \$1.83 2009 \$1.83 2000 \$1.63 200					2014	\$6,715.15
2011 \$4,877.81 2010 \$4,729.30 2009 \$5,198.75 2008 \$2.22 2007 \$2.03 2006 \$0.74 2005 \$0.39 2003 \$0.36 2002 \$0.41 1999 \$0.16 1991 \$0.12 2011 \$10.03 2014 \$296.33 2013 \$2.135 2014 \$2.96.33 2015 \$87.51 2014 \$2.96.33 2015 \$87.51 2014 \$2.96.33 2015 \$87.51 2014 \$2.96.33 2015 \$87.51 2014 \$2.96.33 2015 \$87.51 2014 \$2.96.33 2015 \$87.51 2014 \$2.96.33 2015 \$87.51 2014 \$2.96.33 2015 \$87.51 2014 \$2.96.33 2015 \$87.51 2014 \$2.96.33 2015 \$8.53 2012 \$19.07 2011 \$10.03 2019 \$1.88 2009 \$1.88 2009 \$1.88 2009 \$1.88 2009 \$1.80 2009 \$1.80 2009 \$1.80 2009 \$1.80 2009 \$1.80 2009 \$1.80 2009 \$1.80 2009 \$1.80 2009 \$1.80 2009 \$1.80 2009 \$1.80 2009 \$1.80 2009 \$1.80 2009 \$1.80 2009 \$1.80 2009 \$1.80 2009 \$1.80 2000 \$1.63 30.90 20					2013	\$6,240.89
2010 \$4,729.30 \$5,198.75 2008 \$2.22 2007 \$2.03 2006 \$0.74 2005 \$0.39 2004 \$0.93 2003 \$0.36 2002 \$0.41 2001 \$0.53 2000 \$0.81 2001 \$0.53 2000 \$0.81 1999 \$0.16 1991 \$0.12 45-4076-27102 Interest Revenue 2017 \$79.23 2016 \$82.77 2015 \$87.51 2014 \$296.33 2019 \$21.95 2012 \$19.07 2015 \$87.51 2014 \$296.33 2019 \$1.50 2019 \$1.50 2019 \$1.50 2019 \$1.50 2009 \$1.68 2020 \$0.41 2010 \$1.50 2009 \$1.68 2020 \$0.72 2011 \$10.03 2010 \$1.50 2009 \$1.88 2006 \$0.97 2007 \$2.45 2006 \$0.97 2007 \$2.45 2006 \$0.97 2007 \$2.45 2006 \$0.97 2007 \$2.45 2006 \$0.97 2007 \$2.45 2006 \$0.97 2007 \$2.45 2006 \$0.97 2007 \$2.45 2006 \$0.97 2007 \$2.45 2006 \$0.97 2007 \$2.45 2006 \$0.97 2007 \$2.45 2006 \$0.97 2007 \$2.45 2006 \$0.97 2007 \$2.45 2006 \$0.97 2007 \$2.45 2006 \$0.97 2007 \$2.45 2006 \$0.97 2007 \$2.45 2006 \$0.97 2007 \$2.45 2006 \$0.97 2007 \$2.45 2007 \$2.45 2008 \$0.97 2007 \$2.45 2009 \$1.63 2009 \$1.63 2000 \$1.63 2000 \$1.63 2000 \$1.63 2000 \$1.63 2000 \$0.97 2001 \$1.00 2002 \$0.72 2001 \$1.00 2002 \$0.72 2001 \$1.00 2003 \$0.60 2002 \$0.72 2001 \$1.00 2009 \$1.63 2009 \$1.63 2009 \$1.63 2009 \$0.35 2009 \$0.35 2000 \$1.63 2000 \$0.50 2000 \$1.63 2000 \$0.50 2000 \$1.63 2000 \$0.50 2000 \$1.63 2000 \$0.50 2000 \$1.63 2000 \$0.50 2000 \$1.63 2000 \$0.50					2012	\$6,183.72
\$1,987.5 2009 \$5,198.75 2008 \$2.22 2007 \$2.03 2006 \$0.74 2005 \$0.39 2004 \$0.93 2004 \$0.93 2004 \$0.93 2004 \$0.93 2004 \$0.93 2004 \$0.93 2004 \$0.93 2004 \$0.93 2004 \$0.93 2004 \$0.53 2000 \$0.81 2001 \$0.53 2000 \$0.81 1999 \$0.16 \$87.51 2016 \$82.77 2016 \$82.77 2016 \$82.77 2016 \$82.77 2014 \$2.90.33 2013 \$2.195 2012 \$19.07 2011 \$10.03 2010 \$1.50 2009 \$1.88 2008 \$2.37 2007 \$2.45 2006 \$0.97 2005 \$0.56 2004 \$1.43 2003 \$0.600 \$0.97 2005 \$0.56 2004 \$1.43 2003 \$0.600 \$0.97 2005 \$0.56 2004 \$1.43 2003 \$0.600 \$0.97 2005 \$0.56 2004 \$1.43 2003 \$0.600 \$0.97 2005 \$0.56 2004 \$1.43 2003 \$0.600 \$0.97 2005 \$0.56 2004 \$1.43 2003 \$0.600 \$0.97 2005 \$0.56 2004 \$1.43 2003 \$0.600 \$0.97 2005 \$0.56 2004 \$1.43 2003 \$0.600 \$0.97 2005 \$0.56 2004 \$0.97 2005 \$0.56 2004 \$0.97 2005 \$0.56 \$0.97 2005 \$0.56 \$0.97 2005 \$0.56 \$0.97 2005 \$0.56 \$0.97 2005 \$0.56 \$0.97 2005 \$0.56 \$0.97 2005 \$0.56 \$0.97 2005 \$0.56 \$0.97 2005 \$0.56 \$0.97 2005 \$0.56 \$0.97 2005 \$0.56 \$0.97 2005 \$0.56 \$0.97 2005 \$0.56 \$0.97 2005 \$0.56 \$0.97 2005 \$0.56 \$0.97 2005 \$0.56 \$0.97 2005 \$0.97					2011	\$4,877.81
2008 \$2.22						\$4,729.30
2007 \$2.03						
2006 \$0.74						
2005 \$0.39 2004 \$0.93 2004 \$0.93 2002 \$0.41 2001 \$0.53 2000 \$0.81 1999 \$0.16 1999 \$0.16 1991 \$0.12 45-4076-27102 Interest Revenue 2017 \$79.23 2016 \$82.77 2015 \$87.51 2014 \$2.96.33 2010 \$1.50 2019 \$1.88 2019 \$1.88 2008 \$2.37 2017 \$2.45 2016 \$0.97 2014 \$1.003 2010 \$1.50 2009 \$1.88 2008 \$2.37 2007 \$2.45 2006 \$0.97 2014 \$1.003 2010 \$1.50 2009 \$1.88 2008 \$2.37 2007 \$2.45 2006 \$0.97 2007 \$2.45 2006 \$0.97 2007 \$2.45 2006 \$0.97 2007 \$2.45 2006 \$0.97 2007 \$2.45 2006 \$0.97 2007 \$2.45 2006 \$0.97 2007 \$2.45 2007						
2004 \$0.93 2003 \$0.36 2002 \$0.41 2001 \$0.53 2000 \$0.81 1999 \$0.16 1991 \$0.12 45-4076-27102 Interest Revenue 2017 \$79.23 2016 \$82.77 2015 \$87.51 2014 \$2.96.33 2013 \$21.95 2012 \$19.07 2011 \$10.03 2010 \$1.50 2019 \$1.88 2008 \$2.37 2007 \$2.45 2006 \$0.97 2007 \$2.45 2006 \$0.97 2007 \$2.45 2006 \$0.97 2007 \$2.45 2006 \$0.97 2007 \$2.45 2007						
\$\begin{array}{c c c c c c c c c c c c c c c c c c c						
2002 \$0.41 2001 \$0.53 2000 \$0.81 1999 \$0.16 1991 \$0.12 45-4076-27102 Interest Revenue 2017 \$79.23 2016 \$82.77 2015 \$87.51 2014 \$296.33 2013 \$21.95 2012 \$19.07 2011 \$10.03 2010 \$1.50 2009 \$1.86 \$2.37 2007 \$2.45 2006 \$0.97 2005 \$0.56 2004 \$1.43 2003 \$0.60 2004 \$1.43 2003 \$0.60 2004 \$1.43 2003 \$0.60 2004 \$1.63 2004 \$1.43 2003 \$0.60 2004 \$1.43 2003 \$0.60 2004 \$1.63 2005 \$0.56						
2001 \$0.53 2000 \$0.81 1999 \$0.16 1991 \$0.12 1999 \$0.16 1991 \$0.12 1999 \$0.16 \$1991 \$0.12 1991 \$0.12 1991 \$0.12 1991 \$0.12 1991 \$0.12 1991 \$0.12 1991 \$0.12 1991 \$0.12 1991 \$0.12 1991 \$0.12 1991 \$0.12 1991 \$0.12 1991 \$0.33 1999 \$0.35 1999 \$0.35 1999 \$0.35 1991 \$0.37 \$0.37 \$0.37 \$0.37 \$0.37 \$0.37 \$0.38 \$0.39 \$0.60 \$0.97 \$0.20 \$0.72 \$0.20 \$0.72 \$0.20 \$0.72 \$0.						
2000 \$0.81 1999 \$0.16 1991 \$0.12 \$0.12 \$0.12 \$0.12 \$0.12 \$0.12 \$0.12 \$0.12 \$0.12 \$0.16 \$0.12 \$0.16 \$0.12 \$0.16 \$0.12 \$0.16 \$0.12 \$0.16 \$0.12 \$0.16 \$0.12 \$0.16 \$0.12 \$0.13 \$0.19 \$0.13 \$0.19 \$0.13 \$0.10 \$0.15 \$0.10 \$0.15 \$0.10 \$0.15 \$0.10 \$0.15 \$0.10 \$0.15 \$0.10 \$0.15 \$0.10 \$0.15 \$0.10 \$0.15 \$0.10 \$0.15 \$0.10 \$0.15 \$0.10 \$0.15 \$0.10 \$0.15 \$0.10 \$0.15						
45-4076-27102 Interest Revenue 2017 \$79.23 45-4076-27102 Interest Revenue 2017 \$79.23 45-4076-27102 Interest Revenue 2017 \$79.23 2016 \$82.77 2015 \$87.51 2014 \$296.33 2013 \$21.95 2012 \$19.07 2011 \$10.03 2010 \$1.50 2009 \$1.88 2008 \$2.37 2007 \$2.45 2006 \$0.97 2005 \$0.56 2004 \$1.43 2003 \$0.60 2002 \$0.72 2001 \$1.00 2002 \$0.72 2004 \$1.43 2005 \$0.56 2006 \$0.97						
45-4076-27102 Interest Revenue 2017 \$79.23 2016 \$82.77 2015 \$87.51 2014 \$296.33 2013 \$21.95 2012 \$19.07 2011 \$10.03 2010 \$1.50 2009 \$1.88 2008 \$2.37 2007 \$2.45 2006 \$0.97 2007 \$2.45 2006 \$0.97 2007 \$2.45 2006 \$0.97 2007 \$2.45 2006 \$0.97 2007 \$2.45 2006 \$0.97 2007 \$2.45 2006 \$0.97 2007 \$2.45 2006 \$0.97 2007 \$2.45 2006 \$0.97 2007 \$2.45 2006 \$0.97 2007 \$2.45 2006 \$0.97 2007 \$2.45 2006 \$0.97 2007 \$2.45 2006 \$0.97 2007 \$2.45 2006 \$0.97 2007 \$2.45 2006 \$0.97 2007 \$2.45 2006 \$0.97 2007 \$2.45 2008 \$2.37 2009 \$1.63 2009 \$1.63 2000						
45-4076-27102 Interest Revenue 2017 \$79.23 2016 \$82.77 2015 \$87.51 2014 \$296.33 2010 \$1.95 2010 \$1.50 2009 \$1.88 2009 \$1.88 2009 \$1.88 2009 \$1.88 2007 \$2.45 2006 \$0.97 2005 \$0.56 2004 \$1.30 2003 \$0.60 2002 \$0.72 2001 \$1.00 2000 \$1.63 1999 \$0.35 45-4076-27103 Refund Interest Revenue 2018 \$(\$6.03)						
2016 \$82.77 2015 \$87.51 2014 \$296.33 2013 \$21.95 2012 \$19.07 2011 \$10.03 2010 \$1.50 2009 \$1.88 2008 \$2.37 2007 \$2.45 2006 \$0.97 2005 \$0.56 2004 \$1.43 2003 \$0.60 2002 \$0.72 2001 \$1.00 2002 \$0.72 2001 \$1.00 2002 \$0.72 2001 \$1.00 2002 \$0.72 2001 \$1.00 2002 \$0.72 2001 \$1.00 2002 \$0.72 2001 \$1.00 2002 \$0.72 2001 \$1.00 2000 \$1.63 1999 \$0.35 1991 \$0.37 45-4076-27103 Refund Interest Revenue 2018 \$6.03						
\$87.51			45-4076-27102	Interest Revenue		
2014 \$296.33 \$21.95 \$2012 \$19.07 \$2011 \$10.03 \$21.95 \$2009 \$1.88 \$2008 \$2.37 \$2006 \$2.007 \$2.45 \$2006 \$0.97 \$2005 \$0.56 \$2004 \$1.43 \$2003 \$0.60 \$2002 \$0.72 \$2001 \$1.00 \$1.63 \$1.99 \$0.35 \$1.991 \$0.37 \$45-4076-27103 Refund Interest Revenue \$2018 \$41,785.48 \$441,785.						
\$2013 \$21.95 \$2012 \$19.07 \$2011 \$10.03 \$2010 \$1.50 \$2009 \$1.88 \$2.37 \$2006 \$0.97 \$22.45 \$2006 \$0.97 \$2005 \$0.56 \$2004 \$1.43 \$2003 \$0.60 \$2002 \$0.72 \$2001 \$1.00 \$2002 \$0.72 \$2001 \$1.00 \$1.63 \$1999 \$0.35 \$1991 \$0.37 \$45-4076-27103 \$\$ Refund Interest Revenue \$\$ Fund Total: \$\$ \$41,785.48 \$\$ \$\$ \$2012 \$1.907 \$1.00 \$1.63 \$1						
2012 \$19.07 2011 \$10.03 2010 \$1.50 2009 \$1.88 2008 \$2.37 2007 \$2.45 2006 \$0.97 2005 \$0.56 2004 \$1.43 2003 \$0.60 2002 \$0.72 2001 \$1.00 2002 \$0.72 2001 \$1.00 2000 \$1.63 1999 \$0.35 1991 \$0.37 45-4076-27103 Refund Interest Revenue 2018 \$(\$6.03)						
2011 \$10.03 2010 \$1.50 2009 \$1.88 2008 \$2.37 2007 \$2.45 2006 \$0.97 2005 \$0.56 2004 \$1.43 2003 \$0.60 2002 \$0.72 2001 \$1.00 2002 \$0.72 2001 \$1.00 2000 \$1.63 1999 \$0.35 1991 \$0.37 45-4076-27103 Refund Interest Revenue 2018 \$(\$6.03) Fund Total: \$41,785.48						
2010 \$1.50 2009 \$1.88 2008 \$2.37 2007 \$2.45 2006 \$0.97 2005 \$0.56 2004 \$1.43 2003 \$0.60 2002 \$0.72 2001 \$1.00 2000 \$1.63 1999 \$0.35 1991 \$0.37 45-4076-27103 Refund Interest Revenue 2018 \$(\$6.03) Fund Total: \$41,785.48						
\$\begin{array}{cccccccccccccccccccccccccccccccccccc						
2008 \$2.37 2007 \$2.45 2006 \$0.97 2005 \$0.56 2004 \$1.43 2003 \$0.60 2002 \$0.72 2001 \$1.00 2000 \$1.63 1999 \$0.35 1991 \$0.37 45-4076-27103 Refund Interest Revenue 2018 \$1.63 Fund Total: \$41,785.48						
2007 \$2.45 2006 \$0.97 2005 \$0.56 2004 \$1.43 2003 \$0.60 2002 \$0.72 2001 \$1.00 2000 \$1.63 1999 \$0.35 1991 \$0.37 45-4076-27103 Refund Interest Revenue 2018 Fund Total: \$41,785.48						
2006 \$0.97 2005 \$0.56 2004 \$1.43 2003 \$0.60 2002 \$0.72 2001 \$1.00 2000 \$1.63 1999 \$0.35 1991 \$0.37 45-4076-27103 Refund Interest Revenue 2018 (\$6.03) Fund Total: \$41,785.48						
2005 \$0.56 2004 \$1.43 2003 \$0.60 2002 \$0.72 2001 \$1.00 2000 \$1.63 1999 \$0.35 1991 \$0.37 45-4076-27103 Refund Interest Revenue 2018 (\$6.03)						
2004 \$1.43 2003 \$0.60 2002 \$0.72 2001 \$1.00 2000 \$1.63 1999 \$0.35 1991 \$0.37 45-4076-27103 Refund Interest Revenue 2018 (\$6.03) Fund Total: \$41,785.48						
2003 \$0.60 2002 \$0.72 2001 \$1.00 2000 \$1.63 1999 \$0.35 1991 \$0.37 45-4076-27103 Refund Interest Revenue 2018 (\$6.03) Fund Total: \$41,785.48						
2002 \$0.72 2001 \$1.00 2000 \$1.63 1999 \$0.35 1991 \$0.37 45-4076-27103 Refund Interest Revenue 2018 (\$6.03)						
2001 \$1.00 2000 \$1.63 1999 \$0.35 1991 \$0.37 45-4076-27103 Refund Interest Revenue 2018 (\$6.03) Fund Total: \$41,785.48						
2000 \$1.63 1999 \$0.35 1991 \$0.37 45-4076-27103 Refund Interest Revenue 2018 (\$6.03) Fund Total: \$41,785.48						
1999 \$0.35 1991 \$0.37 45-4076-27103 Refund Interest Revenue 2018 (\$6.03) Fund Total: \$41,785.48						
45-4076-27103 Refund Interest Revenue 1991 \$0.37 Fund Total: \$41,785.48						
45-4076-27103 Refund Interest Revenue 2018 (\$6.03) Fund Total: \$41,785.48						
			45-4076-27103	Refund Interest Revenue		(\$6.03)
District Total: \$41,785.48					Fund Total:	\$41,785.48
					District Total:	\$41,785.48



LANE COUNTY

District	Fund	Account	Description	Year	Period Revenue
PLEASA	NT HILL	SCHOOL DISTRICT 1			
	45-4001	PLEASANT HILL SCHOOL DISTRICT	1		
		45-4001-27101	Revenue	2017	\$3,727.41
				2016	\$7,710.19
				2015	\$7,884.06
				2014	\$17,678.36
				2013	\$15,929.86
				2012	\$15,334.64
				2011	\$13,157.35
				2010	\$13,450.53
				2009	\$13,096.86
				2008	\$5.26
				2007	\$5.20
				2006	\$1.99
				2005	\$1.11
				2004	\$2.41
				2003	\$0.89
				2002	\$0.95
				2001	\$1.26
				2000	\$1.98
				1999	\$0.38
				1991	\$0.21
		45-4001-27102	Interest Revenue	2017	\$215.43
				2016	\$220.40
				2015	\$233.15
				2014	\$780.09
				2013	\$56.06
				2012	\$47.59
				2011	\$27.09
				2010	\$4.26
				2009	\$4.72
				2008	\$5.76
				2007	\$6.24
				2006	\$2.60
				2005	\$1.60
				2004	\$3.72
				2003	\$1.48
				2002	\$1.69
				2001	\$2.38
				2000	\$3.99
				1999	\$0.78
		45 4004 07400	B (11) (5	1991	\$0.64
		45-4001-27103	Refund Interest Revenue	2018	(\$15.93)
				Fund Total:	\$109,594.64
				District Total:	\$109,594.64



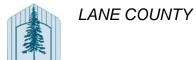
LANE COUNTY

District	Fund	Account	Description	Year	Period Revenue
SIUSLA	w scho	OL DISTRICT 97J			
	45-4097	SIUSLAW SCHOOL DISTRICT 97J			
		45-4097-27101	Revenue	2017	\$8,947.37
				2016	\$18,626.39
				2015	\$19,199.22
				2014	\$45,041.03
				2013	\$41,477.47
				2012	\$40,399.04
				2011	\$34,989.86
				2010	\$36,004.36
				2009	\$32,909.91
				2008	\$12.06
				2007	\$11.54
				2006	\$4.24
				2005	\$2.34
				2004	\$5.27
				2003	\$2.06
				2002	\$2.20
				2001	\$2.82
				2000	\$4.53
				1999	\$0.90
				1991	\$0.44
		45-4097-27102	Interest Revenue	2017	\$517.14
				2016	\$532.49
				2015	\$567.81
				2014	\$1,987.55
				2013	\$145.97
				2012	\$125.03
				2011	\$72.02
				2010	\$11.44
				2009	\$11.87
				2008	\$13.05
				2007	\$13.90
				2006	\$5.54
				2005	\$3.35
				2004	\$8.13
				2003	\$3.43
				2002	\$3.90
				2001	\$5.31
				2000	\$9.08
				1999	\$1.88
				1991	\$1.32
		45-4097-27103	Refund Interest Revenue	2018	(\$38.95)
		45-4097-27203	In Lieu Of	2018	\$1,630.44
				Fund Total:	\$283,274.75
				District Total:	\$283,274.75
				District Total.	Ψ200,214.10



Fund Revenue Distribution For Period

ANE SCHOOL D	DISTRICT 45J			
45-4045 SOU				
	TH LANE SCHOOL DISTRICT 45	ม		
45-404	5-27101	Revenue	2017	\$8,717.94
			2016	\$18,960.11
			2015	\$17,582.42
			2014	\$40,814.87
			2013	\$38,671.61
			2012	\$36,285.05
			2011	\$31,745.31
			2010	\$31,594.60
			2009	\$29,178.60
			2008	\$11.89
			2007	\$11.70
			2006	\$4.24
			2005	\$2.37
			2004	\$5.24
			2003	\$2.02
			2002	\$2.26
			2001	\$2.87
			2000	\$4.69
			1999	\$0.62
			1991	\$0.54
45-404	5-27102	Interest Revenue	2017	\$503.90
			2016	\$542.07
			2015	\$520.00
			2014	\$1,801.04
			2013	\$136.09
			2012	\$113.27
			2011	\$65.36
			2010	\$10.04
			2009	\$10.53
			2008	\$13.00
			2007	\$14.04
			2006	\$5.55
			2005	\$3.39
			2004	\$8.09
			2003	\$3.35
			2002	\$4.00
			2001	\$5.41
			2000	\$9.42
			1999	\$1.30
			1991	\$1.63
45-404	5-27103	Refund Interest Revenue	2018	(\$38.48)
	5-27203	In Lieu Of	2018	\$3,342.25
			Fund Total:	\$260,674.20
			District Total:	\$260,674.20



District	Fund	Account	Description	Year	Period Revenue
SPRING	FIELD SO	CHOOL DISTRICT 19			
	45-4019	SPRINGFIELD SCHOOL DISTRICT 19			
		45-4019-27101	Revenue	2017	\$29,384.70
				2016	\$61,467.61
				2015	\$62,849.54
				2014	\$144,992.28
				2013	\$128,152.67
				2012	\$125,982.50
				2011	\$108,243.68
				2010	\$103,949.32
				2009	\$95,714.96
				2008	\$39.51
				2007	\$38.71
				2006	\$13.98
				2005	\$7.70
				2004	\$17.28
				2003	\$6.75
				2002	\$7.20
				2001	\$9.43
				2000	\$14.75
				1999	\$3.00
				1991	\$2.00
		45-4019-27102	Interest Revenue	2017	\$1,698.41
				2016	\$1,757.24
				2015	\$1,858.80
				2014	\$6,398.09
				2013	\$450.97
				2012	\$389.11
				2011	\$222.82
				2010	\$33.01
				2009	\$34.53
				2008	\$43.16
				2007	\$46.53
				2006	\$18.24
				2005	\$11.01
				2004	\$26.66
				2003	\$11.19
				2002	\$12.76
				2001	\$17.76
				2000	\$29.58
				1999	\$6.25
				1991	\$5.98
		45-4019-27103	Refund Interest Revenue	2018	(\$127.25)
		45-4019-27203	In Lieu Of	2018	\$17,120.73
				Fund Total:	\$890,963.15
				District Total:	\$890,963.15



Fund Revenue Distribution For Period

District	Fund	Account	Description	Year	Period Revenue				
LANE C	LANE COUNTY METROPOLITAN WW SER DISTICT								
	81-810	LC METROPOLITAN WW SERVICE D	DISTRICT						
		81-8101-27101	Revenue	2001	\$0.26				
				2000	\$0.39				
				1999	\$0.31				
				1991	\$0.28				
		81-8101-27102	Interest Revenue	2001	\$0.32				
				2000	\$0.50				
				1999	\$0.41				
				1991	\$0.54				
				Fund Total:	\$3.01				
				District Total:	\$3.01				



Fund Revenue Distribution For Period

District	Fund	Account	Description	Year	Period Revenue
LANE C	OUNTY I	MWWSDIL			
	81-8102	2 LANE COUNTY METR	O WASTEWATER IN LIEU OF		
		81-8102-27101	Revenue	2001	\$0.02
				2000	\$0.03
				1999	\$0.02
		81-8102-27102	Interest Revenue	2001	\$0.02
				2000	\$0.03
				1999	\$0.03
				Fund Total:	\$0.15
				District Total:	\$0.15



District	Fund	Account	Description	Year	Period Revenue
PORT O	F SIUSL	AW			
	75-0000	PORT OF SIUSLAW			
		75-0000-27101	Revenue	2017	\$281.49
				2016	\$592.56
				2015	\$615.96
				2014	\$1,438.33
				2013	\$1,339.98
				2012	\$1,300.65
				2011	\$1,107.91
				2010	\$1,087.16
				2009	\$990.52
				2008	\$0.41
				2007	\$0.38
				2006	\$0.14
				2005	\$0.07
				2004	\$0.17
				2003	\$0.06
				2002	\$0.07
				2001	\$0.08
				2000	\$0.14
				1999	\$0.03
				1991	\$0.01
		75-0000-27102	Interest Revenue	2017	\$10.56
				2016	\$11.00
				2015	\$12.09
				2014	\$41.45
				2013	\$3.42
				2012	\$2.94
				2011	\$1.48
				2010	\$0.23
				2009	\$0.24
				2008	\$0.29
				2007	\$0.31
				2006	\$0.12
				2005	\$0.07
				2004	\$0.17
				2003	\$0.07
				2002	\$0.08
				2001	\$0.12
				2000	\$0.18
				1999	\$0.04
				1991	\$0.02
		75-0000-27103	Refund Interest Revenue	2018	(\$1.24)
		75-0000-27203	In Lieu Of	2018	\$43.10
				Fund Total:	\$8,882.86
				District Total:	\$8,882.86



LANE COUNTY

District	Fund	Account	Description	Year	Period Revenue
WESTE	RN LANE	AMBULANCE DIST	RICT		
	65-0000	WESTERN LANE	AMBULANCE DISTRICT		
		65-0000-27101	Revenue	2017	\$1,353.83
				2016	\$2,835.74
				2015	\$2,952.44
				2014	\$6,923.17
				2013	\$6,439.43
				2012	\$6,235.45
				2011	\$3,930.35
				2010	\$3,857.14
				2009	\$3,507.27
				2008	\$1.44
				2007	\$1.03
				2006	\$0.37
				2005	\$0.20
				2004	\$0.34
				2003	\$0.14
				2002	\$0.14
				2001	\$0.18
				2000	\$0.29
				1999	\$0.05
				1991	\$0.01
		65-0000-27102	Interest Revenue	2017	\$50.70
				2016	\$52.75
				2015	\$57.95
				2014	\$199.55
				2013	\$16.42
				2012	\$14.07
				2011	\$5.25
				2010	\$0.79
				2009	\$0.82
				2008	\$0.93
				2007	\$0.80
				2006	\$0.31
				2005	\$0.19
				2004	\$0.34
				2003	\$0.14
				2002	\$0.16
				2001	\$0.22
				2000	\$0.37
				1999	\$0.07
			5.6.11	1991	\$0.03
		65-0000-27103	Refund Interest Revenue	2018	(\$5.93)
		65-0000-27203	In Lieu Of	2018	\$230.58
				Fund Total:	\$38,665.52
				District Total:	\$38,665.52



LANE COUNTY

Fund Revenue Distribution For Period

District	Fund	Account	Description	Year	Period Revenue		
DEARBO	ORN ISLA	AND WATER CONTROL DISTRICT					
	68-9010 DEARBORN ISLAND WATER CONTROL DISTRICT						
		68-9010-27101	Revenue	2017	\$4.60		
				2016	\$15.11		
				2015	\$16.20		
				2014	\$39.06		
				2013	\$37.47		
				2012	\$49.54		
				2011	\$42.66		
		68-9010-27102	Interest Revenue	2017	\$0.18		
				2016	\$0.28		
				2015	\$0.31		
				2014	\$1.14		
				2013	\$0.08		
				2012	\$0.10		
				2011	\$0.05		
		68-9010-27103	Refund Interest Revenue	2018	(\$0.04)		
				Fund Total:	\$206.74		
				District Total:	\$206.74		




Fund Revenue Distribution For Period

District	Fund	Account	Description	Year	Period Revenue
DEXTER	R SANITA	RY DISTRICT			
	74-0000	DEXTER SANITARY DISTRICT			
		74-0000-27101	Revenue	2015	\$19.46
				2014	\$86.21
				2013	\$56.95
				2012	\$47.10
				2011	\$37.99
				2010	\$33.39
				2009	\$34.94
				2008	\$0.01
				2007	\$0.03
		74-0000-27102	Interest Revenue	2015	\$0.36
				2014	\$2.48
				2013	\$0.14
				2012	\$0.11
				2011	\$0.05
				2010	\$0.01
				2009	\$0.01
				2008	\$0.01
				2007	\$0.01
		74-0000-27103	Refund Interest Revenue	2018	(\$0.01)
				Fund Total:	\$319.25
				District Total:	\$319.25



LANE COUNTY

District	Fund	Account	Description	Year	Period Revenue		
FERTILE DISTRICT IMPROVEMENT							
	68-6830	FERTILE DISTRICT IMPROVEMENT					
		68-6830-27101	Revenue	2017	\$1.47		
				2016	\$3.19		
				2015	\$3.45		
				2014	\$8.27		
				2013	\$7.96		
				2012	\$7.83		
				2011	\$6.79		
				2010	\$6.73		
				2009	\$6.29		
		68-6830-27102	Interest Revenue	2017	\$0.01		
				2016	\$0.03		
				2015	\$0.04		
				2014	\$0.21		
				Fund Total:	\$52.27		
				District Total:	\$52.27		



Fund Revenue Distribution For Period

District	Fund	Account	Description	Year	Period Revenue
M S PAF	RK COMM	IUNITY RELATIONS PROGRAM			
	57-0000	M S PARK COMMUNITY RELATIONS	FEE		
		57-0000-27101	Revenue	2017	\$41.52
				2016	\$88.74
				2015	\$109.96
				2014	\$265.63
				2013	\$254.91
				2012	\$258.54
				2011	\$223.53
				2010	\$225.79
				2009	\$214.67
				2008	\$0.10
				2007	\$0.09
				2006	\$0.03
				2005	\$0.02
				2004	\$0.05
				2003	\$0.02
				2002	\$0.02
				2001	\$0.03
				2000	\$0.06
				1999	\$0.01
		57-0000-27102	Interest Revenue	2017	\$1.56
				2016	\$1.61
				2015	\$2.15
				2014	\$7.65
				2013	\$0.63
				2012	\$0.58
				2011	\$0.29
				2010	\$0.05
				2009	\$0.05
				2008	\$0.07
				2007	\$0.08
				2006	\$0.03
				2005	\$0.02
				2004	\$0.05
				2003	\$0.02
				2002	\$0.03
				2001	\$0.04
				2000	\$0.08
				1999	\$0.01
		57-0000-27103	Refund Interest Revenue	2018	(\$0.20)
				Fund Total:	\$1,698.52
				District Total:	\$1,698.52



District	Fund	Account	Description	Year	Period Revenue		
NOTI LIC	NOTI LIGHTING						
	64-0000	NOTI LIGHTING					
		64-0000-27101	Revenue	2016	\$1.79		
				2015	\$1.93		
				2014	\$4.36		
				2013	\$4.15		
				2012	\$4.12		
				2011	\$3.54		
				2010	\$2.57		
				2009	\$2.33		
		64-0000-27102	Interest Revenue	2014	\$0.11		
				Fund Total:	\$24.90		
				District Total:	\$24.90		



LANE COUNTY

Fund Revenue Distribution For Period

District	Fund	Account	Description	Year	Period Revenue
COBUR	G URBAI	N RENEWAL DISTRICT			
	50-5006	COBURG URBAN RENEWAL AG	BENCY		
		50-5006-27101	Revenue	2017	\$339.90
				2016	\$697.24
				2015	\$532.49
				2014	\$1,568.84
				2013	\$1,033.26
				2012	\$1,566.68
				2011	\$1,382.11
				2010	\$1,384.63
				2009	\$1,410.71
				2008	\$0.63
				2007	\$0.62
				2006	\$0.21
				2005	\$0.14
				2004	\$0.28
				2003	\$0.12
		50-5006-27102	Interest Revenue	2017	\$12.71
				2016	\$12.97
				2015	\$10.46
				2014	\$45.22
				2013	\$2.64
				2012	\$3.15
				2011	\$1.84
				2010	\$0.28
				2009	\$0.33
				2008	\$0.43
				2007	\$0.48
				2006	\$0.17
				2005	\$0.12
				2004	\$0.28
				2003	\$0.12
		50-5006-27103	Refund Interest Revenue	2018	(\$1.47)
				Fund Total:	\$10,007.59
				District Total:	\$10,007.59



Fund Revenue Distribution For Period

District	Fund	Account	Description	Year	Period Revenue
COTTAC	SE GROV	E URBAN RENEWAL			
	50-501	COTTAGE GROVE UR	RBAN RENEWAL		
		50-5011-27101	Revenue	2003	\$0.21
				2002	\$0.21
				2001	\$0.28
				2000	\$0.43
				1999	\$0.07
		50-5011-27102	Interest Revenue	2003	\$0.22
				2002	\$0.24
				2001	\$0.36
				2000	\$0.55
				1999	\$0.09
				Fund Total:	\$2.66
				District Total:	\$2.66



LANE COUNTY

District	Fund	Account	Description	Year	Period Revenue
EUGEN	E URBAN	RENEWAL DOWNTO	WN		
	50-5031	EUGENE URBAN F	RENEWAL DOWNTOWN		
		50-5031-27101	Revenue	2017	\$2,017.13
				2016	\$4,343.23
				2015	\$4,413.08
				2014	\$10,066.76
				2013	\$9,229.62
				2012	\$8,921.18
				2011	\$8,081.07
				2010	\$7,795.71
				2009	\$7,031.93
				2008	\$3.11
				2007	\$3.28
				2006	\$1.18
				2005	\$0.68
				2004	\$1.99
				2003	\$0.73
				2002	\$0.97
				2001	\$1.04
				2000	\$1.61
				1999	\$0.31
				1991	\$0.15
		50-5031-27102	Interest Revenue	2017	\$75.58
				2016	\$80.76
				2015	\$86.65
				2014	\$290.15
				2013	\$23.49
				2012	\$20.16
				2011	\$10.78
				2010	\$1.61
				2009	\$1.64
				2008	\$2.26
				2007	\$2.55
				2006	\$1.00
				2005	\$0.63
				2004	\$2.00
				2003	\$0.79
				2002	\$1.12
				2001	\$1.27
				2000	\$2.10
				1999	\$0.41
		50 5004 07400	Defectly 15	1991	\$0.30
		50-5031-27103	Refund Interest Revenue	2018	(\$8.93)
		50-5031-27203	In Lieu Of	2018	\$554.83
				Fund Total:	\$63,065.91
				District Total:	\$63,065.91



LANE COUNTY

District	Fund	Account	Description	Year	Period Revenue
EUGEN	E URBAN	RENEWAL RIVERFRONT			
	50-5033	EUGENE URBAN RENEWAL F	RIVERFRONT		
		50-5033-27101	Revenue	2017	\$2,063.79
				2016	\$4,050.42
				2015	\$3,321.15
				2014	\$6,626.64
				2013	\$6,086.46
				2012	\$4,612.63
				2011	\$3,727.20
				2010	\$3,441.47
				2009	\$3,019.80
				2008	\$1.14
				2007	\$1.07
				2006	\$0.38
				2005	\$0.21
				2004	\$0.49
				2003	\$0.17
				2002	\$0.20
				2001	\$0.30
				2000	\$0.53
				1999	\$0.09
				1991	\$0.01
		50-5033-27102	Interest Revenue	2017	\$77.31
				2016	\$75.27
				2015	\$65.22
				2014	\$191.01
				2013	\$15.50
				2012	\$11.33
				2011	\$4.99
				2010	\$0.71
				2009	\$0.70
				2008	\$0.80
				2007	\$0.85
				2006	\$0.33
				2005	\$0.19
				2004	\$0.50
				2003	\$0.19
				2002	\$0.22
				2001	\$0.38
				2000	\$0.69
				1999	\$0.12
				1991	\$0.02
		50-5033-27103	Refund Interest Revenue	2018	(\$7.97)
		50-5033-27203	In Lieu Of	2018	\$572.59
				Fund Total:	\$37,965.10
				District Total:	\$37,965.10



District	Fund	Account	Description	Year	Period Revenue
SPRING	FIELD E	CONOMIC DEVELOPMENT AGENCY			
	50-5056	SPRINGFIELD DOWNTOWN URBAN	I RENEWAL		
		50-5056-27101	Revenue	2017	\$482.70
				2016	\$776.80
				2015	\$739.14
				2014	\$2,117.98
				2013	\$1,326.48
				2012	\$736.84
				2011	\$742.54
				2010	\$760.90
				2009	\$899.42
				2008	\$0.24
		50-5056-27102	Interest Revenue	2017	\$18.08
				2016	\$14.44
				2015	\$14.50
				2014	\$61.03
				2013	\$3.39
				2012	\$2.06
				2011	\$1.00
				2010	\$0.15
				2009	\$0.21
				2008	\$0.11
		50-5056-27103	Refund Interest Revenue	2018	(\$1.60)
		50-5056-27203	In Lieu Of	2018	\$349.99
				Fund Total:	\$9,046.40
	50-5057				
		50-5057-27101	Revenue	2017	\$824.52
				2016	\$1,804.49
				2015	\$1,830.05
				2014	\$4,230.85
				2013	\$3,548.47
				2012	\$3,463.05
				2011	\$1,213.03
				2010	\$1,152.97
				2009	\$1,163.69
				2008	\$0.60
				2007	\$0.61
				2006	\$0.13
				2005	\$0.03
		50-5057-27102	Interest Revenue	2017	\$30.88
				2016	\$33.55
				2015	\$35.95
				2014	\$121.96
				2013	\$9.04
				2012	\$7.79
				2011	\$1.63
				2010	\$0.24
				2009	\$0.27
				2008	\$0.42
				2007	\$0.46
				2006	\$0.12
				2005	\$0.03
		50-5057-27103	Refund Interest Revenue	2018	(\$3.66)



District Fund	Account	Description	Year	Period Revenue
	50-5057-27203	In Lieu Of	2018	\$4,702.91
			Fund Total:	\$24,174.08
			District Total:	\$33,220,48



Fund Revenue Distribution For Period From 08-01-2018 To 08-31-2018

District	Fund	Account	Description	Year	Period Revenue
URBAN	RENEWA	L AGENCY OF CITY OF FLORENCE			
	50-5043	FLORENCE URBAN RENEWAL			
		50-5043-27101	Revenue	2017	\$405.49
				2016	\$726.65
				2015	\$706.65
				2014	\$1,632.23
				2013	\$1,427.61
				2012	\$1,220.42
				2011	\$1,215.64
				2010	\$1,117.48
				2009	\$987.45
				2008	\$0.30
				2007	\$0.15
		50-5043-27102	Interest Revenue	2017	\$15.18
				2016	\$13.50
				2015	\$13.87
				2014	\$47.06
				2013	\$3.63
				2012	\$2.84
				2011	\$1.63
				2010	\$0.23
				2009	\$0.23
				2008	\$0.19
				2007	\$0.12
		50-5043-27103	Refund Interest Revenue	2018	(\$1.53)
		50-5043-27203	In Lieu Of	2018	\$147.64
				Fund Total:	\$9,684.66
				_	

\$9,684.66

District Total:



LANE COUNTY

2016 \$1.3282 2015 \$1.4884 2014 \$3.689.7 2013 \$3.335.5 2010 \$2.684.4 2010 \$2.684.4 2010 \$2.684.4 2010 \$2.684.4 2010 \$2.684.4 2010 \$2.684.4 2010 \$2.684.4 2010 \$2.684.4 2010 \$2.684.4 2010 \$2.684.4 2010 \$2.684.4 2010 \$2.684.4 2010 \$2.684.4 2010 \$2.006 \$0.3.3 2010 \$2.006 \$0.3.3 2010 \$2.006 \$0.3.3 2010 \$2.006 \$0.3.3 2010 \$2.000 \$3.4 2000 \$3	District	Fund	Account	Description	Year	Period Revenue
50-5061-27101 Revenue 2016 \$1.328.2 2016 \$1.328.2 2016 \$1.328.2 2016 \$3.138.2 2016 \$3.138.2 2017 \$2.168.4 2014 \$3.889.5 2012 \$3.171.4 2011 \$2.759.3 2010 \$2.684.4 2009 \$2.570.2 2006 \$0.3 2006 \$0.3 2006 \$0.3 2006 \$0.3 2006 \$0.3 2006 \$0.3 2006 \$0.3 2006 \$0.3 2007 \$0.9 2008 \$0.7 2009 \$0.9	VENETA	URBAN	RENEWAL AGENCY			
2016 \$1,3282 2015 \$1,4864 2014 \$3,683.7 2013 \$3,335.5 2010 \$2,684.4 2010 \$2,769.3 2010 \$2,684.4 2009 \$2,570.2 2006 \$3.0 2006 \$0.0 2006 \$		50-5061	VENETA URBAN RENEWAL AGENCY			
2016 \$1,3282 2015 \$1,4864 2014 \$3,683.7 2013 \$3,335.5 2010 \$2,684.4 2010 \$2,769.3 2010 \$2,684.4 2009 \$2,570.2 2006 \$3.0 2006 \$0.0 2006 \$					2017	\$621.61
2015 \$1,466.4 \$2014 \$3,689.7 \$2012 \$3,171.4 \$2,759.3 \$2010 \$2,268.4 \$2000 \$2,270.2 \$2,000 \$2,270.2						\$1,328.23
\$3,889.7 2013 \$3,235.5 2012 \$3,371.4 2011 \$2,759.3 2010 \$2,268.4 2009 \$2,570.2 2008 \$1.0 2007 \$0.9 2006 \$0.3 2007 \$0.9 2006 \$0.3 2002 \$0.1 2001 \$0.2 2002 \$0.1 2001 \$0.2 2000 \$0.3 3 3.999 \$0.0 3.999						\$1,466.43
2013 \$3,23.5						\$3,689.72
2012 \$3,171.4 2011 \$2,756.3 2010 \$2,684.4 2009 \$2,570.2 2008 \$1.0 2007 \$0.9 2006 \$0.3 2005 \$0.1 2004 \$0.4 2003 \$0.1 2002 \$0.1 2001 \$0.2 2015 \$22.8 2014 \$100.3 2013 \$8.2 2014 \$100.3 2013 \$8.2 2014 \$100.3 2015 \$22.8 2016 \$2.7 2017 \$3.6 2009 \$0.6 2008 \$0.7 2009 \$0.6 2008 \$0.7 2009 \$0.6 2009 \$0.6 2009 \$0.6 2009 \$0.6 2009 \$0.6 2009 \$0.6 2009 \$0.6 2009 \$0.6 2009 \$0.6 2009 \$0.6 2009 \$0.6 2009 \$0.6 2000 \$0.2 2000 \$0.4 20						\$3,235.58
2011 \$2,759.3 2010 \$2,884.4 2009 \$2,270.2 2008 \$1.0 2007 \$0.9 2006 \$0.3 2007 \$0.9 2006 \$0.3 2005 \$0.1 2004 \$0.4 2003 \$0.1 2002 \$0.1 2001 \$0.2 2000 \$0.3 2001 \$0.2 2000 \$0.3 30.1 2002 \$0.1 2001 \$0.2 2000 \$0.3 30.1 2002 \$0.1 2001 \$0.2 2000 \$0.3 30.1 2002 \$0.1 2001 \$0.2 2000 \$0.3 30.1 2001 \$0.0 2000 \$0.3 30.1 2001 \$0.0 2000 \$0.3 30.1 2001 \$0.0 2001 \$0.0 2001 \$0.0 2001 \$0.0 2001 \$0.0 2001 \$0.0 2001 \$0.0 2001 \$0.0 2001 \$0.0 2001 \$0.0 2001 \$0.0 2001 \$0.0 2001 \$0.0 2001 \$0.0 2001 \$0.0 2001 \$0.0 2001 \$0.0 2001 \$0.0 2002 \$0.1 2004 \$0.4 2003 \$0.1 2004 \$0.4 2003 \$0.1 2005 \$0.1 2006 \$0.2 2007 \$0.7 2007 \$0.7 2006 \$0.2 2007 \$0.7 2007 \$0.7 2008 \$0.7 2009 \$0.6 2008 \$0.7 2009 \$0.6 2009 \$0.6 2009 \$0.6 2009 \$0.6 2009 \$0.6 2009 \$0.6 2000 \$0.4 2000						\$3,171.45
\$2,684.4 2009 \$2,570.2 2008 \$1.0 2007 \$9.9 2007 \$9.9 2006 \$0.3 30.1 2005 \$0.1 2006 \$0.3 30.1 2007 \$0.9 2006 \$0.3 30.1 2007 \$0.9 2006 \$0.3 30.1 2002 \$0.1 2001 \$0.2 2000 \$0.3 20.1 2001 \$0.2 2000 \$0.3 20.1 2000 \$0.3 20.1 2000 \$0.3 20.1 2000 \$0.3 20.1 2000 \$0.3 20.1 2000 \$0.3 20.1 2000 \$0.3 20.1 2000 \$0.3 20.1 2000 \$0.3 20.1 2000 \$0.3 20.1 2000 \$0.3 20.1 20.1 \$0.0 20.						\$2,759.35
2009 \$2,5702						\$2,684.47
\$\begin{array}{c c c c c c c c c c c c c c c c c c c						\$2,570.25
2007 \$.0.9						\$1.04
2006 \$0.3 2005 \$0.1 2004 \$0.4 \$0.4 \$0.4 \$0.2 2003 \$0.1 2000 \$0.3 2000 \$0.3 2000 \$0.3 1999 \$0.0 1991 \$0.0 1991 \$0.0 50-5061-27102 Interest Revenue 2017 \$23.2 2016 \$24.7 2015 \$22.8 2014 \$106.3 2013 \$8.2 2014 \$106.3 2013 \$8.2 2012 \$7.1 2011 \$3.6 201						\$0.93
2005 \$0.1 \$0.4 \$0.4 \$0.4 \$0.4 \$0.4 \$0.4 \$0.0 \$0.2 \$0.1 \$0.2 \$0.1 \$0.2 \$0.0 \$0.2 \$0.0 \$0.3 \$0.0 \$0.2 \$0.0 \$0.3 \$0.0 \$0.3 \$0.0 \$0.3 \$0.0 \$0.3 \$0.0 \$0.3 \$0.0 \$0.0 \$0.3 \$0.0						\$0.33
2004 \$0.4 2003 \$0.1 2002 \$0.1 2002 \$0.1 2001 \$0.2 2000 \$0.3 1999 \$0.00 \$0.3 1991 \$0.00 \$0.2 2000 \$0.3 1991 \$0.00 \$0.2 2000 \$0.3 \$0.1 \$0.2 2000 \$0.3 \$0.1 \$0.0 \$0.2 \$0.0 \$0.2 \$0.0						\$0.19
\$\begin{array}{c c c c c c c c c c c c c c c c c c c						\$0.42
2002 \$0.1 2001 \$0.2 2000 \$3.3 1999 \$0.0 1991 \$0.0 50-5061-27102 Interest Revenue 2017 \$23.2 2016 \$24.7 2015 \$28.8 2014 \$106.3 2013 \$8.2 2012 \$7.1 2011 \$3.6 2010 \$0.5 2009 \$0.6 2008 \$0.7 2007 \$0.7 2006 \$0.2 2009 \$0.6 2008 \$0.7 2007 \$0.7 2006 \$0.2 2006 \$0.2 2007 \$0.7 2006 \$0.2 2007 \$0.7 2006 \$0.2 2007 \$0.7 2006 \$0.2 2007 \$0.7 2006 \$0.2 2006 \$0.2 2007 \$0.7 2006 \$0.2 2007 \$0.7 2006 \$0.2 2007 \$0.7 2006 \$0.2 2007 \$0.7 2006 \$0.2 2007 \$0.7 2006 \$0.2 2007 \$0.7 2006 \$0.2 2007 \$0.7 2006 \$0.2 2007 \$0.7 2007 \$0.7 2008 \$0.7 2009 \$0.6 2008 \$0.7 2009 \$0.6 2008 \$0.7 2009 \$0.6						\$0.16
2001 \$0.2 2000 \$0.3 1999 \$0.0 1991 \$0.0 1991 \$0.0 50-5061-27102 Interest Revenue 2017 \$23.2 2016 \$24.7 2015 \$28.8 2014 \$106.3 2013 \$8.2 2012 \$7.1 2011 \$3.6 2010 \$0.5 2011 \$3.6 2010 \$0.5 2010 \$0.5 2009 \$0.6 2008 \$0.7 2007 \$0.7 2007 \$0.7 2007 \$0.7 2007 \$0.7 2007 \$0.7 2007 \$0.7 2007 \$0.7 2007 \$0.7 2007 \$0.7 2007 \$0.7 2006 \$0.2 2005 \$0.1 2004 \$0.4 2003 \$0.4 2003 \$0.4 2004 \$0.4 2003 \$0.4 2004 \$0.4 2005 \$0.1 2006 \$0.2 2006 \$0.2 2007 \$0.7 2006 \$0.2 2007 \$0.7 2006 \$0.2 2007 \$0.7 2008 \$0.7 2009 \$0.6 2009 \$0.6 2000 \$0.4 2001 \$0.2 2002 \$0.1 2001 \$0.2 2003 \$0.4 2003 \$0.4 2003 \$0.4 2003 \$0.4 2004 \$0.4 2008 \$0.7 2009 \$0.4						\$0.17
\$0.00 \$0.3 \$0.0 \$0.3 \$0.0 \$0.0 \$0.0 \$0.0						\$0.20
\$0.5061-27102 Interest Revenue 2017 \$23.2 \$2016 \$24.7 \$2015 \$28.8 \$2014 \$106.3 \$2013 \$8.2 \$2012 \$7.1 \$2011 \$3.6 \$2010 \$0.5 \$2009 \$0.6 \$2009 \$0.6 \$2009 \$0.6 \$2009 \$0.6 \$0.2 \$2007 \$0.7 \$2006 \$0.2 \$2007 \$0.7 \$2006 \$0.2 \$2005 \$0.1 \$2009 \$0.6 \$0.2 \$2005 \$0.1 \$2000 \$0.5 \$2009 \$0.6 \$0.2 \$2005 \$0.1 \$2000 \$0.5 \$2000 \$0.6 \$0.2 \$2005 \$0.1 \$2000 \$0.5 \$2000 \$0.6 \$0.2 \$2005 \$0.1 \$2000 \$0.5 \$0.1 \$2000 \$0.5 \$0.1 \$2000 \$0.5 \$0.1 \$2000 \$0.5 \$0.1 \$2000 \$0.5 \$0.1 \$2000 \$0.5 \$0.1 \$2000 \$0.5 \$0.1 \$2000 \$0.5 \$0.1 \$2000 \$0.5 \$0.1 \$2000 \$0.5 \$0.1 \$2000 \$0.5 \$0.1 \$0.2 \$0.2 \$0.1 \$0.2 \$0.2 \$0.1 \$0.2 \$0.2 \$0.2 \$0.2 \$0.2 \$0.2 \$0.2 \$0.2						\$0.33
\$0-5061-27102 Interest Revenue 2017 \$23.2 \$20.16 \$24.7 \$20.16 \$24.7 \$20.16 \$24.7 \$20.16 \$24.7 \$20.16 \$24.7 \$20.16 \$24.7 \$20.17 \$20.17 \$20.17 \$20.18 \$20.18 \$20.19 \$						\$0.06
50-5061-27102 Interest Revenue 2017 \$23.2 2016 \$24.7 2015 \$28.8 2014 \$106.3 2013 \$8.2 2013 \$8.2 2012 \$7.1 2011 \$3.6 2010 \$0.5 2009 \$0.6 2009 \$0.6 2009 \$0.6 2009 \$0.6 2009 \$0.7 2006 \$0.2 2007 \$0.7 2006 \$0.2 2007 \$0.7 2006 \$0.2 2007 \$0.7 2006 \$0.2 2009 \$0.1 2004 \$0.4 2003 \$0.1 2002 \$0.1 2002 \$0.1						\$0.01
2016 \$24.7 \$2015 \$28.8 \$2014 \$106.3			50-5061-27102	Interest Revenue		\$23.28
2015 \$28.8						\$24.70
2014 \$106.3 \$8.2 2012 \$7.1 2011 \$3.6 2010 \$0.5 2009 \$0.6 2008 \$0.7 2007 \$0.7 2006 \$0.2 2005 \$0.1 2004 \$0.4 2003 \$0.1 2004 \$0.4 2003 \$0.1 2002 \$0.1 2004 \$0.4 2003 \$0.1 2004 \$0.4 2003 \$0.1 2002 \$0.1 2004 \$0.2 2005 \$0.1 2006 \$0.2 \$0.1 2007 \$0.2 \$0.1 \$0.2 \$0.2 \$0.1 \$0.2 \$0.2 \$0.3 \$0.1 \$0.2 \$0.3 \$0.1 \$0.2 \$0.3 \$0.1 \$0.2 \$0.3 \$0.1 \$0.2 \$0.3 \$0.1 \$0.2 \$0.3 \$0.1 \$0.2 \$0.3 \$0.1 \$0.2 \$0.3 \$0.1 \$0.2 \$0.3 \$0.1 \$0.2 \$0.3 \$0.1 \$0.2 \$0.3 \$0.1 \$0.2 \$0.3 \$0.1 \$0.2 \$0.3 \$0.1 \$0.2 \$0.3 \$0.1 \$0.2 \$0.3						\$28.81
\$8.2 2012 \$7.1 2011 \$3.6 2010 \$0.5 2009 \$0.6 2008 \$0.7 2007 \$0.7 2006 \$0.2 2005 \$0.1 2004 \$0.4 2003 \$0.1 2002 \$0.1 2002 \$0.1 2002 \$0.1 2001 \$0.2 2001 \$0.2 2000 \$0.4 \$0.4 2003 \$0.1 2002 \$0.1 2001 \$0.2 2000 \$0.4 \$0.4 2003 \$0.1 2001 \$0.2 2000 \$0.4 \$0.4 2003 \$0.1 2001 \$0.2 2000 \$0.4 \$0.4 2003 \$0.1 2001 \$0.2 2000 \$0.4 \$0.4 2003 \$0.1 2001 \$0.2 2000 \$0.4 \$0.4 2000 \$0.4 \$0.4 \$0.2 \$0.5 \$0.5 \$0.5 \$0.5 \$0.5 \$0.5 \$0.5 \$0.5						\$106.35
2012 \$7.1 2011 \$3.6 2010 \$0.5 2009 \$0.6 2008 \$0.7 2007 \$0.7 2006 \$0.2 2005 \$0.1 2004 \$0.4 2003 \$0.1 2002 \$0.1 2001 \$0.2 2001 \$0.2 2001 \$0.2 2000 \$0.4 1999 \$0.0 1999 \$0.0 1991 \$0.0 50-5061-27103 Refund Interest Revenue 2018 (\$2.8 50-5061-27203 In Lieu Of \$0.2 Fund Total: \$22,847.8						\$8.26
2011 \$3.6 2010 \$0.5 2009 \$0.6 2008 \$0.7 2007 \$0.7 2006 \$0.2 2005 \$0.1 2004 \$0.4 2003 \$0.1 2004 \$0.4 2003 \$0.1 2002 \$0.1 2001 \$0.2 2001 \$0.2 2001 \$0.2 2001 \$0.2 2001 \$0.2 2001 \$0.2 2001 \$0.2 2001 \$0.2 2001 \$0.2 2000 \$0.4 1999 \$0.0 1991 \$0.0 50-5061-27103 Refund Interest Revenue 2018 (\$2.8 50-5061-27203 In Lieu Of \$0.1 Fund Total: \$22,847.8						\$7.12
2010 \$0.55 2009 \$0.66 2008 \$0.77 2006 \$0.25 2005 \$0.1 2004 \$0.4 2003 \$0.1 2004 \$0.4 2003 \$0.1 2001 \$0.2 2001 \$0.2 2001 \$0.2 2001 \$0.2 2001 \$0.2 2000 \$0.4 1999 \$0.0 1991 \$0.0 1991 \$0.0 50-5061-27103 Refund Interest Revenue 2018 (\$2.8 50-5061-27203 In Lieu Of \$1.112.9						\$3.67
2009 \$0.6 2008 \$0.7 2007 \$0.7 2006 \$0.2 2005 \$0.1 2004 \$0.4 2003 \$0.1 2002 \$0.1 2001 \$0.2 2001 \$0.2 2001 \$0.2 2000 \$0.4 1999 \$0.0 1991 \$0.0 50-5061-27103 Refund Interest Revenue 2018 \$2.8 50-5061-27203 In Lieu Of \$20.8 Fund Total: \$22,847.8						\$0.55
2008 \$0.7 2007 \$0.7 2006 \$0.2 2005 \$0.1 2004 \$0.4 2003 \$0.1 2002 \$0.1 2001 \$0.2 2000 \$0.4 1999 \$0.0 1991 \$0.0 50-5061-27103 Refund Interest Revenue 2018 \$1,112.9 Fund Total: \$22,847.8						\$0.60
2007 \$0.7 2006 \$0.2 2005 \$0.1 2004 \$0.4 2003 \$0.1 2002 \$0.1 2001 \$0.2 2000 \$0.4 1999 \$0.0 1991 \$0.0 50-5061-27103 Refund Interest Revenue 2018 (\$2.8 50-5061-27203 In Lieu Of 2018 \$1,112.9						\$0.71
2006 \$0.2 2005 \$0.1 2004 \$0.4 2003 \$0.1 2002 \$0.1 2001 \$0.2 2001 \$0.2 2000 \$0.4 1999 \$0.0 1991 \$0.0 50-5061-27103 Refund Interest Revenue 2018 (\$2.8 50-5061-27203 In Lieu Of 2018 \$1,112.9						\$0.72
2005 \$0.1 2004 \$0.4 2003 \$0.1 2002 \$0.1 2001 \$0.2 2000 \$0.4 1999 \$0.0 1991 \$0.0 50-5061-27103 Refund Interest Revenue 2018 (\$2.8 50-5061-27203 In Lieu Of 2018 \$1,112.9						\$0.28
2004 \$0.4 2003 \$0.1 2002 \$0.1 2001 \$0.2 2000 \$0.4 1999 \$0.0 1991 \$0.0 50-5061-27103 Refund Interest Revenue 2018 (\$2.8 50-5061-27203 In Lieu Of 2018 \$1,112.9						\$0.17
2003 \$0.1 2002 \$0.1 2001 \$0.2 2000 \$0.4 1999 \$0.0 1991 \$0.0 50-5061-27103 Refund Interest Revenue 2018 (\$2.8 50-5061-27203 In Lieu Of 2018 \$1,112.9						\$0.41
2002 \$0.1 2001 \$0.2 2000 \$0.4 1999 \$0.0 1991 \$0.0 50-5061-27103 Refund Interest Revenue 2018 (\$2.8 50-5061-27203 In Lieu Of 2018 \$1,112.9						\$0.17
2001 \$0.2 2000 \$0.4 1999 \$0.0 1991 \$0.0 50-5061-27103 Refund Interest Revenue 2018 (\$2.8 50-5061-27203 In Lieu Of 2018 \$1,112.9 Fund Total: \$22,847.8						
2000 \$0.4 1999 \$0.0 1991 \$0.0 50-5061-27103 Refund Interest Revenue 2018 (\$2.8 50-5061-27203 In Lieu Of 2018 \$1,112.9						\$0.25
1999 \$0.0 1991 \$0.0 1991 \$0.0 50-5061-27103 Refund Interest Revenue 2018 (\$2.8 50-5061-27203 In Lieu Of 2018 \$1,112.9 Fund Total: \$22,847.8						\$0.43
50-5061-27103 Refund Interest Revenue 2018 (\$2.8 50-5061-27203 In Lieu Of 2018 \$1,112.9 Fund Total: \$22,847.8						\$0.08
50-5061-27103 Refund Interest Revenue 2018 (\$2.8 50-5061-27203 In Lieu Of 2018 \$1,112.9 Fund Total: \$22,847.8						\$0.03
50-5061-27203 In Lieu Of 2018 \$1,112.9 Fund Total: \$22,847.8			50-5061-27103	Refund Interest Revenue		(\$2.80)
						\$1,112.91
					Fund Total:	\$22,847.82
District Total: \$22,847.8					District Total:	\$22,847.82



LANE COUNTY

District	Fund	Account	Description	Year	Period Revenue				
CRESW	CRESWELL WATER CONTROL DISTRICT								
	67-6707	CRESWELL WATER CO	NTROL DISTRICT						
		67-6707-27101	Revenue	2017	\$0.83				
				2016	\$1.84				
				2015	\$1.95				
				2014	\$4.72				
				2013	\$4.54				
				2011	\$3.50				
				2010	\$3.84				
				2009	\$3.62				
		67-6707-27102	Interest Revenue	2014	\$0.12				
				Fund Total:	\$24.96				
				District Total:	\$24.96				



LANE COUNTY

District	Fund	Account	Description	Year	Period Revenue
JUNCTIO	ON CITY	WATER CONTROL-SPECIAL			
	68-6836	JUNCTION CITY WATER CONTROL -	SPECIAL DISTRICT		
		68-6836-27101	Revenue	2017	\$33.31
				2016	\$70.49
				2015	\$75.65
				2014	\$145.87
				2013	\$104.68
				2012	\$80.69
				2011	\$69.49
				2010	\$90.19
				2009	\$92.96
				2008	\$0.04
				2007	\$0.04
				2006	\$0.02
				2005	\$0.01
				2004	\$0.03
				2003	\$0.01
				2002	\$0.01
				2001	\$0.02
				2000	\$0.03
				1999	\$0.01
		68-6836-27102	Interest Revenue	2017	\$1.24
				2016	\$1.32
				2015	\$1.49
				2014	\$4.21
				2013	\$0.26
				2012	\$0.20
				2011	\$0.08
				2010	\$0.01
				2009	\$0.02
				2008	\$0.02
				2007	\$0.04
				2006	\$0.01
				2005	\$0.01
				2004	\$0.03
				2003	\$0.02
				2002	\$0.02
				2001	\$0.02
				2000	\$0.04
				1999	\$0.01
		68-6836-27103	Refund Interest Revenue	2018	(\$0.14)
				Fund Total:	\$772.46
				District Total:	\$772.46



Fund Revenue Distribution For Period From 08-01-2018 To 08-31-2018

District	Fund	Account	Description	Year	Period Revenue
RIVER F	ROAD WA	TER CONTROL SUBDISTRICT 1			
	68-6845	RIVER ROAD WATER CONTROL S	UBDISTRICT 1		
		68-6845-27101	Revenue	2017	\$11.99
				2016	\$25.18
				2015	\$26.16
				2014	\$58.66
				2013	\$52.48
				2012	\$49.70
				2011	\$43.95
				2010	\$42.72
				2009	\$40.15
				2008	\$0.01
				2007	\$0.01
		68-6845-27102	Interest Revenue	2017	\$0.44
				2016	\$0.44
				2015	\$0.53
				2014	\$1.70
				2013	\$0.14
				2012	\$0.11
				2011	\$0.05
				2010	\$0.01
				2009	\$0.01
				2008	\$0.01
				2007	\$0.01
		68-6845-27103	Refund Interest Revenue	2018	(\$0.05)
				Fund Total:	\$354.41

\$354.41

District Total:



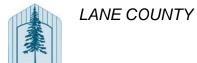
Fund Revenue Distribution For Period

District	Fund	Account	Description	Year	Period Revenue
BLUE R	IVER WA	TER DISTRICT			
	67-6705	BLUE RIVER WATER DISTRICT			
		67-6705-27101	Revenue	2017	\$18.78
				2016	\$39.30
				2015	\$40.93
				2014	\$95.04
				2013	\$85.61
				2012	\$83.32
				2011	\$69.66
				2010	\$70.97
				2009	\$63.67
				2008	\$0.03
				2007	\$0.03
				2006	\$0.01
				2004	\$0.01
				2001	\$0.01
				2000	\$0.01
		67-6705-27102	Interest Revenue	2017	\$0.70
				2016	\$0.71
				2015	\$0.78
				2014	\$2.74
				2013	\$0.22
				2012	\$0.20
				2011	\$0.08
				2010	\$0.01
				2009	\$0.01
				2008	\$0.01
				2007	\$0.02
				2004	\$0.01
				2002	\$0.01
				2001	\$0.01
				2000	\$0.01
		67-6705-27103	Refund Interest Revenue	2018	(\$0.08)
				Fund Total:	\$572.82
				District Total:	\$572.82



LANE COUNTY

District	Fund	Account	Description	Year	Period Revenue
GLENW	OOD WA	TER DISTRICT			
	67-6710	GLENWOOD WATER DISTRICT			
		67-6710-27101	Revenue	2017	\$167.36
				2016	\$363.80
				2015	\$392.15
				2014	\$944.81
				2013	\$902.21
				2012	\$894.67
				2011	\$773.97
				2010	\$769.67
				2009	\$736.26
				2008	\$0.32
				2007	\$0.32
				2006	\$0.12
				2005	\$0.07
				2004	\$0.17
				2003	\$0.06
				2002	\$0.04
				2001	\$0.13
				2000	\$0.14
				1999	\$0.04
				1991	\$0.01
		67-6710-27102	Interest Revenue	2017	\$6.30
				2016	\$6.77
				2015	\$7.71
				2014	\$27.22
				2013	\$2.29
				2012	\$2.00
				2011	\$1.04
				2010	\$0.15
				2009	\$0.17
				2008	\$0.24
				2007	\$0.26
				2006	\$0.11
				2005	\$0.07
				2004	\$0.17
				2003	\$0.06
				2002	\$0.05
				2001	\$0.15
				2000	\$0.18
				1999	\$0.05
		07.0740.07400	Defendation of December	1991	\$0.02
		67-6710-27103	Refund Interest Revenue	2018	(\$0.77)
				Fund Total:	\$6,000.56
				District Total:	\$6,000.56



Fund Revenue Distribution For Period

District	Fund	Account	Description	Year	Period Revenue
HECETA	WATER	PUD			
	67-6715	5 HECETA WATER PUD			
		67-6715-27101	Revenue	2015	\$190.34
				2014	\$443.53
				2013	\$425.37
				2012	\$456.08
				2011	\$393.26
				2010	\$384.61
				2009	\$364.52
				2008	\$0.15
				2007	\$0.14
				2006	\$0.05
				2005	\$0.03
				2004	\$0.08
				2003	\$0.03
				2002	\$0.02
				2001	\$0.05
				2000	\$0.08
				1999	\$0.02
				1991	\$0.01
		67-6715-27102	Interest Revenue	2015	\$3.73
				2014	\$12.81
				2013	\$1.07
				2012	\$0.98
				2011	\$0.52
				2010	\$0.07
				2009	\$0.09
				2008	\$0.12
				2007	\$0.12
				2006	\$0.05
				2005	\$0.03
				2004	\$0.08
				2003	\$0.03
				2002	\$0.03
				2001	\$0.07
				2000	\$0.11
				1999	\$0.02
				1991	\$0.02
		67-6715-27103	Refund Interest Revenue	2018	(\$0.07)
				Fund Total:	\$2,678.25
				District Total:	\$2,678.25



LANE COUNTY

District	Fund	Account	Description	Year	Period Revenue	
JUNCTION CITY WATER CONTROL DISTRICT						
	68-6835	JUNCTION CITY WATER CONTROL D	DISTRICT			
		68-6835-27101	Revenue	2017	\$240.62	
				2016	\$477.17	
				2015	\$492.75	
				2014	\$1,068.86	
				2013	\$955.53	
				2012	\$910.23	
				2011	\$843.84	
				2010	\$844.68	
				2009	\$779.10	
				2008	\$0.32	
				2007	\$0.32	
				2006	\$0.12	
				2005	\$0.06	
				2004	\$0.15	
				2003	\$0.06	
				2002	\$0.07	
				2001	\$0.09	
				2000	\$0.15	
				1999	\$0.03	
				1991	\$0.01	
		68-6835-27102	Interest Revenue	2017	\$9.01	
				2016	\$8.89	
				2015	\$9.69	
				2014	\$30.82	
				2013	\$2.43	
				2012	\$2.08	
				2011	\$1.14	
				2010	\$0.17	
				2009	\$0.19	
				2008	\$0.23	
				2007	\$0.26	
				2006	\$0.10	
				2005	\$0.06	
				2004	\$0.15	
				2003	\$0.07	
				2002	\$0.08	
				2001	\$0.12	
				2000	\$0.20	
				1999	\$0.04	
				1991	\$0.02	
		68-6835-27103	Refund Interest Revenue	2018	(\$0.99)	
				Fund Total:	\$6,678.92	
				District Total:	\$6,678.92	



LANE COUNTY

District	Fund	Account	Description	Year	Period Revenue
MARCO	LA WATE	R DISTRICT			
	67-6725	MARCOLA WATER DISTRICT			
		67-6725-27101	Revenue	2017	\$10.38
				2016	\$21.49
				2015	\$21.93
				2014	\$50.75
				2013	\$46.05
				2012	\$44.25
				2011	\$37.55
				2010	\$36.34
				2009	\$32.84
				2008	\$0.01
				2007	\$0.01
		67-6725-27102	Interest Revenue	2017	\$0.39
				2016	\$0.37
				2015	\$0.42
				2014	\$1.45
				2013	\$0.12
				2012	\$0.09
				2011	\$0.05
				2010	\$0.01
				2009	\$0.01
				2007	\$0.01
		67-6725-27103	Refund Interest Revenue	2018	(\$0.05)
				Fund Total:	\$304.47
				District Total:	\$304.47



LANE COUNTY

District	Fund	Account	Description	Year	Period Revenue
MCKEN	ZIE PALI	SADES WATER SUPPLY C	ORP		
	67-6727	MCKENZIE PALISADES	S WATER SUPPLY CORP		
		67-6727-27101	Revenue	2017	\$5.66
				2016	\$11.94
				2015	\$12.39
				2014	\$20.02
				2013	\$17.41
				2012	\$13.69
				2011	\$11.44
				2010	\$11.11
				2009	\$10.06
		67-6727-27102	Interest Revenue	2017	\$0.21
				2016	\$0.23
				2015	\$0.22
				2014	\$0.55
				2013	\$0.03
				2012	\$0.02
				2000	\$0.01
		67-6727-27103	Refund Interest Revenue	2018	(\$0.02)
				Fund Total:	\$114.97
				District Total:	\$114.97



LANE COUNTY

District	Fund	Account	Description	Year	Period Revenue
RAINBO	W WATE	R & FIRE DISTRICT			
	67-6735	RAINBOW WATER & FIRE DISTRICT			
		67-6735-27101	Revenue	2017	\$1,318.54
				2016	\$2,807.67
				2015	\$2,962.35
				2014	\$6,547.31
				2013	\$6,155.10
				2012	\$6,008.39
				2011	\$5,108.32
				2010	\$4,733.10
				2009	\$4,344.82
				2008	\$1.84
				2007	\$1.83
				2006	\$0.58
				2005	\$0.33
				2004	\$0.76
				2003	\$0.31
				2002	\$0.32
				2001	\$0.41
				2000	\$0.67
				1999	\$0.13
				1991	\$0.03
		67-6735-27102	Interest Revenue	2017	\$49.38
				2016	\$52.20
				2015	\$58.17
				2014	\$188.72
				2013	\$15.67
				2012	\$13.54
				2011	\$6.83
				2010	\$0.98
				2009	\$1.01
				2008	\$1.30
				2007	\$1.43
				2006	\$0.49
				2005	\$0.31
				2004	\$0.75
				2003	\$0.33
				2002	\$0.36
				2001	\$0.50
				2000	\$0.87
				1999	\$0.19
				1991	\$0.05
		67-6735-27103	Refund Interest Revenue	2018	(\$5.83)
		67-6735-27203	In Lieu Of	2018	\$144.06
				Fund Total:	\$40,524.12
				District Total:	\$40,524.12



LANE COUNTY

District	Fund	Account	Description	Year	Period Revenue
RIVER R	ROAD WA	TER DISTRICT			_
	67-6740	RIVER ROAD WATER DISTRICT			
		67-6740-27101	Revenue	2017	\$884.22
				2016	\$1,866.05
				2015	\$1,943.63
				2014	\$4,540.87
				2013	\$4,227.18
				2012	\$4,068.95
				2011	\$3,419.68
				2010	\$3,322.02
				2009	\$3,017.35
				2008	\$1.28
				2007	\$1.26
				2006	\$0.47
				2005	\$0.26
				2004	\$0.61
				2003	\$0.24
				2002	\$0.26
				2001	\$0.34
				2000	\$0.55
				1999	\$0.11
				1991	\$0.04
		67-6740-27102	Interest Revenue	2017	\$33.11
				2016	\$34.70
				2015	\$38.18
				2014	\$130.90
				2013	\$10.76
				2012	\$9.21
				2011	\$4.57
				2010	\$0.69
				2009	\$0.70
				2008	\$0.91
				2007	\$0.98
				2006	\$0.40
				2005	\$0.25
				2004	\$0.62
				2003	\$0.26
				2002	\$0.30
				2001	\$0.42
				2000	\$0.71
				1999	\$0.15
				1991	\$0.08
		67-6740-27103	Refund Interest Revenue	2018	(\$3.89)
		67-6740-27203	In Lieu Of	2018	\$225.12
				Fund Total:	\$27,784.50
				District Total:	\$27,784.50



LANE COUNTY

District	Fund	Account	Description	Year	Period Revenue		
SHANG	SHANGRI LA WATER DISTRICT						
	67-6900	SHANGRI LA WATER DISTRICT					
		67-6900-27101	Revenue	2017	\$47.77		
				2016	\$100.85		
				2015	\$105.12		
				2014	\$245.68		
				2013	\$225.61		
				2012	\$218.04		
				2011	\$186.68		
				2010	\$183.72		
		67-6900-27102	Interest Revenue	2017	\$1.80		
				2016	\$1.89		
				2015	\$2.03		
				2014	\$7.06		
				2013	\$0.58		
				2012	\$0.49		
				2011	\$0.24		
				2010	\$0.04		
		67-6900-27103	Refund Interest Revenue	2018	(\$0.20)		
				Fund Total:	\$1,327.40		
				District Total:	\$1,327.40		



Fund Revenue Distribution For Period From 08-01-2018 To 08-31-2018

District	Fund	Account	Description	Year	Period Revenue
				Report Total:	\$12,463,919.59

(End of Report)